

### Benthic foraminiferal faunas associated with cold-water coral environments in the North Atlantic realm

Robin Fentimen, Gerhard Schmiedl, Andres Rüggeberg, Anneleen Foubert

### ▶ To cite this version:

Robin Fentimen, Gerhard Schmiedl, Andres Rüggeberg, Anneleen Foubert. Benthic foraminiferal faunas associated with cold-water coral environments in the North Atlantic realm. Depositional Record, 2021, 7 (2), pp.223 - 255. 10.1002/dep2.149. hal-04278035

### HAL Id: hal-04278035 https://univ-angers.hal.science/hal-04278035

Submitted on 9 Nov 2023

**HAL** is a multi-disciplinary open access archive for the deposit and dissemination of scientific research documents, whether they are published or not. The documents may come from teaching and research institutions in France or abroad, or from public or private research centers. L'archive ouverte pluridisciplinaire **HAL**, est destinée au dépôt et à la diffusion de documents scientifiques de niveau recherche, publiés ou non, émanant des établissements d'enseignement et de recherche français ou étrangers, des laboratoires publics ou privés.



Distributed under a Creative Commons Attribution 4.0 International License

### REVIEW



al of the International Association of Sedimentologists

### Benthic foraminiferal faunas associated with cold-water coral environments in the North Atlantic realm

### Robin Fentimen<sup>1</sup> Gerhard Schmiedl<sup>2</sup> Andres Rüggeberg<sup>1</sup> Anneleen Foubert<sup>1</sup>

<sup>1</sup>Department of Geosciences, University of Fribourg, Fribourg, Switzerland

<sup>2</sup>Department of Earth Sciences, University of Hamburg, Hamburg, Germany

#### Correspondence

Robin Fentimen, Department of Geosciences, University of Fribourg, Fribourg, Switzerland. Email: robin.fentimen@unifr.ch

#### **Funding information**

Schweizerischer Nationalfonds zur Förderung der Wissenschaftlichen Forschung, Grant/Award Number: FN200020\_153125, FN200021\_149247 and FN200021\_175587

Abstract

Surface benthic foraminiferal assemblages associated with cold-water coral mounds and reefs from the Irish margin and Norwegian shelf (North-east Atlantic) are for the first time compared quantitatively. Results indicate that the considered sites share a common assemblage, dominated by elevated epibenthic and distinct infaunal species. This surface assemblage is typical of environments that are subject to strong bottom-water turbulence with enhanced food availability. It provides a benchmark for comparison with fossil benthic foraminiferal assemblages from past cold-water coral environments. Similar to macrofaunal and megafaunal communities, surface benthic foraminiferal diversity is higher on reefs and mounds than in surrounding off-mound/off-reef sediments. Benthic foraminiferal diversity is highest within the living coral macrohabitat, possibly as a result of enhanced availability and variety of food sources, and ecological niche separation. Indeed, living coral generally thrives on the summits or flanks of reefs and mounds where food availability is most important. The second part discusses the use of fossil benthic foraminiferal assemblages as palaeoceanographic proxies from past cold-water coral environments. The overview of previous observations demonstrates that benthic foraminifera are valuable tools to reconstruct past bottom-water oxygenation, bottom-water currents and surface productivity, all of which are key environmental variables controlling cold-water coral growth. Moreover, the advantages of a detailed investigation of benthic foraminiferal assemblages within cold-water coral environments are compared to other palaeoceanographic proxies. This study highlights that benthic foraminiferal assemblages are an often overlooked proxy within cold-water coral environments, despite yielding valuable information.

#### **KEYWORDS**

benthic foraminiferal assemblages, cold-water coral mound, cold-water coral reef, Mediterranean Sea, North Atlantic

This is an open access article under the terms of the Creative Commons Attribution License, which permits use, distribution and reproduction in any medium, provided the original work is properly cited

© 2021 The Authors. The Depositional Record published by John Wiley & Sons Ltd on behalf of International Association of Sedimentologists

### **1** | INTRODUCTION

### **1.1** | Cold-water coral environments

Cold-water coral (CWC) environments (i.e. mounds and reefs) have received growing attention over the last 30 years (Freiwald et al., 1997; Hovland et al., 1994). They have now been reported as relatively common across the world's seas and oceans, although essentially documented in the Atlantic Ocean and Mediterranean Sea (Carranza et al., 2012; Fink et al., 2013; Matos et al., 2015; Mienis et al., 2014; Raddatz et al., 2020; Ramos, et al., 2017; Reolid et al., 2017; Steinmann et al., 2020; Tamborrino et al., 2019; Tracey et al., 2011; Wheeler et al., 2007; Wienberg et al., 2018), and as regionally important contributors to the calcium carbonate budget (Dorschel et al., 2005a; Lindberg & Mienert, 2005; Titschack et al., 2009, 2016). The main frameworkforming scleractinian corals in the North Atlantic realm (i.e. North Atlantic and Mediterranean Sea) are the species Desmophyllum pertusum (previously known as Lophelia pertusa, see Addamo et al., 2016), Madrepora oculata (Remia & Taviani, 2005), Enallopsammia profunda (Hebbeln et al., 2014), Solenosmilia variabilis (Mangini et al., 2010; Raddatz et al., 2020) and Oculina varicosa (Reed, 2002). Desmophyllum pertusum, M. oculata and S. variabilis have a cosmopolitan distribution across the North Atlantic realm, although the latter species is scarcer (Roberts et al., 2009). Oculina varicosa and E. profunda are in contrast restricted to the Western Atlantic (Roberts et al., 2009). Under favourable biological and geological conditions, these species can build widespread CWC reefs (Freiwald et al., 2004; Roberts et al., 2006). The positive topography they form alters local hydrodynamic and sedimentary regimes, whilst providing a refuge for a highly diverse fauna (Buhl-Mortensen et al., 2010; Roberts et al., 2009). Freiwald (2017) reported 5,265 species associated with CWC habitats as of August 2017, of which 420 are new to science. Species endemism appears to be high, to such an extent that CWC habitats are suggested to be major speciation centres (Roberts et al., 2006). They are, as such, considered biodiversity hotspots in the bathyal zone (Corbera et al., 2019; Freiwald et al., 2004; Henry & Roberts, 2007; Linley et al., 2015; Roberts et al., 2006, 2009).

The main parameter controlling the development of CWCs is food availability. Furthermore, substrate availability, temperature, pH, salinity and oxygen availability also play a role (Davies & Guinotte, 2011; Davies et al., 2008; Dorey et al., 2020; Duineveld et al., 2012; Flögel et al., 2014; Freiwald et al., 2002; Maier et al., 2019; Mienis et al., 2012; Naumann et al., 2014; Taviani et al., 2005; Van Engeland et al., 2019). Food availability is in itself governed by a number of environmental variables, such as surface productivity, export production, upwelling and bottom-water currents (De Clippele et al., 2018; Hebbeln et al., 2016; Van Oevelen et al.,

2009; White et al., 2005). The activity of specific bottomwater currents, more precisely internal waves, has in recent years been suggested as a key parameter enhancing lateral food availability at CWC sites (Frederiksen et al., 1992; Lim et al., 2018; Mohn et al., 2014). In addition to providing the necessary food for corals to prosper, enhanced bottom-water currents deliver sediments which are partly retained by the coral framework (Davies et al., 2009; Duineveld et al., 2004; Huvenne et al., 2009a; Mienis et al., 2009; Thiem et al., 2006; White et al., 2005, 2007; Wienberg & Titschack, 2015). The sustained growth of scleractinian CWCs and a simultaneous supply of sediments through bottom-water current transport may over geological time periods lead to the formation of a CWC mound (Roberts et al., 2006; Wienberg & Titschack, 2015). Cold-water coral mounds are formed through the successive deposition of different reef generations, separated by phases of non-reef sedimentation (De Mol et al., 2011; Freiwald et al., 2004; Roberts et al., 2006; Rüggeberg et al., 2007; Wienberg & Titschack, 2015). This long-term build-up process may form mounds reaching heights of over 300 m (De Mol et al., 2002; Mienis et al., 2007). Mounds may or may not be colonised by living CWCs at their summits and on their flanks (Roberts et al., 2009). Thus, a distinction can be made between active and inactive/dormant CWC mounds, respectively, colonised or not by living CWCs (Roberts et al., 2009).

Cold-water coral mounds are considered valuable palaeoarchives (Hebbeln et al., 2016). Indeed, the aragonitic skeleton of CWCs can be accurately dated by the Uranium-series dating method, hence providing a precise time frame of past oceanographic events back to approximately 500 kyr (Cheng et al., 2000; Frank et al., 2011; Robinson et al., 2014). Yet, since CWCs show a discontinuous growth which follows climate cycles, CWC mounds often present a cyclic aggradation interrupted by numerous hiatuses (Dorschel et al., 2005b; Frank et al., 2009; Matos et al., 2017; Stalder et al., 2018; Thierens et al., 2013). To overcome this discontinuous nature of CWC mound records, a twofold approach investigating both cores recovered from the coral mound and from the off-mound contouritic sediments surrounding the coral mounds has been used to reconstruct past environmental conditions (Bahr et al., 2020; Dorschel et al., 2005b; Eisele et al., 2011; Huvenne et al., 2009b; Matos et al., 2017; Rüggeberg et al., 2007; Wang et al., 2019). Theoretically, this strategy allows the discontinuous record provided by CWC mounds to be completed by a more continuous off-mound contourite record. However, as demonstrated by IODP Expedition 307, the surrounding off-mound area is also subject to nondeposition and/or erosive events causing a lack of sedimentary record (Huvenne et al., 2009b; Titschak et al., 2009). As such, CWC mounds and their surrounding sediments do not offer a continuous sedimentary record. Nonetheless, besides these caveats, CWC mounds record intermediate water mass

activity at an extremely high temporal resolution (Fentimen et al., 2020a; Fink et al., 2012; Hebbeln et al., 2016; López Correa et al., 2012; Stalder et al., 2014). Thus, rather than providing a continuous sedimentary record but at a low temporal resolution, CWC mounds yield a highly detailed view of restricted time windows. This complex nature of CWC mound archives requires new and refined pre-existing palaeoceanographic proxies to be developed, such as deep-sea benthic foraminiferal assemblages, in order to fully explore the record they provide.

# **1.2** | Macrohabitat and microhabitat distributions within CWC environments

Cold water corals are sea floor architects, in the same way as their shallow-water tropical counterparts. They form an intricate ecosystem with different macrohabitats (Freiwald et al., 2002; Roberts et al., 2009). These reef macrohabitats are characterised by their specific faunal and sedimentary attributes (Freiwald, 2002; Roberts et al., 2009). The broad macrohabitat distribution is dictated by the presence or absence of a coral framework and its health (Beuck & Freiwald, 2005; Försterra et al., 2005; Jensen & Frederiksen, 1992). Based on these observations, a reef can be separated between the living coral, dead coral and coral rubble macrohabitats (Roberts et al., 2009). Living coral is generally found on the summit and upper slopes of the reef, where food availability is the highest as a result of the action of bottom-water currents. Dead coral framework is situated beneath living coral and on the lower slopes, whilst coral rubble accumulates at the base of the reef through bioerosion (Davies et al., 2017; Dorschel et al., 2007; Foubert et al., 2011; Heindel et al., 2010; Lim et al., 2017; Roberts et al., 2009; Vertino et al., 2010; Wienberg et al., 2008). Dead coral framework yields the highest associated macrofaunal species diversity. Indeed, in contrast with the living coral macrohabitat, the sediment trapped within the dead coral framework provides niches for infauna (e.g. polychaete worms) (Jensen & Frederiksen, 1992; Margreth et al., 2009; Purser et al., 2013; Roberts et al., 2009). Macrohabitat classifications vary according to reef structure and location. Different studies have thus resulted in contrasting macrohabitat classifications, some studies identifying macrohabitats specific to a given area (Dorschel et al., 2007; Foubert et al., 2005; Freiwald, 2002; Lim et al., 2017; Mortensen et al., 1995; Savini et al., 2014; Vertino et al., 2015). For example, at the base of CWC mounds along the Irish margin, belts of dropstones shape a particular macrohabitat colonised by hydrozoans, agglutinated polychaetes, bryozoans and benthic foraminifera (Lim et al., 2017; Margreth et al., 2009; Vertino et al., 2015). In contrast, the flanks of these CWC mounds close to the summits may be characterised by the presence of sand waves (Margreth 20554877, 2021, 2, Downloaded from https://onlinelibrary.wiley.com/doi/10.1002/dep2.149 by Cochrane France, Wiley Online Library on [09/11/2023]. See the Terms and Conditions (https://onlinelibrary.wiley.com/doi/10.1002/dep2.149 by Cochrane France, Wiley Online Library on [09/11/2023]. See the Terms and Conditions (https://onlinelibrary.wiley.com/doi/10.1002/dep2.149 by Cochrane France, Wiley Online Library on [09/11/2023]. See the Terms and Conditions (https://onlinelibrary.wiley.com/doi/10.1002/dep2.149 by Cochrane France, Wiley Online Library on [09/11/2023]. See the Terms and Conditions (https://onlinelibrary.wiley.com/doi/10.1002/dep2.149 by Cochrane France, Wiley Online Library on [09/11/2023]. See the Terms and Conditions (https://onlinelibrary.wiley.com/doi/10.1002/dep2.149 by Cochrane France, Wiley Online Library on [09/11/2023]. See the Terms and Conditions (https://onlinelibrary.wiley.com/doi/10.1002/dep2.149 by Cochrane France, Wiley Online Library on [09/11/2023]. See the Terms and Conditions (https://onlinelibrary.wiley.com/doi/10.1002/dep2.149 by Cochrane France, Wiley Online Library on [09/11/2023]. See the Terms and Conditions (https://onlinelibrary.wiley.com/doi/10.1002/dep2.149 by Cochrane France, Wiley Online Library on [09/11/2023]. See the Terms and Conditions (https://onlinelibrary.wiley.com/doi/10.1002/dep2.149 by Cochrane France, Wiley Online Library on [09/11/2023]. See the Terms and Conditions (https://onlinelibrary.wiley.com/doi/10.1002/dep2.149 by Cochrane France, Wiley Online Library on [09/11/2023]. See the Terms and Conditions (https://onlinelibrary.wiley.com/doi/10.1002/dep2.149 by Cochrane France, Wiley Online Library on [09/11/2023]. See the Terms and Conditions (https://onlinelibrary.wiley.com/doi/10.1002/dep2.149 by Cochrane France, Wiley Online Library on [09/11/2023]. See the Terms and Conditions (https://onlinelibrary.wiley.com/doi/10.1002/dep2.149 by Cochrane France, Wiley Online Library on [09/11/2023]. See the Terms and Conditions (https://onlinelibrary.wiley.com/doi/1

et al., 2009). Cold-water coral environments also provide a great number of microhabitats. For example, Mortensen et al. (1995) distinguished four microhabitats within *D. pertusum* colonies on the Norwegian shelf: the smooth surface of living *D. pertusum*, the detritus laden surface of dead *D. pertusum*, the cavities inside dead *D. pertusum* resulting from sponge borings, and the free space between coral branches.

# **1.3** | Ecology of deep-sea benthic foraminifera

Among the variety of organisms associated with CWC macrohabitats and microhabitats, benthic foraminifera are a main faunal component, as in all deep-sea marine communities (Gooday, 2014). They play a key role in deep-sea ecology by, for example, processing fresh organic material deposited on the sea floor and providing an essential link between the lower and higher levels of deep-sea food-webs (Gooday, 1993, 2014; Lipps & Valentine, 1970). Benthic foraminifera show a wide variety of feeding strategies (e.g. suspension and deposit feeding, parasitism and symbiosis) and diets (e.g. carnivory, herbivory, detritus feeding and use of dissolved organic matter; Gooday, 2014). Deep-sea species generally feed on organic detritus and bacteria (Gooday et al., 2008). Some species, noticeably in the deep-sea, exhibit an opportunistic behaviour. Indeed, they are capable of suddenly responding to episodic food pulses, such as spring bloom events (Gooday, 1993; Gooday & Hughes, 2002). This opportunistic living strategy leads to the rapid accumulation of an important number of individuals during a short time interval (Gooday, 2014). The composition and density of benthic foraminiferal faunas in the deep-sea is primarily governed by the flux of organic matter reaching the sea floor (Fontanier et al., 2008; Jorissen et al., 2007; Lutze & Coulbourn, 1984) and by the geochemical gradients (oxygen and possibly nitrate) in the sediment pore water (Gooday, 2014; Jorissen et al., 1995). In contrast to shallow-water settings, temperature and salinity only play a minor role on the distribution of benthic foraminifera in the deep-sea (Gooday, 2014; Jorissen et al., 2007). Benthic foraminifera are not restricted to the sediment surface but also occupy distinct depth levels in the sediment (Corliss, 1985; Gooday, 2003). These foraminiferal microhabitats, which become increasingly oxygen depleted as depth increases, extend down to approximately 10 cm depth in the sediment (Fontanier et al., 2008; Jorissen et al., 2007). The balance between food and oxygen availability governs the occupancy of these microhabitats by foraminifera (Jorissen et al., 1995). In oligotrophic regions, which are scarce in food, foraminifera live near the sediment surface where food is concentrated (Jorissen et al., 1995). In comparison, in eutrophic environments, pore water oxygenation rapidly decreases with increasing depth due to the oxidation of organic matter, thus limiting foraminiferal colonisation at depth (Jorissen et al., 1995). The deepest penetration of foraminifera in the sediment is observed in mesotrophic environments where food and oxygen availability are well balanced (Jorissen et al., 1995). Foraminiferal species can thus be separated between epifaunal species which live above (attached to a substrate) or on the sediment, and infaunal species which live within the sediment. Depending on their living depth in the sediment, a further distinction can be made between shallow (0-1 cm), intermediate (1-4 cm) and deep infaunal (below 4 cm depth) dwelling foraminifera (Gooday, 2014). These microhabitats are not fixed. Indeed, infaunal species are known to migrate laterally and horizontally within the sediment as a function of oxygen and food availability and are influenced by macrofaunal burrowing activities (Gooday, 2014; Heinz & Geslin, 2012). Deep infaunal foraminifera species are more tolerant of oxygen depletion and less dependent on labile organic matter, whereas epifaunal and shallow infaunal species generally necessitate higher oxygen concentrations and fresh organic matter input (Gooday, 2014; Nomaki et al., 2005). Furthermore, the sediment grain size and porosity have been recognised as influencing the distribution of deep-sea foraminifera (Gooday, 2003 and references therein), whilst the intensity of bottom-water currents can also exert control on the composition of benthic foraminiferal assemblages. For example, foraminifera living on elevated substrates are frequently encountered in environments dominated by strong bottom-water currents, such as near seamounts or in contouritic or CWC environments (Margreth et al., 2009; Schönfeld, 1997; Schönfeld et al., 2011). In these areas, the epibenthic suspension-feeding foraminifera profit from food particles transported by the bottom-water currents. The deep-sea substrates colonised by these epibenthic species range from pebbles, corals, hydroids, manganese nodules, to anthropogenic remains such as derelict fishing equipment or macroplastics (Linke & Lutze, 1993; Lutze & Thiel, 1989; Schönfeld, 2002a; Waskowska & Kaminski, 2019; Weston, 1985).

### 1.4 | Objectives

In addition to reflecting environmental conditions at the sea floor, benthic foraminifera are extremely abundant, highly diverse and well-preserved in the fossil record (Gooday, 1993; Jorissen et al., 2007; Murray, 2006). Benthic foraminiferal assemblages have hence been widely used to reconstruct past environmental conditions (Gooday, 1993; Jorissen et al., 2007 and references therein). Previous studies suggest that benthic foraminiferal assemblages are a useful and promising tool to identify the environmental conditions governing present and past CWC reef and mound development (Fentimen et al., 2018; 2020a; Fink et al., 2012; Margreth et al., 2009, 2011; Rüggeberg et al., 2007; Schönfeld et al., 2011; Stalder et al., 2014, 2015, 2018). However, no integration of these results in one comparative study has yet been done. Thus, the aims of this work are (a) to quantitatively compare within one comprehensive study benthic foraminiferal assemblages from modern CWC reefs and mounds to assess their differences and

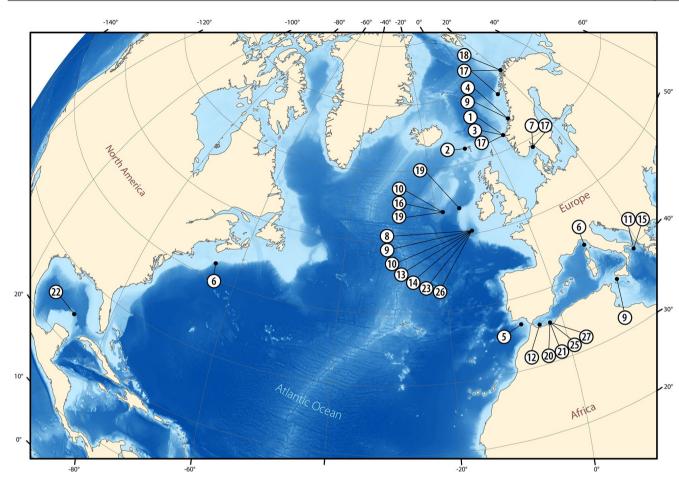
similarities, and (b) to better constrain the potential and use of fossil benthic foraminiferal assemblages in CWC mounds as proxies for past surface productivity, bottom-water oxygenation and current velocity.

### 2 | STUDY AREA AND OCEANOGRAPHIC SETTING

The study of benthic foraminifera associated with CWC environments is still at an early stage and literature on the subject is relatively scarce, thus the material available for this study is limited (Figure 1, Table 1). This is especially true for studies providing quantitative analyses of benthic foraminiferal assemblages and not solely qualitative or individual foraminifera species data sets (Tables 1 and 2). The available data sets are also restricted in their geographic range as they concentrate on the North Atlantic and the Mediterranean Sea (Figure 1, Table 2). Benthic foraminiferal assemblages associated with CWC environments have been investigated from both core (i.e. fossil assemblages) and surface (i.e. living, dead or total (living+dead) assemblages) material (Tables 2 and 3). The oceanographic setting and characteristics of CWC environments considered in this study are described below.

### 2.1 | Norwegian CWC reefs

Norwegian waters are known to host the highest density of thriving CWC reefs (Freiwald et al., 2002). These occur from 37 m depth in Beitstadfjord (Sneli, 2014) to 400 m depth at Røst Reef (Fosså et al., 2005). Desmophyllum pertusum is the dominant scleractinian coral species in these environments (Roberts et al., 2009). All reefs in Norwegian fjords and along the shelf were formed after the retreat of ice-sheets at the end of the last glacial period (Hovland & Judd, 1998; López Corea et al., 2012; Stalder et al., 2014). Surface living and total benthic foraminiferal assemblages have only been documented by Spezzaferri et al. (2013). These authors concentrated on northern Norway CWC-reef sites (Korallen, Lopphavet, Stjernsund and Sveinsgrunnen reefs), mid-Norwegian slope CWC-reef sites (Sula, Røst and Trænadjupet reefs), reefs located in Oslo Fjord and adjacent off-mound areas (Table 2). Stalder et al. (2014) further studied fossil benthic foraminiferal assemblages from core material recovered from Lopphavet reef (Figure 1; Table 3). Although regional disparities exist, coral reefs in these regions generally develop on pre-existing topographic heights, such as moraine ridges or iceberg plough levees (Fosså et al., 2000; Freiwald et al., 1999, 2002; Mortensen et al., 2001). Living corals colonise the top of these structures, while dead corals are generally found on the flanks (Freiwald et al., 2002; Mortensen



**FIGURE 1** Geographical location of foraminiferal studies related to cold-water coral environments. Numbers correspond to studies listed in Table 1

et al., 1995). Norwegian coral reefs may reach tens, hundreds or even thousands of metres across for a thickness of approximately 10 m (Freiwald et al., 2002). A striking example is that of Sula reef, which measures 13 km across for an average framework thickness of 15 m (Fosså et al., 2000; Freiwald et al., 1999). Coral reefs in Norwegian waters are under the influence of the North Atlantic Current which circulates northward (Freiwald et al., 2002). Rüggeberg et al. (2011) demonstrated that at Stjernsund, coral reefs developed at the boundary between Norwegian Coastal Water and Atlantic Water, thus highlighting the impact of water mass boundary processes on Norwegian coral reef development.

# **2.2** | Cold-water coral mounds from the Irish margin

The Irish margin, in the same way as the Norwegian shelf, is widely documented to host a great number of CWC localities (Roberts et al., 2009 and references therein). Numerous active, dormant and buried CWC mounds between approximately 450 and 1,150 m depth have been identified around the Porcupine, Rockall and Hatton Banks and in the Porcupine Seabight (Beyer et al., 2003; Foubert et al., 2005; Huvenne et al., 2002, 2009a; Kenyon et al., 2003; van Weering et al., 2003; Wheeler et al., 2011). *Desmophyllum pertusum*, and to a lesser extent *M. oculata*, are the main framework-forming coral species found at the surface and within these mounds. The region is home to the largest documented CWC mounds, such as in the Rockall Trough, where mounds are over 300 m high (De Mol et al., 2002; Mienis et al., 2007). In contrast, smaller coral mounds not exceeding 10 m in height, such as the Darwin Mounds (northern Rockall Trough) and the Moira Mounds (eastern Porcupine Seabight), are also found in the area (Huvenne et al., 2009a; Wheeler et al., 2011).

For the Porcupine Seabight, surface benthic foraminiferal studies have focused on Galway Mound (Margreth et al., 2009; Schönfeld et al., 2011) and the downslope Moira Mounds (Fentimen et al., 2018 2020b;) within the Belgica Mound Province (see Dorschel et al., 2007; Eisele et al., 2008; Lim et al., 2018; Wheeler et al., 2011), Propeller Mound (Margreth et al., 2009; Schönfeld et al., 2011) within the Hovland Mound Province (see De Mol et al., 2002), unnamed buried mounds (Margreth et al., 2009) from the Magellan Mound Province (see De Mol et al., 2002; Huvenne et al., 2007), and adjacent off-mound areas (Figure 1; Table 2). In addition, Rüggeberg

**TABLE 1**Published studies focusing on benthic foraminifera associated with cold-water coral environments (modified from Rüggeberg et al.,2015)

Study	Area	Studied material
1. Burdon-Jones & Tambs-Lyche (1960)	Norway	Modern assemblages
2. Jensen & Frederiksen (1992)	Faroe	Foraminifera attached to D. pertusum
3. Cedhagen (1994)	Norway	Hyrrokkin sarcophaga
4. Freiwald & Schönfeld (1996)	Norway	Hyrrokkin sarcophaga on live D. pertusum
5. Schönfeld et al. (2002a)	Gulf of Cádiz	Foraminifera attached to coral fragments
6. Remia & Taviani (2005)	Tuscan Archipelago	Single foraminiferal species, 11 ka
7. Wisshak & Rüggeberg (2006)	Skagerrak	Colonisation experiments at D. pertusum reefs
8. Rüggeberg et al., (2007)	Porcupine	Fossil assemblages, 0-300 ka
9. Beuck et al. (2008)	Norway, Med., Porc.	Hyrrokkin sarcophagi
10. Margreth et al. (2009)	Rockall, Porcupine	Modern assemblages
11. Rosso et al. (2010)	Ionian Sea	Modern assemblages
12. Margreth et al. (2011)	Alboran Sea	Fossil assemblages, 3-15 ka
13. Raddatz et al. (2011)	Porcupine	Single foraminiferal species, ~2.5 Ma
14. Schönfeld et al. (2011)	Porcupine	Modern assemblages
15. Fink et al. (2012)	Ionian Sea	Fossil assemblages, 2-13 ka
16. Morigi et al. (2012)	Rockall Bank	Modern assemblages
17. Spezzaferri et al. (2013)	Norway	Modern assemblages
18. Stalder et al. (2014)	Norway	Fossil assemblages, 2–15 ka
19. Smeulders et al. (2014)	Rockall, Porcupine	Sub-modern assemblages
20. Stalder et al. (2015)	Alboran Sea	Fossil assemblages, 0-13 ka
21. Stalder (2015)	Alboran Sea	Modern assemblages
22. Matos et al. (2017)	Gulf of Mexico	Fossil assemblages, 0–140 ka
23. Fentimen et al. (2018)	Porcupine	Modern assemblages
24. Reolid et al. (2018)	Maldives	Fossil assemblages, 0-22 ka
25. Stalder et al. (2018)	Alboran Sea	Fossil assemblages, 0-33 ka
26. Fentimen et al. (2020b)	Porcupine	Modern assemblages
27. Fentimen et al., (2020a)	Alboran Sea	Fossil assemblages, 0-15 ka

et al. (2007) investigated fossil benthic foraminiferal assemblages from core material recovered from Propeller Mound (Table 3). This is to date the only downcore fossil benthic foraminiferal assemblage data set documented for the Irish margin coral mounds. Coral mounds situated in the Porcupine Seabight demonstrate a number of differences in terms of their water depth, proportions and coral cover. The summit of Galway Mound is situated at 782 m depth and rises 160 m above the seabed (Dorschel et al., 2007). Propeller Mound has similar dimensions with an elevation above the sea floor of 140 m, whilst its summit lies at 680 m water depth (Dorschel et al., 2007; Rüggeberg et al., 2005). The downslope Moira Mounds, with a maximum elevation of 10 m, are much smaller, and also located deeper between 900 and 1,150 m water depth (Wheeler et al., 2011). The Magellan Mounds are, in contrast, situated at shallower depths between 450 and 700 m, and are buried and inactive (De Mol et al., 2002). Living corals colonise the tops of Galway Mound and the Moira Mounds, whilst they are rather located on the flanks of Propeller Mound (Dorschel et al., 2005b; 2007; Wheeler et al., 2011). Cold-water coral mounds nestled within the Porcupine Seabight are under the influence of the high salinity Mediterranean Outflow Water, circulating northward between 800 and 1,100 m depth, and the Eastern North Atlantic Water flowing above it (Rice et al., 1991; Van Aken & Becker, 1996; White, 2007). The dynamic processes (e.g. internal waves and tides) taking place at the boundary between these two water masses, that deliver food and sediment particles to the coral framework, drive coral mound formation in the area (Juva et al., 2020; Raddatz et al., 2014; White & Dorschel, 2010).

For the Rockall Bank, surface benthic foraminiferal studies concentrated on the Logachev Mounds (Morigi et al., 2012; Smeulders et al., 2014); Franken Mound (Margreth et al., 2009) and adjacent off-mound areas (Table 2). The Logachev Mounds are situated between 550 and 900 m depth and reach heights ranging between tens of metres to more than 300 m

•	•	)					
Study area (authors)	Specific site	Assemblage type	Number of sites	Sampling interval	Sampling device	Investigated fractions (µm)	Investigation for attached foraminifera
Porcupine Seabight (Margreth et al., 2009)	Franken, Connaught, Propeller, Magellan and Galway Mounds	Total	27	Surface (top 1 cm)	Box-corer	63-125 125-250 > 250	I
Porcupine Seabight (Schönfeld et al., 2011)	Galway and Propeller Mounds	Living* and dead	20	Surface (top 1 cm)	Box-corer	>250	Yes
Rockall Bank (Morigi et al., 2012)	Logachev Mounds	Living* and dead	∞	Surface (top 1 cm)	Box-corer	>63	No
Norwegian reefs (Spezzaferri et al., 2013)	Oslo Fjord, Sula, Røst, Trænadjupet, Korallen, Lopphavet, Stjernsundet and Sveinsgrunner reefs	Total	32	Surface (top 2 cm)	Grab Box-corer	63–125 125–250 >250	I
Norwegian reefs (Spezzaferri et al., 2013)	Oslo Fjord, Korallen and Lopphavet reefs	Living* and dead	L	Surface (top 2 cm)	Submarine Operated grab	63–125 125–250 >250	1
Rockall and Porcupine Banks (Smeulders et al., 2014)	Logachev and Pelagia mounds	Total	14	Sub-surface (4–5 cm depth)	Box-corer	150-1,000	No
Alboran Sea (Stalder, 2015)	East Melilla Mounds	Living*	Ŋ	Surface (top 1 cm)	Box-corer	63–125 125–250 >250	Yes
Porcupine Seabight (Fentimen et al., 2018)	Moira Mounds	Living* and dead	20	Surface (top 1 cm)	Box-corer	63-125 125-250 >250	Yes
The location of study sites is in	The location of study sites is indicated in Finne 1 *Rose-Rennal stained '-'. not snewfied by the authors	erified by the authors					

The location of study sites is indicated in Figure 1. \*Rose-Bengal stained, '-': not specified by the authors.

Sampling details of studies focusing on surface benthic foraminiferal assemblages associated with modern cold-water coral mounds and reefs

TABLE 2

TABLE 3 Studies focusing (	on benthic foraminiteral asse	Studies focusing on benthic foraminiteral assemblages investigated from core material recovered from cold-water coral mounds and reefs	aterial recovered 1	from cold-water coral mound	is and reets		
Study area (authors)	Specific site	Water depth of recovered core(s) (m)	Mound height (m)	Dominant coral species	State	Age of core base(s) (ky)	Investigated fractions (µm)
Porcupine Seabight (Rüggeberg et al., 2007)	Propeller Mound	704	160	Desmophyllum pertusum	Active	207.0	>125
Ionian Sea (Fink et al., 2012)	Santa Maria di Leuca Mounds	612 628	Up to 25	Desmophyllum pertusum Madrepora oculata	Active	12.0 13.4	150-500
Norwegian shelf (Stalder et al., 2014)	Lopphavet Reef	225 237	< 10	Desmophyllum pertusum	Active	10.6 15.3	63–125 125–250 >250
Alboran Sea (Stalder et al., 2015)	East Melilla Mounds	251	50-150	Desmophyllum pertusum Madrepora oculata	Dormant	13.0	125-250 >250
Gulf of Mexico (Matos et al., 2017)	Campeche Mounds	573 553 556	20-40	Desmophyllum pertusum Enallopsammia profunda	Active	257.1 7.7 99.1	>150
Alboran Sea (Stalder et al., 2018)	East Melilla Mounds	258 300	50-150	Desmophyllum pertusum Madrepora oculata	Dormant	33.3 11.1	125-250 >50
Alboran Sea (Fentimen et al., 2020a)	East Meiilla Mounds	319	50-150	Desmophyllum pertusum Madrepora oculata	Dormant	14.7	>125

The location of study sites is indicated in Figure 1.

FENTIMEN ET AL.

(Mienis et al., 2007). They form several kilometre-long elongated ridges perpendicular to the slope (Kenyon et al., 2003; Mienis et al., 2007; Van der Land et al., 2013). Franken Mound lies at 600–675 m depth, its summit rising approximately 90 m above the sea floor. As opposed to the more ovate shaped Galway and Propeller mounds in the Porcupine Seabight, Franken Mound has a more irregular form (Wienberg et al., 2008). Regarding the Porcupine Bank, surface benthic foraminiferal studies have been carried out to the south and north of the Bank, respectively, on the Pelagia (Margreth et al., 2009; Smeulders et al., 2014) and Connaught Mounds (Margreth et al., 2009). The Pelagia Mounds occur between 650 and 800 m water depth and their summits are approximately 100 m above the sea floor (Van Weering et al., 2003). Connaught Mound is situated slightly deeper (860 m water depth) and has a greater elevation (180 m; Margreth et al., 2009). The summits of the investigated mounds from the Rockall and Porcupine Banks are colonised by living coral, essentially the species D. pertusum and M. oculata (Dorschel et al., 2009; Mienis et al., 2007; Wienberg et al., 2008), and are bathed by the Eastern North Atlantic Water which lies above the low salinity and low temperature Labrador Sea Water circulating below 1,200 m depth (Harvey, 1982; Holliday et al., 2000; Howe et al., 1994; Van Aken & Becker, 1996). In the same way as in the Porcupine Seabight, dynamic processes such as tidal currents and internal waves favour coral mound development on the Rockall Bank (Mienis et al., 2007).

# **2.3** | Cold-water coral mounds from the North-west Atlantic

Cold-water coral environments dominated by D. pertusum also develop in the North-west Atlantic region, noticeably in the Gulf of Mexico, the Florida Straits and off North Carolina (Brooke & Schroeder, 2007; Cordes et al., 2008; Messing et al, 2008; Mienis et al., 2014; Ross & Nizinski, 2007). Yet, no study has documented benthic foraminiferal assemblages from the surface of North-west Atlantic CWC mounds. Fossil benthic foraminiferal assemblages have, however, been investigated from core material from the Campeche CWC province in the southern Gulf of Mexico (Matos et al., 2017; Figure 1; Table 3). These coral mounds have an elongated shape with lengths varying from tens of metres to over 1 km, heights ranging between 20 and 40 m, and are situated between 480 and 600 m depth (Matos et al., 2017). Their summits, colonised by living coral colonies dominated by D. pertusum and E. profunda, are located at the boundary between the Antarctic Intermediate Water and the overlying Tropical Atlantic Central Water (Matos et al., 2017). The internal waves propagating at the boundary between the two water mass boundaries are suggested to promote coral mound formation in the area during interglacial times (Matos et al., 2017).

### **2.4** | Cold-water coral mounds from the Mediterranean Sea

Living scleractinian CWCs have been documented in a number of different settings across the Mediterranean Sea, such as in canyons (Aymà et al., 2019; Fabri et al., 2014; Orejas et al., 2009; Puig & Gili, 2019; Taviani et al., 2015), on overhangs and cliffs (Freiwald et al., 2009; Taviani et al., 2011), or on seamounts (Chimienti et al., 2019; Lo Iacono et al., 2012; Palomino et al., 2011). Mediterranean coral mounds are found in the Northern Ionian Sea (the Santa Maria di Leuca Coral Province; Carlier et al., 2009; Freiwald et al., 2009), the Tyrrhenian Sea (Remia & Taviani, 2005), and in the Alboran Sea (the Melilla Coral Mound Province and the Cabliers Coral Mound Province; Hebbeln, 2019; Iacono et al., 2014; Lo Corbera et al., 2019) (Figure 1). Fossil benthic foraminiferal assemblages have been investigated for both the Santa Maria di Leuca and East Melilla coral mounds (Fentimen et al., 2020a; Fink et al., 2012; Stalder et al., 2015, 2018), whereas surface living benthic foraminiferal assemblages have only been documented for the East Melilla mounds (Stalder, 2015; Figure 1; Tables 2 and 3). The Santa Maria di Leuca mounds are situated at depths between 500 and 900 m and have an elongated shape with a length between 50 and 300 m and a height of 25 m (Freiwald et al., 2009). In contrast, the East Melilla mounds are located in shallower waters between 200 and 450 m depth, while the West Melilla Mounds, which are 1-48 m high and on average 260 m wide, are found at depths between 300 and 590 m (Iacono et al., 2014; Lo Hebbeln, 2019). To the north of the East Melilla mounds, coral mounds occur along three steep 3–20 km long ridges (Hebbeln, 2019). These rise 50-150 m above the surrounding sea floor, which is situated at depths ranging between 375 and 475 m (Hebbeln, 2019). While the Santa Maria di Leuca mounds host thriving colonies of D. pertusum and M. oculata on their summits and flanks (Chimienti et al., 2019; Freiwald et al., 2009 and references therein), the surface of the East Melilla mounds is only home to scattered occurrences of D. pertusum and M. oculata. The West Melilla mounds, buried under a 1-12 m thick finer-grained sediment drape, are currently inactive and do not host any living coral colonies (Lo Iacono et al., 2014). Analogous to North-east Atlantic coral mounds, Mediterranean mound development is believed to be tightly linked to hydrodynamic processes (e.g. internal waves, tides) governing the boundary between surface and intermediate water masses, although fluvial input at coral mound sites is also suggested to play a key role (Fentimen

FENTIMEN ET AL.

et al., 2020a; Fink et al., 2012; Stalder et al., 2015, 2018; Wang et al., 2019).

### **3** | MATERIAL AND METHODS

# **3.1** | Disparities in foraminiferal surface sampling strategies

A number of different methods have been used over the years to investigate benthic foraminiferal assemblages from surface samples (Murray, 2006 and references therein). Cold-water coral environments are no exception and various strategies have been applied when sampling and preparing material from these habitats (Table 2), thus rendering comparisons between studies challenging. Dead, living (Rose-Bengal stained) and total assemblages (dead +living) have all been used, despite yielding different results. Living assemblages represent only a short period of time and are affected by temporal variations in environmental parameters, such as phytoplankton blooms (Fontanier et al., 2002; Gooday, 1993; Jorissen & Wittling, 1999; Ohga & Kitazato, 1997). As such they provide a snapshot of an ecosystem and may not represent the environment over a longer time period. In contrast to living assemblages, dead foraminiferal assemblages are the product of post-mortem processes and of time averaging. Indeed, benthic foraminifera have been widely recognised as undergoing taphonomic processes that affect preservation of the dead assemblage, such as transport and/ or test destruction (Berger, 1973; Bourdreau & Canfield, 1993; Duros et al., 2012; Hickman & Lipps, 1983; Jorrissen & Wittling, 1999; Murray, 2006). Despite this, the majority of benthic foraminifera (with the exception of soft-shelled tests and delicate agglutinated forms) are well-preserved in the fossil record (Murray, 2006). By reducing the effects of seasonality and patchiness, they provide a temporal average that represents the general state of environmental conditions within an ecosystem (Jorissen et al., 2007). Fossil assemblages from core material yield, in the same way as dead foraminifera from surface samples, a time-averaged record that can be used in palaeoceanographic reconstructions. Total assemblages regroup both living and dead individuals and are hence affected by a combination of aforementioned processes (Murray, 2006). The contribution of living foraminifera to total assemblages varies through time and space. For example during bloom periods, when living foraminiferal standing stocks are the highest, the contribution of living foraminifera to total assemblages will be greater than during other parts of the year. Yet, at the surface of the Moira Mounds (Irish margin), Fentimen et al. (2020b) demonstrated that living foraminifera sampled during the early month of June, that is, at the end of the Spring bloom period, only contribute to approximately 1% of the total benthic foraminiferal

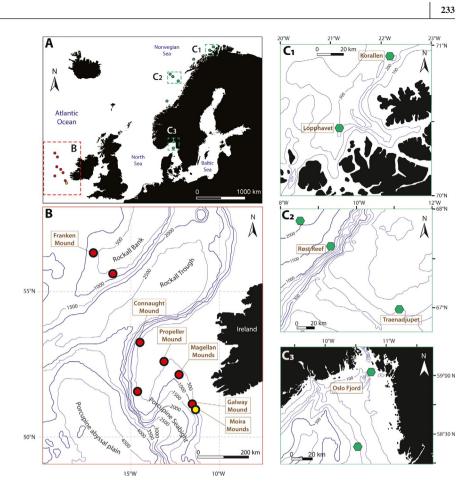
assemblage. Based on these observations, total assemblages at the surface of these Irish CWC mounds may be considered to be essentially composed of dead foraminifera, whilst only receiving a minor contribution of living individuals. Thus, dead and total assemblages may be comparable in a given area.

In addition to differences linked to the type of assemblage (living, dead or total), the choice of the investigated size fraction and, in the case of surface samples, the sampling depth in the sediment, do not follow a uniform sampling protocol (Table 2). For example, Schönfeld et al. (2011) exclusively studied the fraction larger than 250 µm and excluded finer fractions which are considered by other studies (Table 2). Smeulders et al. (2014) focused on total benthic foraminiferal assemblages from 4 to 5 cm depth in the sediment instead of the generally used top first centimetre (Table 2). Furthermore, the investigation of soft-shelled tests (Morigi et al., 2012) or biomineralized tests only (Fentimen et al., 2018; Margreth et al., 2009; Schönfeld et al., 2011; Smeulders et al., 2014; Spezzaferri et al., 2013), or the lack of inspection of bioclasts and pebbles for attached foraminifera (Morigi et al., 2012) can also have an impact on foraminiferal relative abundances. This diversity of sampling protocols handicaps comparisons between studies (Table 2).

# **3.2** | Data set selection criteria and multivariate analysis

Considering the disparity of sampling strategies used, a selection followed by a normalisation of data sets is necessary to compare quantitatively surface benthic foraminiferal assemblages. The selection criteria were chosen in order to include the most data sets possible in the multivariate analysis, whilst preventing any sampling-related bias in the results. Data sets considering total or both dead and living foraminiferal assemblages, including the smaller size fraction (63–125 µm) and sampled from the top 1 cm of sediment were selected. These criteria hence excluded data sets from Schönfeld et al. (2011), Smeulders et al. (2014) and Stalder (2015) (see Table 2). The data set collected by Morigi et al. (2012) was also excluded due to the scarcity of studied samples and the absence of investigation for living attached foraminifera (Table 2). Data sets from the large Irish mounds (Margreth et al., 2009), Norwegian reefs (Spezzaferri et al., 2013) and Irish Moira Mounds (Fentimen et al., 2018) met the selection criteria and were hence included in the multivariate analysis (Figure 2; Table 2). To minimise biases resulting from diverging foraminiferal taxonomy between these three data sets, determinations were directly compared (all material is stored and available at the Department of Geosciences, University of Fribourg). The data sets were standardised to the size fraction  $>63 \mu m$  and to total assemblages (Annex

**FIGURE 2** Study area (A) and overview maps showing the position of surface samples used to compare quantitatively benthic foraminiferal assemblages from modern cold-water coral environments off Ireland (B) and Norway (C<sub>1</sub>: Korallen and Lopphavet reefs, C<sub>2</sub>: Røst and Traenadjupet reefs, C<sub>3</sub>: Oslo Fjord reefs). Red circles: large Irish mounds (Margreth et al., 2009); yellow circle: Moira Mounds (Fentimen et al., 2018); green hexagons: Norwegian reefs (Spezzaferri et al., 2013)

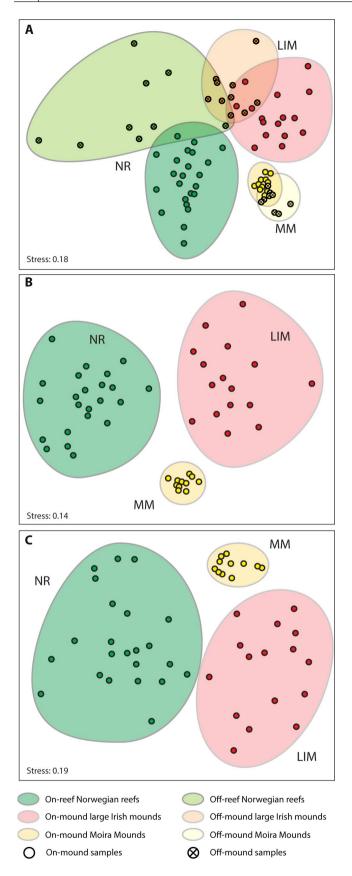


S1). The Shannon diversity index was calculated for all samples using the PRIMER6 software (Clarke & Gorley, 2006). Multivariate analyses were performed using the same software. The data were root transformed to partially downscale the contribution of abundant species/genera and increase the contribution of rarer and potentially key indicator species/genera (Field et al., 1982). The Bray-Curtis similarity matrix (Clarke & Gorley, 2006) was then calculated and used to obtain non-metric MultiDimensional Scaling (nMDS) plots. Three different nMDS plots were computed and are illustrated in Figure 3 (stress values are indicated in Figure 3). First, benthic foraminiferal assemblages from both the on-mound/on-reef and off-mound/off-reef habitats from the Norwegian reefs, large Irish mounds and Irish Moira Mounds were quantitatively compared (Figure 3A). A second step consisted of exclusively selecting samples corresponding to the on-reef/on-mound habitat from the three different settings after referring to the characterisations given by the original authors (Fentimen et al., 2018; Margreth et al., 2009; Spezzaferri et al., 2013). Benthic foraminiferal assemblages from the on-reef/on-mound habitat were then compared quantitatively at species level (Figure 3B, Annex S1). Additionally, benthic foraminiferal assemblages were standardised to genus level to form broader ecological groups (Annex S2) and also compared quantitatively (Figure 3C). Similarity Percentage (SIMPER) analyses were performed to evaluate the contribution of each species/genus to total average similarity within groups and to total average dissimilarity between groups (Annexes S3 and S4). The dissimilarity/standard deviation ratio (Diss/SD) was used to identify discriminating species/genera between clusters (Annexes S3 and S4). The distribution of key on-mound/ on-reef species contributing to similarities and dissimilarities between the three different localities and identified with the SIMPER analysis (Annexes S3 and S4) is illustrated in a series of bubble plots (Figure 4).

### 4 | DISTRIBUTION AND ENVIRONMENTAL SIGNIFICANCE OF BENTHIC FORAMINIFERA ASSOCIATED WITH MODERN CWC ENVIRONMENTS OF THE NORTH ATLANTIC REALM

### 4.1 | Spatial variability and diversity of benthic foraminiferal assemblages from modern CWC environments

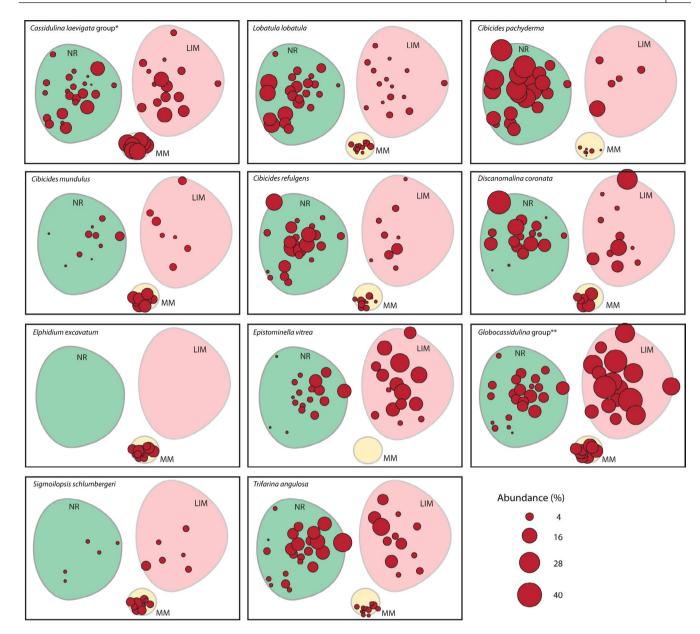
The distribution of total benthic foraminiferal assemblages from Norwegian reefs shows a separation between the onreef and adjacent off-reef habitats (Figure 3). Although less



pronounced, such a distinction between on-mound and adjacent off-mound habitats can also be noticed for the large Irish mounds (Figure 3). These results confirm previous **FIGURE 3** Non-metric MultiDimensional Scaling (nMDS) plots obtained for total surface benthic foraminiferal assemblages from selected cold-water coral environments (see Figure 2). (A) nMDS plot obtained for total benthic foraminiferal species assemblages from the on-mound/on-reef and off-mound/off-reef habitats. (B) nMDS plot obtained for total benthic foraminiferal assemblages from solely the on-mound facies, considering foraminiferal species. (C) nMDS plot obtained for total benthic foraminiferal assemblages from solely the on-mound facies, but considering foraminiferal genera. Green dots: Norwegian reef (NR) samples, red dots: large Irish mound (LIM) samples, yellow dots: Irish Moira Mound (MM) samples

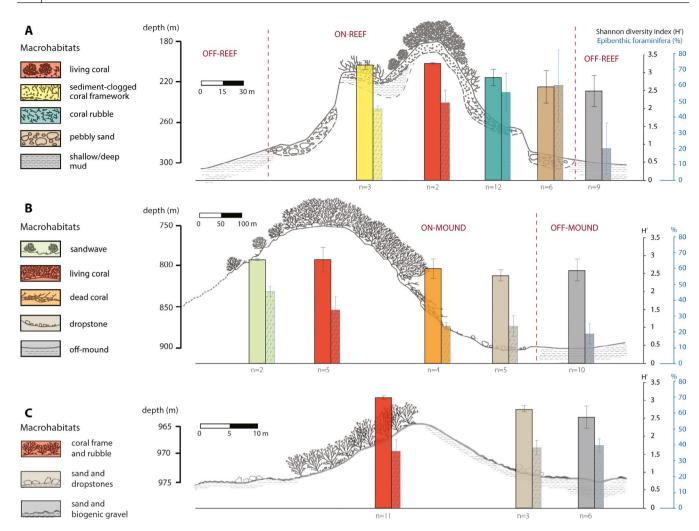
observations that total benthic foraminiferal assemblages show a distinct separation between the on-mound/on-reef and off-mound/off-reef habitats on both the Norwegian reefs and large Irish mounds, whilst this separation is less marked on the Irish Moira Mounds (Fentimen et al., 2018; Margreth et al., 2009; Spezzaferri et al., 2013). For all three considered North-east Atlantic settings, surface benthic foraminiferal diversity is highest among the coral-dominated macrohabitats (Figure 5). In contrast, it is the lowest in adjacent off-mound settings around the Norwegian reefs and the Irish Moira Mounds (Figure 5), and within the dropstone macrohabitat at the base of the large Irish mounds (Figure 5). These results agree with observations from the Rockall and Porcupine Banks, where surface foraminiferal diversity and population density are higher in onmound habitats than in adjacent off-mound areas (Morigi et al., 2012; Smeulders et al., 2014). Contrasting conclusions were drawn by Schönfeld et al. (2011), who did not report higher living benthic foraminiferal diversity on Galway Mound than in surrounding off-mound sediments. Yet, Schönfeld et al. (2011) focused solely on foraminifera larger than 250 µm (Table 2), most certainly underestimating foraminiferal diversity (Gooday & Goineau, 2019). Overall, past observations combined with those presented in this study indicate that North-east Atlantic benthic foraminiferal diversity is higher on-reef/on-mound than in surrounding off-reef/off-mound sediments, similar to trends commonly reported for megafaunal and macrofaunal communities within CWC environments (Corbera et al., 2019; Henry & Roberts, 2007; Linley et al., 2015; Roberts et al., 2009). This higher benthic foraminiferal diversity on-reef/ on-mound reflects the increased food and substrate availability in these areas. Indeed, the variety of elevated substrates (e.g. living and dead corals, shells, coral rubble) and the sediment deposited within and at the base of the coral framework provide a variety of ecological niches for both epibenthic and infaunal foraminifera.

The highest on-reef/on-mound macrofaunal and megafaunal diversity is usually found with dead coral framework, whereas it is lower with live coral (Buhl-Mortensen & Fossa, 2006; Buhl-Mortensen et al., 2010, 2017; Corbera



**FIGURE 4** Bubble plots illustrating the abundance (in percentage) of key species from modern cold-water coral reefs and mounds. Clusters defined in Figure 3B are overlaid (green: NR—Norwegian reefs; red: LIM—large Irish mounds; yellow: MM—Irish Moira Mounds). The scale of the bubbles in percentages is given to the bottom right. All bubble plots follow the same scale. \**Cassidulina laevigata*+Cassidulina *teretis* (Margreth et al., 2009); \*\**Cassidulina crassa*+Globocassidulina spp. (Margreth et al., 2009)

et al., 2019; Jensen & Frederiksen, 1992). This distribution has been linked to microhabitat availability. Indeed, living coral provides less microhabitats than dead coral or coral rubble. The live tissue of scleractinian corals is reported to prevent the attachment of sessile epibenthic macrofaunal species, whilst dead coral offers multiple microhabitats on and in the coral skeleton and within the sediments deposited within the framework (Buhl-Mortensen et al., 2010). As opposed to these observations, the highest benthic foraminiferal diversity is found with living coral, while it is, respectively, the lowest with coral rubble and pebbly sand and with dead coral and dropstone pavements on Norwegian reefs and on large Irish mounds (Figure 5). Living coral develops in areas where the delivery of suspended food particles by bottom currents is the most important (Roberts et al., 2009 and references therein). This higher concentration of suspended organic matter will in turn favour benthic foraminiferal communities, noticeably epibenthic foraminifera (Figure 5) (Margreth et al., 2009; Schönfeld et al., 2011). Furthermore, Wild et al. (2008, 2009) demonstrated at Tisler Reef (Skagerrak, Norway) that *D. pertusum* communities release high quantities of particulate and dissolved organic matter, in particular mucus (Murray et al., 2019). This coral-derived mucus is an appealing organic

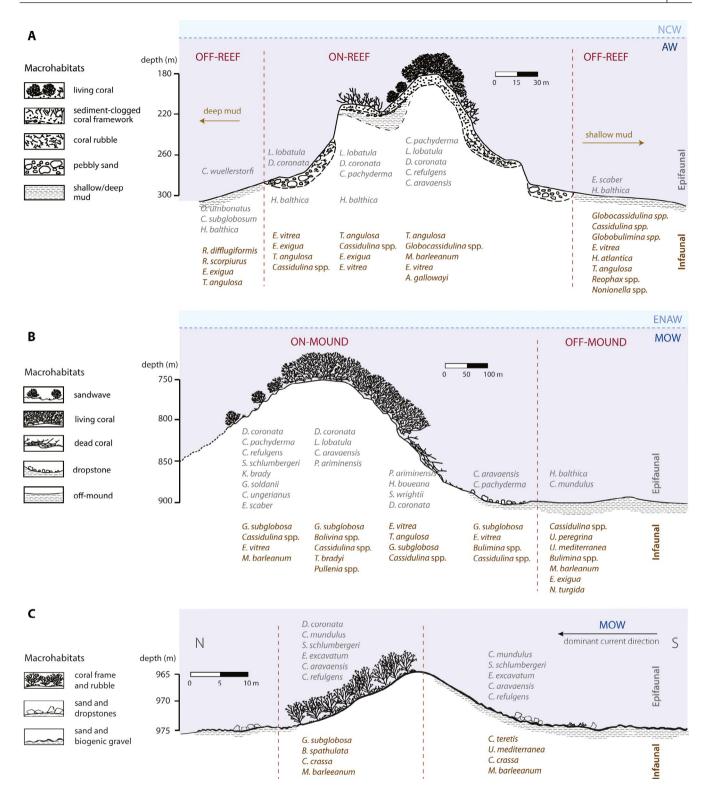


**FIGURE 5** Average diversity (wide columns) of surface total benthic foraminiferal assemblages and percentage of epibenthic foraminifera\* (narrow dashed columns) associated with cold-water coral macrohabitats on Norwegian cold-water coral reefs (A), the large Irish cold-water coral mounds (B) and the Irish cold-water coral Moira Mounds (C). Panels A and B are modified from Freiwald et al. (2002), Spezzaferri et al. (2013) and Margreth et al. (2009). The macrohabitat distribution follows the original descriptions given by Margreth et al. (2009), Spezzaferri et al. (2013), Vertino et al. (2015) and Fentimen et al. (2018). *n*: number of samples considered for each macrohabitat. \*See Annex S1 for list of epibenthic foraminifera

substrate for planktonic microbial assemblages and stimulates microbial activity in the nearby water column (Wild et al., 2008). Benthic foraminifera are able to adapt to different food sources and can noticeably feed on microbes (Gooday et al., 2008; Murray, 2006). It is suggested here that certain benthic foraminifera feed on the high concentration of microbes within the living coral macrohabitat, the microbes themselves profiting from the coral-derived mucus. As such, benthic foraminifera are possibly an intermediary between microbes and macrofaunal communities and hence an important part of the food-web within the living coral macrohabitat. These observations suggest that food availability and variety (e.g. suspended organic matter, microbes) are the main environmental parameters steering benthic foraminiferal diversity on modern Northeast Atlantic CWC environments.

# 4.2 | Species distribution, microhabitat selection and its association with sea floor environmental conditions

The Norwegian reefs, the large Irish mounds and the Irish Moira Mounds share a similar benthic foraminiferal assemblage (Figures 4 and 6; Annex S3). Epifaunal foraminifera are more abundant on Norwegian reefs and on large Irish mounds than in surrounding off-reef/off-mound sediments, whilst such a trend is not observed on the Irish Moira Mounds (Figure 5). Epibenthic foraminifera are essentially represented by *Discanomalina coronata*, *Cibicid(oid)es* spp. (*Lobatula lobatula C. pachyderma*, *C. mundulus*, *C. refulgens* and *C. aravaensis*), *Hanzawaia boueana*, *Planulina ariminensis* and *Hyrrokkin sarcophaga* (Figures 4 and 6; Annex S1). *Cibicides pachyderma* and to a lesser extent *L.* 



**FIGURE 6** Model distribution of macrohabitats in three different modern cold-water coral environments and associated surface benthic foraminifera species. (A) Lopphavet Reef (Norway) modified from Freiwald et al. (2002) and Spezzaferri et al. (2013). (B) Large Irish cold-water coral mound combined from different coral mounds modified from Margreth et al. (2009). (C) Irish Moira Mounds (previously unpublished). Indications on dominant water masses are given: Norwegian Coastal Water (NCW), Atlantic Water (AW), Eastern North Atlantic Water (ENAW) and Mediterranean Outflow Water (MOW). Benthic foraminiferal distributions are based on total surface assemblages

237

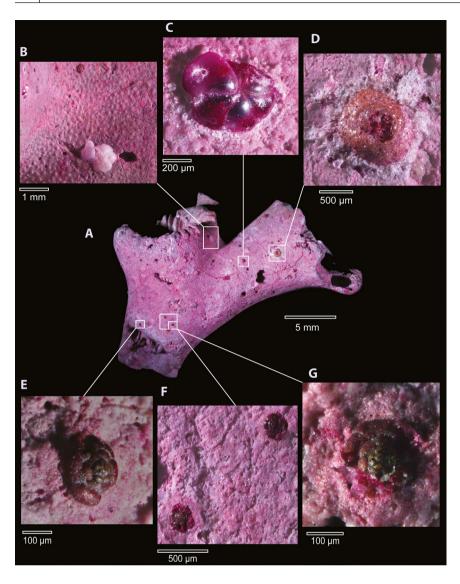
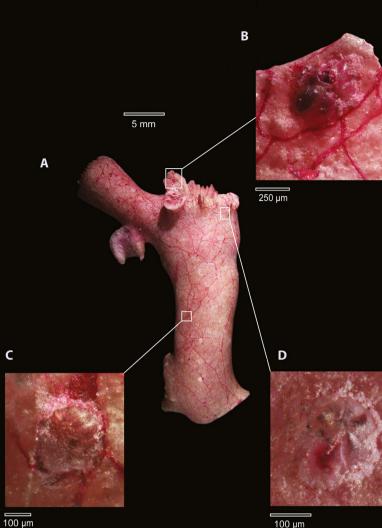


FIGURE 7 Epibenthic foraminifera attached to their substrates from the Irish Moira Mounds (photographed under a Nikon SMZ18 Stereo microscope). (A) Bioeroded dead *Desmophyllum pertusum* (Linnaeus, 1758) fragment; (B, C) *Lobatula lobatula* (Walker & Jacob, 1798); (D) *Tritaxis fusca* (Williamson, 1858); (E–G) *Rotaliammina concava* (Seiglie, 1964)

lobatula are noticeably more abundant on Norwegian reefs (Figures 4 and 6). Based on the SIMPER analyses (Annex S3), the higher abundance of these two species contributes strongly to the dissimilarity between Norwegian reef and Irish mound assemblages (large Irish mounds and Moira Mounds). Assemblages showing high abundances of epibenthic foraminifera have also been observed on Galway, Propeller and Logachev Mounds (Morigi et al., 2012; Schönfeld et al., 2011; Smeulders et al., 2014). The development of this epibenthic community is favoured by the availability of numerous and various substrates to be colonised, together with the strong bottom currents sweeping these mounds (Figure 6). Indeed, Cibicid(oid)es spp. and D. coronata are suspension feeders, thriving on fresh and labile organic matter in welloxygenated and high-energy settings (Linke & Lutze, 1993; Margreth et al., 2009). They live attached to coral, coral rubble or to associated elevated biological or geological substrates such as hydroids, sponges, pebbles and dropstones (Figures 7 through 12) (Margreth et al., 2009; Spezzaferri et al., 2015 and references therein). Among cibicidids, C.

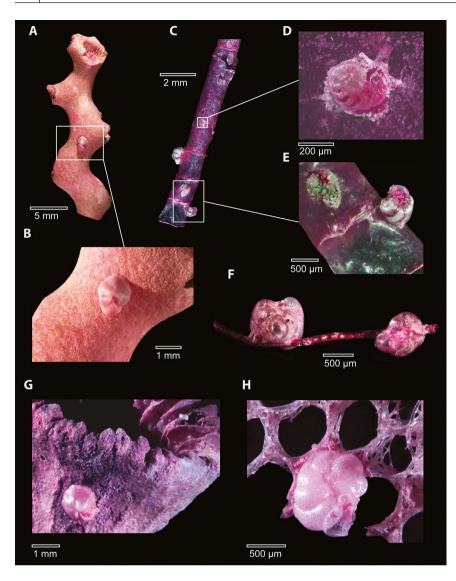
*refulgens* shows a preference for the sand veneer and for smooth and stable substrates (e.g. pebbles and dropstone pavements) around Irish coral mounds (Figures 6B,C, 9 and 10) (Fentimen et al., 2018; Margreth et al., 2009; Schönfeld et al., 2011). Schönfeld et al. (2011) suggest that the grazing and filter feeding nutrition strategies of this species may allow it to withstand a highly variable food supply under strong current regimes (Alexander & Delaca, 1987). As such, the abundance of this species may reflect the winnowing at the base of North-east Atlantic coral mounds and the lower food availability than on the upper parts.

In addition to a common epibenthic community, Norwegian reefs, large Irish mounds and the Irish Moira Mounds are characterised by a similar infaunal community (Figures 4 and 6). The sediment trapped within the coral framework provides microhabitats for these species (Figure 6). Common infaunal foraminifera are the species *Trifarina angulosa*, *Trifarina bradyi*, *Melonis barleeanum*, *Globocassidulina subglobosa* and *Cassidulina* spp. (*C. teretis*, *C. crassa* and *C. laevigata*) (Figures 4 and 6). The **FIGURE 8** Epibenthic foraminifera attached to their substrates from the Irish Moira Mounds (photographed under a Nikon SMZ18 Stereo microscope). (A) *Desmophyllum pertusum* (Linnaeus, 1758) coral fragment; (B) *Lobatula lobatula* (Walker & Jacob, 1798); (C) *Hyrrokkin sarcophaga* (Cedhagen, 1994); (D) *Lobatula lobatula* (Walker & Jacob, 1798)



Globocassidulina group is more abundant on the large Irish mounds, whilst the Cassidulina laevigata group is most represented on the Irish Moira Mounds (Figure 4). These differences contribute to the dissimilarity between assemblages from the Norwegian reefs, where both groups of species are less represented, and the large Irish and Moira Mounds assemblages (Annex S3). Cassidulina spp. and the species G. subglobosa prosper when high-quality labile organic matter is available (Alve, 2010; Gooday, 1993; Murray, 2006; Suhr et al., 2003; Sun et al., 2006), whilst the shallow infaunal T. angulosa prefers coarse-grained substrates in highenergy environments (Mackensen et al., 1995; Schönfeld, 2002a). Hence, this infaunal community also reflects the strong bottom currents and the increased availability of labile organic matter within the coral framework (Figure 6). Moreover, the abundance of phytodetritus-feeding species (e.g. G. subglobosa and Epistominella vitrea) suggests that seasonality plays an important role on the structure of benthic foraminiferal assemblages on North-east Atlantic CWC environments. This hypothesis is supported by the abundance

of living phytodetritus-feeding species, such as Eponides pusillus and Alabaminella weddellensis, within on-mound sediments from the Propeller Mounds (Morigi et al., 2012) and the Moira Mounds, respectively (Fentimen et al., 2020b). The infaunal Uvigerina mediterranea and Uvigerina peregrina are more common in adjacent off-mound sediments than on the large Irish and Irish Moira Mounds (Figure 6). Such a distribution trend has also been noticed around Galway and Propeller Mounds (Schönfeld et al., 2011), whereas uvigerinids are rare both on and off Norwegian reefs (Figure 6). The general occurrence of Uvigerinids has been related to finergrained sediments rich in organic matter (Schmiedl et al., 2000). More specifically, U. peregrina appears to respond to pulses of fresh and labile organic matter (Koho et al., 2008). The species *Elphidium excavatum* is solely present at the surface of the Irish Moira Mounds and further explains the dissimilarity between the Moira Mound and Norwegian reef/ large Irish mound assemblages (Figure 6). Elphidium excavatum is considered to be a nearshore shallow-water dwelling species (Duros et al., 2012; Horton, 1999; Murray, 2006),



FENTIMEN ET AL.

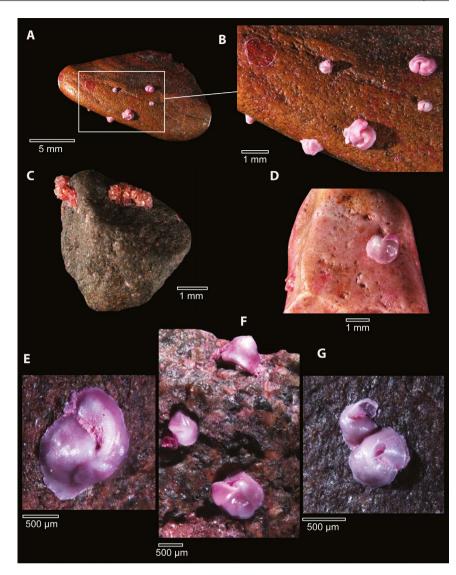
FIGURE 9 Epibenthic foraminifera attached to their substrates from the Irish Moira Mounds (photographed under a Nikon SMZ18 Stereo microscope). (A) Desmophyllum pertusum (Linnaeus, 1758) fragment; (B) Close-up of an attached Cibicides refulgens (Montfort, 1808); (C) Hydroid fragment with attached Planulina ariminensis (D'Orbigny, 1826) and Discanomalina coronata (Parker & Jones, 1865); (D, E) Close-up of Planulina ariminensis (D'Orbigny, 1826) and two Discanomalina coronata (Parker & Jones, 1865) individuals. Notice the veneer of agglutinated material cementing the tests to the substrate; (F) Two Discanomalina coronata (Parker & Jones, 1865) clinging to a thin Pterobranchia (?) tube fragment; (G) Cibicides refulgens (Montfort, 1808) attached near to the septum of a D. pertusum fragment; (H) Hyrrokkin sarcophaga (Cedhagen, 1994) attached to a sponge fragment

possibly transported to the area through ice-rafting during the last deglacial period (Fentimen et al., 2020b). Thus, its presence at the surface of the Moira Mounds does not represent present-day environmental conditions.

Overall, benthic foraminiferal assemblages indicate that environmental conditions at North-east Atlantic coral reefs and mounds are characterised by important bottom-water turbulence and enhanced food supply. Seasonal input of labile organic matter appears to play an important role on benthic foraminifera distribution on North-east Atlantic CWC environments, whilst oxygen availability and temperature are not limiting parameters at present. In comparison, surface living benthic foraminiferal assemblages from the East Melilla Coral Province (Figure 1; Table 1) are noticeably different (Stalder, 2015). Stalder (2015) reports a high abundance in on-mound sediments of *G. subglobosa* and of the small epibenthic species *Gavelinopsis praegeri* and *Rosalina bradyi*, whilst they are absent or rare in off-mound sediments. Contrary to assemblages from the North-east Atlantic coral

reefs and mounds, the epibenthic foraminifera *Cibicid(oid)* es spp. and D. coronata are rare or absent in on-mound and off-mound areas (Stalder, 2015). The infaunal opportunistic Nonionella turgida is abundant in both on-mound and offmound sediments (Stalder, 2015). This species is common in the nutrient-rich and oxygen depleted waters of the Rhône prodelta and Adriatic Sea (Barmawidjaja et al., 1995; Diz et al., 2006; Mojtahid et al., 2009). Additionally, experiments have shown that R. bradyi responds positively to sporadic pulses of organic matter and can resist extreme salinity changes and oxygen depletion (Fontanier et al., 2008; Heinz et al., 2001). Thus, surface living benthic foraminiferal assemblages, noticeably the absence of large epibenthic filterfeeding species (e.g. *Cibicid(oid)es* spp. and *D. coronata*), suggest that turbulence at the East Melilla Coral Province is reduced in comparison to North-east Atlantic reefs and mounds. Moreover, the abundance of R. bradyi and N. turgida may indicate oxygen depletion at the surface of the East Melilla Coral Province. Oxygen depletion could explain the

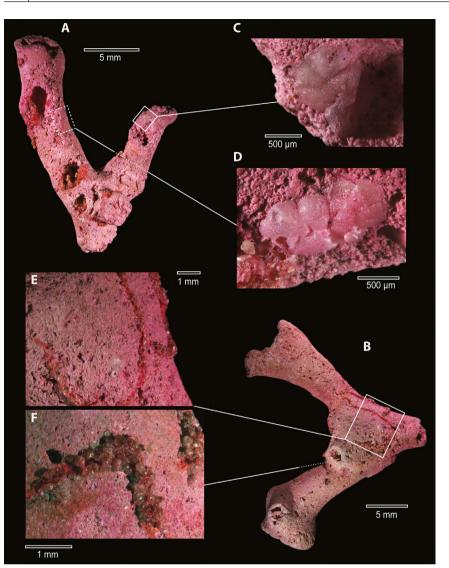
FIGURE 10 Epibenthic foraminifera attached to their substrates from the Irish Moira Mounds (photographed under a Nikon SMZ18 Stereo microscope). (A) Numerous *Cibicides refulgens* (Montfort, 1808) attached to a dropstone; (B) Closeup of A. Notice the attachment mark left by a *Cibicides refulgens* (Montfort, 1808) individual (top-left); (C) Two *Rhizammina* sp. 3 (Brady, 1879) attached to a dropstone; (D–G) *Cibicides refulgens* (Montfort, 1808) attached to dropstones. Notice the veneer of agglutinated material cementing the test to the substrate



weaker vitality of coral communities at the East Melilla Coral Province in comparison to more thriving counterparts in the North-east Atlantic (see Section 2.4).

### **4.3** | Benthic foraminiferal species as bioindicators of CWC reef health

Benthic foraminifera have successfully been used as bioindicators of pollution (e.g. industrial waste, heavy metal pollution) within coastal marine environments (Alve & Murray, 1995; Debenay et al., 2015; Frontalini & Coccioni, 2011; Martins et al., 2019; Mojtahid et al., 2008; Prazeres et al., 2019). They have also proved to be an effective tool to trace and monitor the state of tropical coral reefs (Hallock et al., 2003; Uthicke et al., 2010). In the same way as for tropical coral reefs, a number of studies have attempted to identify benthic foraminiferal species reflecting the health state of CWCs (Margreth et al., 2009; Spezzaferri et al., 2013). The species D. coronata has been proposed as an indicator species for living corals on large Irish CWC mounds by Margreth et al. (2009). In contrast, Schönfeld et al. (2011) noticed a higher abundance of D. coronata within the coral rubble than on living coral on Propeller and Galway Mounds, while living foraminiferal assemblages from the Moira Mounds did not show a higher abundance of D. coronata in the presence of living coral (Fentimen et al., 2018). Observations made by Smeulders et al. (2014) also suggest that the highest abundances of D. coronata are associated with coral debris rather than living coral. Moreover, D. coronata does not show a preference for coral as a substrate. Indeed, Weston (1985) and Schönfeld (1997) noticed it attached to sponge spicules at the Porcupine Seabight and southern Portuguese continental margin, respectively, whereas it favoured the recruitment of hydroids around Galway Mound (Schönfeld et al., 2011) and at the Moira Mounds (Figure 9). At the surface of Moira Mounds, no D. coronata individual was found attached to the investigated coral fragments (Fentimen et al., 2018; Figures 7 242



**FIGURE 11** Epibenthic foraminifera attached to their substrates from the Irish Moira Mounds (photographed under a Nikon SMZ18 Stereo microscope). (A, B) Strongly bioeroded coral fragments; (C, D) *Lobatula lobatula* (Walker & Jacob, 1798); (E) *Rhizammina* sp. 1 (Brady, 1879); (F) *Rhizammina* sp. 2 (Brady, 1879)

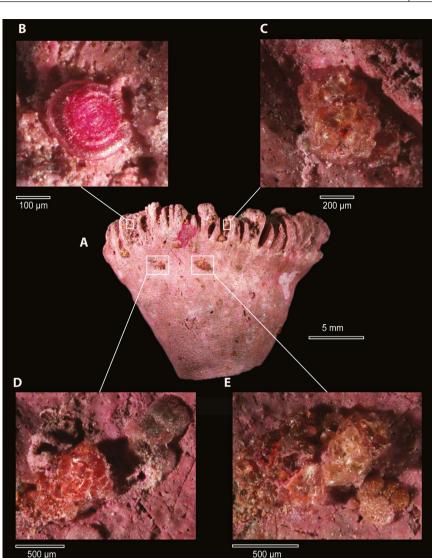
through 12), whilst it was observed associated with communities of the erect cheleistome bryozoan *Buskea dichotoma* in core material from the East Melilla Coral Province (Fentimen et al., 2020a). Thus as it stands, *D. coronata* cannot be used as an indicator for living CWC communities.

The high biodiversity associated with CWC reefs is closely linked to their 3-dimensional structural complexity (Kazanidis et al., 2016; Roberts et al., 2009). Dead coral is an essential part of this construction (Roberts et al., 2009). On-going ocean acidification leads to the dissolution of the coral's aragonitic skeleton (Davidson et al., 2018; Hennige et al., 2015), which weakens individual coral branches and in the long term the entire reef (Hennige et al., 2020 and references therein). Hennige et al. (2020) showed that this loss of dead coral will result in a shift from high 3-dimensional complexity provided by both living and dead coral, to a habitat restricted primarily to live coral colonies with lower 3-dimensional complexity. This phenomenon, given the importance of dead coral as a substratum for epibenthic foraminifera (Figures 7 through 12), may over time reduce benthic foraminiferal macrohabitat and microhabitat availability and ultimately lead to diversity loss within benthic foraminiferal communities. Given their current diversity, benthic foraminiferal assemblages may provide indications of 3-dimensional complexity loss in CWC reefs under the effect of ocean acidification. However, precise sampling and investigation of benthic foraminiferal assemblages from environmentally stressed CWC reefs are needed to assess how promising this approach may be.

### 5 | BENTHIC FORAMINIFERA AS PALAEOENVIRONMENTAL PROXIES IN PAST CWC ECOSYSTEMS

### 5.1 | Bottom-water currents

Evaluating past bottom current velocities within CWC mound records is of particular interest since bottom current velocity plays an important role in CWC growth (see Section 2.1). FIGURE 12 Epibenthic foraminifera attached to their substrates from the Irish Moira Mounds (photographed under a Nikon SMZ18 Stereo microscope). (A) Desmophyllum dianthus (Esper, 1794) fragment; (B) Spirillina vivipara (Ehrenberg, 1843) attached to the septum of the *D. dianthus* fragment; (C) Rhizammina sp. 4 (Brady, 1879) attached to the septum of the D. dianthus fragment; (D) Hemisphaerammina sp. (Loeblich & Tappan, 1957) and Placopsilina confusa (Cushman, 1920) (left and right, respectively); (E) Hemisphaerammina sp. (Loeblich & Tappan, 1957) and Paratrochammina challengeri (Brönnimann & Whittaker, 1987) (left and right, respectively)

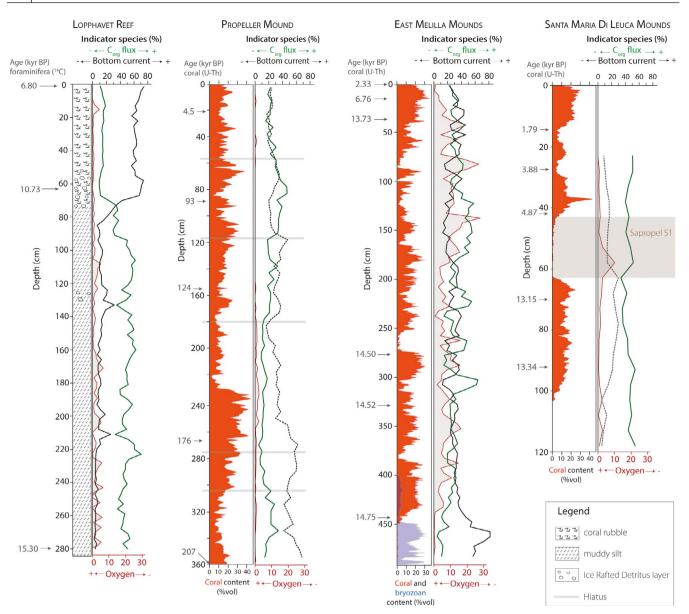


However, there is a lack of palaeocurrent proxies in these environments. Indeed, although the sortable silt mean grain size (10-63 µm; McCave et al., 1995) has been successfully and widely used within (hemi)pelagic and contouritic sediments to evaluate the speed of deep-sea bottom currents (Kleiven et al., 2011; McCave, 2008; McCave & Hall, 2006; McCave et al., 2017; Toucanne et al., 2012), the baffling effect of coral framework on mounds can locally reduce bottom current speed and favour the deposition of fine sediment particles (Dorschel et al., 2007; Fentimen et al., 2020b; Huvenne et al., 2009a). This challenges the applicability of the sortable silt mean grain size as a palaeocurrent proxy in CWC mounds. Past studies have therefore used grain size and sortable silt to evaluate past bottom current velocities in the surrounding off-mound contourites (Fink et al., 2013; Matos et al., 2015; Wang et al., 2019). However, this only documents past current dynamics in off-mound areas and does not necessarily reflect or even record those governing the coral mound itself and the coral communities it hosts. With this in mind,

benthic foraminiferal assemblages appear as a valuable tool to assess past bottom current dynamics in CWC mounds. The abundance of species possessing an elevated lifestyle (e.g. L. lobatula, C. refulgens, D. coronata, H. sarcophaga) or resistant to winnowing (e.g. T. angulosa) may successfully be used to evaluate qualitatively bottom current velocities affecting CWC mounds (Figures 6 and 13; Annex S5; Fentimen et al., 2020a; Matos et al., 2017; Rüggeberg et al., 2007; Stalder et al., 2014, 2015, 2018). Indeed, in areas where currents are particularly strong, a distinctive benthic foraminiferal assemblage dominated by species living in elevated positions and/ or resistant to winnowing can be observed (Schönfeld, 1997, 2002b). Comparing the abundance of high-current indicator species in different CWC mounds from the North-east Atlantic and Mediterranean Sea allows the respective role of bottom currents on coral mound formation to be evaluated (Figure 13). Bottom current velocities derived from foraminiferal assemblages confirm that past CWC growth in the North Atlantic realm is promoted by strong bottom current

-and-conditions) on Wiley Online Library for rules of use; OA articles are governed by the applicable Creative Commons I

FENTIMEN ET AL.



**FIGURE 13** Carbon flux (green line), bottom-water current strength (black dashed line) and bottom-water oxygenation (full red line) reconstructions based on the relative abundance of indicator species (Annex S5) for Lopphavet Reef (Stalder et al., 2014), Propeller Mound (Rüggeberg et al., 2007), the East Melilla Coral Mounds (Fentimen et al., 2020a) and the Santa Maria di Leuca Coral Mounds (Fink et al., 2012). Cold-water coral and bryozoan contents for Propeller Mound (Dorschel et al., 2007), the East Melilla Coral Mounds (Fentimen et al., 2020a) and the Santa Maria di Leuca Coral Mounds (Fentimen et al., 2020a) and the Santa Maria di Leuca Coral Mounds (Titschack et al., 2016) are also indicated

velocity (Figure 13). However, strong bottom currents at the East Melilla Coral Province during Greenland Stadial 2.1 appear to have rather favoured the proliferation of the bryozoan species *Buskea dichotoma* (Figure 13; Fentimen et al., 2020a). This observation highlights that other important environmental parameters control CWC proliferation in this area, such as sea floor oxygenation (Fentimen et al., 2020a).

### 5.2 | Bottom-water oxygenation

Little is yet known about the sensitivity of past *D. pertusum* and *M. oculata* communities to depleted dissolved oxygen

concentrations ( $DO_{conc}$ ). The lower  $DO_{conc}$  limit of *D. pertusum* in the North-west and North-east Atlantic has been assumed to be situated around 2–3.7 ml/l (Brooke & Ross, 2014; Dullo et al., 2008; Freiwald et al., 2009). However, *D. pertusum* has been observed living in the oxygen minimum zones of the subtropical eastern Atlantic (Colman et al., 2005; Le Guilloux et al., 2009), while thriving reefs develop within rather warm waters (6.8–14.2°C) and under hypoxic conditions (0.6–1.5 ml/l) in the oxygen minimum zone off Angola (Hanz et al., 2019; Hebbeln et al., 2020). These discoveries also contrast with laboratory experiments, where individual *D. pertusum* corals from the North-east Atlantic and the Gulf of Mexico could not survive  $DO_{conc}$  lower than

40%–50% of the ambient values (Dodds et al., 2007; Lunden et al., 2014). It has been proposed that high food availability compensates the negative effects of hypoxia and high temperatures on *D. pertusum* communities along the Angolan margin (Hanz et al., 2019; Hebbeln et al., 2020). There is, however, a need to better constrain the effects of oxygen depletion on past CWC communities at different temporal scales.

Benthic foraminiferal assemblages from low oxygen environments have a characteristic taxonomic composition, strongly dominated by globobuliminids, chilostomellinids and some other taxa (Bernhard & Sen Gupta, 1999; Sen Gupta & Machain-Castillo, 1993; Smith, 1964). These species become particularly dominant when oxygen concentrations reach values below approximately 1 ml/l (Jorissen et al., 2007). Oxygen-deficient areas are marked by low species numbers but high foraminiferal densities (Gooday, 2014; Gooday et al., 2010). Thus, the composition of benthic foraminiferal assemblages, noticeably the relative abundance of deep-infaunal taxa, can provide information about past DO<sub>conc</sub> in CWC mounds (Figure 13; Annex S5). For example, based on the relative abundance of deep-infaunal species, Fink et al. (2012) showed that the period of coral absence at the Santa Maria di Leuca coral province coincided with the Early Holocene sapropel S1 event (Figure 13). High relative abundances of low oxygen indicator species are observed within the East Melilla Coral Mounds (Figure 13). These are generally associated with low coral abundances, possibly indicating that short periods of oxygen depletion hindered coral proliferation in the area (Figure 13; Fentimen et al., 2020a). However, these dysoxic events appear to have been rather short-lived and would have alternated with periods of increased DO<sub>conc</sub> (Figure 13). These observations suggest that Mediterranean CWC communities situated at the East Melilla Coral Province resisted short periods of low DO<sub>conc</sub>, whereas prolonged periods of oxygen depletion were fatal to corals at the Santa Maria di Leuca Mounds. As opposed to Mediterranean CWC mounds, coral communities situated at the Lopphavet Reef (Norwegian shelf) and Propeller Mound (Irish margin) do not appear to have suffered from oxygen depletion (Figure 13).

### 5.3 | Palaeoproductivity

Constraining past changes in primary production and the export of organic matter to the sea floor is essential to understand the development of CWC mounds through time. Most palaeoproductivity proxies, such as the total organic carbon preserved in the sediment and the benthic  $\delta^{13}$ C values, are not only influenced by the quantity of organic matter reaching the sea floor but also by its quality and the

timing of its input (Jorissen et al., 2007). Furthermore, the applicability of total organic carbon as a palaeoproductivity proxy in CWC environments is subject to debate, since CWCs act like a sink for organic matter, reducing its supply to the underlying sediments (Wehrmann et al., 2009). Benthic foraminifera respond rapidly to changes in both the quantity and the quality of exported organic matter (Jorissen et al., 2007). Assemblages dominated by opportunistic species (e.g. Epistominella exigua, A. weddellensis, Eponides umbonatus) and with often a low diversity reflect seasonal pulses of labile high-quality organic matter to the sea floor (Corliss et al., 2009; Gooday, 1993; Gooday & Jorissen, 2012; Sun et al., 2006). Some foraminifera species demonstrate high relative abundances in environments characterised by high organic flux levels. For example, the shallow infaunal U. mediterranea and the opportunistic Bolivina spathulata are known to demonstrate a positive correlation with organic matter flux (Drinia & Dermitzakis, 2010; Fontanier et al., 2002, 2003; De Rijk et al., 2000; Schmiedl et al., 2000). In the Mediterranean Sea, Bulimina marginata is restricted to sites with an organic carbon flux >2.5 g of organic carbon per square metre per year  $(gC \cdot m^{-2} \cdot yr^{-1})$ , whilst *Bulimina aculeata* is associated with a flux of 3 gC•m<sup>-2</sup> yr<sup>-1</sup> (De Rijk et al., 2000). As opposed to buliminds, G. subglobosa dominates in areas of the South Atlantic Ocean where the organic carbon flux does not exceed 1 g•cm<sup>-2</sup>yr<sup>-1</sup> (Mackensen et al., 1995). An important threshold for many species seems to exist at an organic flux rate of approximately 2-3 g·m<sup>-2</sup> yr<sup>-1</sup> (Altenbach et al., 1999; De Rijk et al., 2000; Jian et al., 1999; Weinelt et al., 2001). As such, the relative abundance of species responding positively to high carbon export to the sea floor (uvigerinids, buliminids, bolivinids and cassidulinids; Annex S5) has been used as a palaeoproductivity proxy in CWC mounds (Figure 13; Fentimen et al., 2020a; Stalder et al., 2015, 2018). Benthic foraminiferal assemblages in CWC mounds further prove useful to identify changes in the origin of organic matter, from fresh marine to more refractory organic matter input (Fentimen et al., 2020a; Stalder et al., 2015, 2018). Indeed, certain species (e.g. buliminids) are nowadays dominant in prodelta environments (Jorissen, 1987; Mojtahid et al., 2009). The relative abundance of uvigerinids, buliminids, bolivinids and cassidulinids suggests that enhanced riverine input triggered CWC mound development at the transition between Greenland Stadial 2.1 and Greenland Interstadial 1 at the East Melilla Coral Province (Figure 13; Fentimen et al., 2020a). Thus, despite a certain number of issues hampering their applicability (e.g. the quantification of the carbon flux-dependence of only a few deep-sea foraminifera species), benthic foraminiferal assemblages appear to be a promising palaeoproductivity proxy in CWC mounds.

### 6 | CONCLUSION

Surface benthic foraminiferal assemblages associated with modern CWC environments from the Irish margin and Norwegian shelf share a similar composition characterised by abundant elevated epibenthic species (e.g. Lobatula lobatula, Cibicides refulgens, Discanomalina coronata) and a distinct infaunal community (e.g. G. subglobosa, T. angulosa). This assemblage reflects the importance of bottom-water turbulence and enhanced food supply on the development of North-east Atlantic CWC communities. Similar to trends commonly reported for megafaunal and macrofaunal communities from these areas, surface benthic foraminiferal diversity is higher on-reef/on-mound than in surrounding off-reef/off-mound sediments. As opposed to megafaunal and macrofaunal diversity, the highest surface benthic foraminiferal diversity is found with living coral. This higher diversity is possibly the result of higher food availability together with a wider variety of food sources (e.g. microbes thriving on coral-derived mucus, suspended organic matter). Oxygen and temperature do not appear to play a limiting role on the distribution of benthic foraminifera in modern CWC environments from the North-east Atlantic.

The relative abundance of benthic foraminiferal species resistant to weak bottom-water oxygenation suggests that past dysoxic events hampered CWC development at the East Melilla Mounds (south-east Alboran Sea) and at the Santa Maria di Leuca Coral Province (northern Ionian Sea). Corals situated at the East Melilla Mounds were able to withstand the short intervals of oxygen depletion at the sea floor, whereas a more prolonged period of poor oxygenation would have been fatal for CWC communities at the Santa Maria di Leuca Coral Province. This suggests the existence of a temporal threshold under which CWCs can adapt their metabolism to oxygen deficiency. In addition, benthic foraminiferal assemblages may help to reconstruct past bottom-water currents and changes in palaeoproductivity. Overall, benthic foraminiferal assemblages appear as a useful and at present under-exploited proxy to investigate the high-resolution records concealed within CWC mounds.

#### ACKNOWLEDGEMENTS

The authors are grateful to the Swiss National Science Foundation projects 'Unconventional carbonate factories in the Eastern Mediterranean: cold-water coral ecosystems and seeps', '4D-Diagenesis@Mound: Understanding the temporal and spatial variability of early diagenesis in carbonate mounds' and 'Faunal assemblages from active, declining and buried cold-water coral ecosystems' (project numbers 200021\_175587, 200021\_149247 and 200020\_153125) for funding this research. They thank Valentin Rime for his help with the ArcGIS software. They are grateful for the help and comments that they received from Prof. Andy

#### **CONFLICT OF INTEREST**

The authors declare that they have no financial interests or personal relationships that could have influenced the work reported in this paper.

#### AUTHOR CONTRIBUTIONS

Robin Fentimen: Investigation, Original Draft, Conceptualization and Methodology. Gerhard Schmiedl: Review and Conceptualization. Andres Rüggeberg: Review and Conceptualization. Anneleen Foubert: Review, Conceptualization and Funding Acquisition.

### DATA AVAILABILITY STATEMENT

The data that support this study are provided in the Annexes. Benthic foraminiferal assemblages from the Moira Mounds, large Irish mounds and Norwegian reefs are physically stored and available at the Department of Geosciences, University of Fribourg (Switzerland).

### ORCID

Robin Fentimen https://orcid.org/0000-0002-1844-2849 Andres Rüggeberg https://orcid.org/0000-0003-2393-0625 Anneleen Foubert https://orcid.org/0000-0002-9011-9683

#### REFERENCES

- Addamo, A.M., Vertino, A., Stolarski, J., García-Jiménez, R., Taviani, M. & Machordom, A. (2016) Merging scleractinian genera: the overwhelming genetic similarity between solitary *Desmophyllum* and colonial *Lophelia*. *BMC Evolutionary Biology*, *16*(1), 108.
- Alexander, S.P. & Delaca, T.E. (1987) Feeding adaptations of the foraminiferan *Cibicides refulgens* living epizoically and parasitically on the Antarctic scallop *Adamussium colbecki. Biological Bulletin*, 173, 136–159.
- Altenbach, A.V., Pflaumann, U., Schiebel, R., Thies, A., Timm, S. & Trauth, M. (1999) Scaling percentages and distributional patterns of benthic foraminifera with flux rates of organic carbon. *Journal of Foraminiferal Research*, 29, 173–185.
- Alve, E. (2010) Benthic foraminiferal responses to absence of fresh phytodetritus: a two-year experiment. *Marine Micropaleontology*, 76, 67–75.
- Alve, E. & Murray, J.W. (1995) Benthic foraminiferal distribution and abundance changes in Skagerrak surface sediments: 1937 (Hiiglund) and 1992/1993 data compared. *Marine Micropaleontology*, 25, 269–288.
- Aymà, A., Aguzzi, J., Canals, M., Company, J.B., Lastras, G., Mecho, A. & Lo Iacono, C. (2019) Occurrence of living cold-water corals at large depths within submarine canyons of the Northwestern Mediterranean sea. In: Orejas, C. & Jiménez, C. (Eds.) Mediterranean cold-water corals: past, present and future: understanding the

*deep-sea realms of coral.* Cham: Springer International Publishing, Switzerland. pp. 213–244.

Bahr, A., Doubrawa, M., Titschack, J., Austermann, G., Nürnberg, D., Albuquerque, A.L., Friedrich, O. & Raddatz, J. (2020) Monsoonal forcing controlled cold water coral growth off south-eastern Brazil during the past 160 kyrs. *Biogeosciences*, 17(23), 5883–5908.

Barmawidjaja, D.M., van der Zwaan, G.J., Jorissen, F.J. & Puskaric, S. (1995) 150 years of eutrophication in the northern Adriatic Sea: evidence from a benthic foraminiferal record. *Marine Geology*, 122, 367–384.

Berger, W.H. (1973) Deep-sea carbonates: Pleistocene dissolution cycles. Journal of Foraminiferal Research, 3, 187–195.

Bernhard, J.M. & Sen Gupta, B.K. (1999). Foraminifera of oxygendepleted environments. In: Sen Gupta, B.K. (Ed.) *Modern foraminifera*. Dordrecht: Springer Netherlands.

Beuck, L. & Freiwald, A. (2005) Bioerosion patterns in a deep-water Lophelia pertusa (Scleractinia) thicket (Propeller Mound, northern Porcupine Seabight). In: Freiwald, A. & Roberts, J. (Eds.) Coldwater corals and ecosystems. Berlin Heidelberg: Springer-Verlag, 1243 pp.

- Beuck, L., López Correa, M. & Freiwald, A. (2008) Biogeographical distribution of *Hyrrokkin* (Rosalinidae, Foraminifera) and its host-specific morphological and textural trace variability. In: Wisshak, M. & Tapanila, L. (Eds.) *Current Developments in Bioerosion*. Berlin Heidelberg: Springer-Verlag, pp. 329–360.
- Beyer, A., Schenke, H.W., Klenke, M. & Niederjasper, F. (2003) High resolution bathymetry of the eastern slope of the Porcupine Seabight. *Marine Geology*, 198, 27–54.
- Boudreau, B.E. & Canfield, D. (1993) A comparison of closed and open-system models for porewater pH and calcite-saturation state. *Geochimica et Cosmochimica Acta*, 57, 317–334.
- Brooke, S. & Ross, S.W. (2014) First observations of the cold-water coral *Lophelia pertusa* in mid-Atlantic canyons of the USA. *Deep Sea Research Part II: Topical Studies in Oceanography*, 104, 245–251.
- Brooke, S. & Schroeder, W. (2007) State of deep coral ecosystems in the Gulf of Mexico region: Texas to the Florida Straits. In: Lumsden, S.E., Hourigan, T.F., Bruckner, A.W. & Dorr, G. (Eds.) *The state* of deep coral ecosystems of the United States. NOAA Technical Memorandum CRCP-3. Silver Spring, MD, 365 pp.
- Buhl-Mortensen, L., Serigstad, B., Buhl-Mortensen, P., Olsen, M.N., Ostrowski, M., Błażewicz-Paszkowycz, M. & Appoh, E. (2017) First observations of the structure and megafaunal community of a large *Lophelia* reef on the Ghanaian shelf (the Gulf of Guinea). *Deep Sea Research Part II: Topical Studies in Oceanography*, 137, 148–156.
- Buhl-Mortensen, L., Vanreusel, A., Gooday, A.J., Levin, L.A., Priede, I.G., Buhl-Mortensen, P., Gheerardyn, H., King, N.J. & Raes, M. (2010) Biological structures as a source of habitat heterogeneity and biodiversity on the deep ocean margins. *Marine Ecology*, 31, 21–50.
- Buhl-Mortensen, P. & Fosså, J. (2006) Species diversity and spatial distribution of invertebrates on Lophelia reefs in Norway. Proceedings of the 10th International Coral Reef Symposium. pp. 1849–1868.
- Burdon-Jones, C. & Tambs-Lyche, H. (1960) Observations on the fauna of the North Brattholmen stone-coral reef near Bergen. Arbok for Universitetet i Bergen, Matematisknaturvitenskaplig Serie, 4, 1–24.
- Carlier, A., le Guilloux, E., Olu, K., Sarrazin, J., Mastrototaro, F., Taviani, M. & Clavier, J. (2009) Trophic relationships in a deep

Mediterranean cold-water coral bank (Santa Maria di Leuca, Ionian Sea). *Marine Ecology Progress Series*, *397*, 125–137.

- Carranza, A., Muñoz, A., Kitahara, M., Scarabino, F., Ortega, L., López, G., Franco-Fraguas, P., De, C., Acosta Yepes, J., Fontan, A. & Grupo and Uruguay, M. (2012) Deep-water coral reefs from the Uruguayan outer shelf and slope. *Marine Biodiversity*, 42, 411–414.
- Cedhagen, T. (1994) Taxonomy and biology of *Hyrrokkin sarcophaga* gen. et sp. n., a parasitic foraminiferan (Rosalinidae). *Sarsia*, 79, 65–82.
- Cheng, H., Adkins, J., Edwards, R.L. & Boyle, E.A. (2000) U-Th dating of deep-sea corals. *Geochimica et Cosmochimica Acta*, 64, 2401–2416.
- Chimienti, G., Bo, M., Taviani, M. & Mastrototaro, F. (2019). Occurrence and biogeography of Mediterranean cold-water corals. In: Orejas, C. & Jiménez, C. (Eds.) *Mediterranean cold-water corals: past, present and future: understanding the deep-sea realms of coral.* Springer International Publishing, Switzerland. 569 pp.
- Clarke, K.R. & Gorley, R.N. (2006) *PRIMER v6: User manual/tutorial*. Plymouth: PRIMER-E, 192 pp.
- Colman, J.G., Gordon, D.M., Lane, A.P., Forde, M.J. & Fitzpatrick, J.J. (2005). Carbonate mounds off Mauritania, Northwest Africa: status of deep-water corals and implications for management of fishing and oil exploration activities. In: Freiwald, A. & Roberts, J.M. (Eds.) *Cold-water corals and ecosystems*. Berlin, Heidelberg: Springer, 1243 pp.
- Corbera, G., Lo Iacono, C., Gràcia, E., Grinyó, J., Pierdomenico, M., Huvenne, V.A.I., Aguilar, R. & Gili, J.M. (2019) Ecological characterisation of a Mediterranean cold-water coral reef: Cabliers Coral Mound Province (Alboran Sea, western Mediterranean). *Progress in Oceanography*, 175, 245–262.
- Cordes, E.E., McGinley, M.P., Podowski, E.L., Becker, E.L., Lessard-Pilon, S., Viada, S.T. & Fisher, C.R. (2008) Coral communities of the deep Gulf of Mexico. *Deep Sea Research Part I: Oceanographic Research Papers*, 55, 777–787.
- Corliss, B.H. (1985) Microhabitats of benthic foraminifera within deepsea sediments. *Nature*, 314, 435–438.
- Corliss, B., Brown, C., Sun, X. & Showers, W. (2009) Deep-sea benthic diversity linked to seasonality of pelagic productivity. *Deep-sea Research Part I: Oceanographic Research Papers*, 56, 835–841.
- Davidson, T.M., Altieri, A.H., Ruiz, G.M. & Torchin, M.E. (2018) Bioerosion in a changing world: a conceptual framework. *Ecology Letters*, 21, 422–438.
- Davies, A.J., Duineveld, G., Lavaleye, M., Bergman, M., van Haren, H. & Roberts, J. (2009) Downwelling and deep-water bottom currents as food supply mechanisms to the cold-water coral *Lophelia pertusa* (Scleractinia) at the Mingulay Reef Complex. *Limnology and Oceanography*, 54, 620–629.
- Davies, A.J. & Guinotte, J.M. (2011) Global habitat suitability for framework-forming cold-water corals. *PLoS One*, 6, e18483.
- Davies, A.J., Wisshak, M., Orr, J.C. & Murray Roberts, J. (2008) Predicting suitable habitat for the cold-water coral *Lophelia pertusa* (Scleractinia). *Deep Sea Research Part I: Oceanographic Research Papers*, 55, 1048–1062.
- Davies, J.S., Guillaumont, B., Tempera, F., Vertino, A., Beuck, L., Ólafsdóttir, S.H., Smith, C.J., Fosså, J.H., van den Beld, I.M.J., Savini, A., Rengstorf, A., Bayle, C., Bourillet, J.F., Arnaud-Haond, S. & Grehan, A. (2017) A new classification scheme of European cold-water coral habitats: implications for ecosystem-based management of the deep sea. *Deep Sea Research Part II: Topical Studies in Oceanography*, 145, 102–109.

- de Clippele, L.H., Huvenne, V.A.I., Orejas, C., Lundälv, T., Fox, A., Hennige, S.J. & Roberts, J.M. (2018) The effect of local hydrodynamics on the spatial extent and morphology of cold-water coral habitats at Tisler Reef, Norway. *Coral Reefs*, *37*, 253–266.
- de Mol, B., van Rensbergen, P., Pillen, S., van Herreweghe, K., van Rooij, D., McDonnell, A., Huvenne, V.A.I., Ivanov, M., Swennen, R. & Henriet, J.-P. (2002) Large deep-water coral banks in the Porcupine Basin, southwest of Ireland. *Marine Geology*, 188, 193–231.
- De Mol, L., van Rooij, D., Pirlet, H., Greinert, J., Frank, N., Quemmerais, F. & Henriet, J.-P. (2011) Cold-water coral habitats in the Penmarc'h and Guilvinec Canyons (Bay of Biscay): deep-water versus shallowwater settings. *Marine Geology*, 282, 40–52.
- de Rijk, S., Jorissen, F., Rohling, E.J. & Troelstra, S.R. (2000) Organic flux control on bathymetric zonation of Mediterranean benthic foraminifera. *Marine Micropaleontology*, 40, 151–166.
- Debenay, J.P., Marchand, C., Molnar, N., Aschenbroich, A. & Meziane, T. (2015) Foraminiferal assemblages as bioindicators to assess potential pollution in mangroves used as a natural biofilter for shrimp farm effluents (New Caledonia). *Marine Pollution Bulletin*, 93, 103–120.
- Diz, P., Francés, G. & Rosón, G. (2006) Effects of contrasting upwellingdownwelling on benthic foraminiferal distribution in the Ría de Vigo (NW Spain). *Journal of Marine Systems*, 60, 1–18.
- Dodds, L.A., Roberts, J.M., Taylor, A.C. & Marubini, F. (2007) Metabolic tolerance of the cold-water coral *Lophelia pertusa* (Scleractinia) to temperature and dissolved oxygen change. *Journal* of *Experimental Marine Biology and Ecology*, 349, 205–214.
- Dorey, N., Gjelsvik, Ø., Kutti, T. & Büscher, J.V. (2020) Broad thermal tolerance in the cold-water coral *Lophelia pertusa* from Arctic and boreal reefs. *Frontiers in Physiology*, 10, 1–12.
- Dorschel, B., Hebbeln, D., Foubert, A., White, M. & Wheeler, A.J. (2007) Hydrodynamics and cold-water coral facies distribution related to recent sedimentary processes at Galway Mound west of Ireland. *Marine Geology*, 244, 184–195.
- Dorschel, B., Hebbeln, D., Rüggeberg, A. & Dullo, C. (2005a) Carbonate budget of a cold-water coral carbonate mound: Propeller Mound, Porcupine Seabight. *International Journal of Earth Sciences*, 96, 73–83.
- Dorschel, B., Hebbeln, D., Ruggeberg, A., Dullo, W. & Freiwald, A. (2005b) Growth and erosion of a cold-water coral covered carbonate mound in the Northeast Atlantic during the Late Pleistocene and Holocene. *Earth and Planetary Science Letters*, 233, 33–44.
- Dorschel, B., Wheeler, A.J., Huvenne, V.A.I. & de Haas, H. (2009) Cold-water coral mounds in an erosive environmental setting: TOBI side-scan sonar data and ROV video footage from the northwest Porcupine Bank, NE Atlantic. *Marine Geology*, 264, 218–229.
- Drinia, H. & Dermitzakis, M. (2010) The response of benthic foraminifera to palaeoenvironmental disturbance: a quantitative approach in turbidite-like successions. *Neues Jahrbuch für Geologie und Paläontologie - Abhandlungen*, 258, 325–338.
- Duineveld, G., Jeffreys, R., Lavaleye, M., Davies, A., Bergman, M., Watmough, T. & Witbaard, R. (2012) Spatial and tidal variation in food supply to shallow cold-water coral reefs of the Mingulay Reef complex (Outer Hebrides, Scotland). *Marine Ecology Progress Series*, 444, 97–115.
- Duineveld, G.C.A., Lavaleye, M.S.S. & Berghuis, E.M. (2004) Particle flux and food supply to a seamount cold-water coral community (Galicia Bank, NW Spain). *Marine Ecology Progress Series*, 277, 13–23.

- Dullo, W.C., Flögel, S. & Rüggeberg, A. (2008) Cold-water coral growth in relation to the hydrography of the Celtic and Nordic European continental margin. *Marine Ecology Progress Series*, 371, 165–176.
- Duros, P., Fontanier, C., de Stigter, H.C., Cesbron, F., Metzger, E. & Jorissen, F.J. (2012) Live and dead benthic foraminiferal faunas from Whittard Canyon (NE Atlantic): focus on taphonomic processes and paleo-environmental applications. *Marine Micropaleontology*, 94– 95, 25–44.
- Eisele, M., Frank, N., Wienberg, C., Hebbeln, D., López Correa, M., Douville, E. & Freiwald, A. (2011) Productivity controlled coldwater coral growth periods during the last glacial off Mauritania. *Marine Geology*, 280, 143–149.
- Eisele, M., Hebbeln, D. & Wienberg, C. (2008) Growth history of a cold-water coral covered carbonate mound—galway Mound, Porcupine Seabight, NE-Atlantic. *Marine Geology*, 253, 160–169.
- Fabri, M.-C., Pedel, L., Beuck, L., Galgani, F., Hebbeln, D. & Freiwald, A. (2014) Megafauna of vulnerable marine ecosystems in French Mediterranean submarine canyons: spatial distribution and anthropogenic impacts. *Deep Sea Research Part II: Topical Studies in Oceanography*, 104, 184–207.
- Fentimen, R., Feenstra, E., Rüggeberg, A., Vennemann, T., Hajdas, I., Adatte, T., van Rooij, D. & Foubert, A. (2020a) Cold-water coral mound archive provides unique insights into intermediate water mass dynamics in the Alboran sea during the last deglaciation. *Frontiers in Marine Science*, 7.
- Fentimen, R., Lim, A., Rüggeberg, A., Wheeler, A.J., van Rooij, D. & Foubert, A. (2020b) Impact of bottom water currents on benthic foraminiferal assemblages in a cold-water coral environment: The Moira Mounds (NE Atlantic). *Marine Micropaleontology*, 154, 101799.
- Fentimen, R., Rüggeberg, A., Lim, A., el Kateb, A., Foubert, A., Wheeler, A.J. & Spezzaferri, S. (2018) Benthic foraminifera in a deep-sea high-energy environment: the Moira Mounds (Porcupine Seabight, SW of Ireland). Swiss Journal of Geosciences, 111, 561–572.
- Field, J.G., Clarke, K.R. & Warwick, R.M. (1982) A practical strategy for analysing multispecies distribution patterns. *Marine Ecology Progress Series*, 8, 37–52.
- Fink, H.G., Wienberg, C., De Pol-Holz, R., Wintersteller, P. & Hebbeln, D. (2013) Cold-water coral growth in the Alboran Sea related to high productivity during the Late Pleistocene and Holocene. *Marine Geology*, 339, 71–82.
- Fink, H.G., Wienberg, C., Hebbeln, D., McGregor, H.V., Schmiedl, G., Taviani, M. & Freiwald, A. (2012) Oxygen control on Holocene cold-water coral development in the eastern Mediterranean Sea. *Deep Sea Research Part I: Oceanographic Research Papers*, 62, 89–96.
- Flögel, S., Dullo, W.C., Pfannkuche, O., Kiriakoulakis, K. & Rüggeberg, A. (2014) Geochemical and physical constraints for the occurrence of living cold-water corals. *Deep Sea Research Part II: Topical Studies in Oceanography*, 99, 19–26.
- Fontanier, C., Jorissen, F.J., Chaillou, G., David, C., Anschutz, P. & Lafon, V. (2003) Seasonal and interannual variability of benthic foraminiferal faunas at 550m depth in the Bay of Biscay. *Deep Sea Research Part I: Oceanographic Research Papers*, 50, 457–494.
- Fontanier, C., Jorissen, F.J., Lansard, B., Mouret, A., Buscail, R., Schmidt, S., Kerhervé, P., Buron, F., Zaragosi, S., Hunault, G., Ernoult, E., Artero, C., Anschutz, P. & Rabouille, C. (2008) Live foraminifera from the open slope between Grand Rhône and Petit

Rhône Canyons (Gulf of Lions, NW Mediterranean). *Deep Sea Research Part I: Oceanographic Research Papers*, 55, 1532–1553.

- Fontanier, C., Jorissen, F.J., Licari, L., Alexandre, A., Anschutz, P. & Carbonel, P. (2002) Live benthic foraminiferal faunas from the Bay of Biscay: faunal density, composition, and microhabitats. *Deep Sea Research Part I: Oceanographic Research Papers*, 49, 751–785.
- Försterra, G., Beuck, L., Häussermann, V. & Freiwald, A. (2005) Shallow-water *Desmophyllum dianthus* (Scleractinia) from Chile: characteristics of the biocoenoses, the bioeroding community, heterotrophic interactions and (paleo)-bathymetric implications. In: Freiwald, A. & Roberts, J. (Eds.) *Cold-water corals and ecosystems*. Berlin Heidelberg: Springer-Verlag, 1243 pp.
- Freiwald, A. & Schönfeld, J. (1996) Substrate pitting and boring pattern of *Hyrrokkin sarcophaga* Cedhagen, 1994 (Foraminifera) in a modern deep-water coral reef mound. *Marine Micropaleontology*, 28, 199–207.
- Fosså, J.H., Lindberg, B., Christensen, O., Lundälv, T., Svellingen, I., Mortensen, P.B. & Alvsvåg, J. (2005) Mapping of *Lophelia* reefs in Norway: experiences and survey methods. In: Freiwald, A. & Roberts, J.M. (Eds.) *Cold-water corals and ecosystems*. Berlin, Heidelberg: Springer, 1243 pp.
- Fosså, J.H., Mortensen, P.B. & Furevik, D.M. (2000) Lophelia-korallrev langs norskekysten. Forekomst og tilstand. Fisken og Havet, 2, 94.
- Foubert, A., Beck, A., Wheeler, A.J., Opderbecke, J., Grehan, A., Klages, M., Thiede, J. & Henriet, J.-P. and Scientific Party (2005) New view of the Belgica Mounds, Porcupine Seabight, NE Atlantic: preliminary results from the Polarstern ARK-XIX/3a ROV cruise. In: Freiwald, A. & Roberts, J.M. (eds.) *Cold-water corals and ecosystems*. Berlin: Springer-Verlag, 1243 pp.
- Foubert, A., Huvenne, V.A.I., Wheeler, A., Kozachenko, M., Opderbecke, J. & Henriet, J.P. (2011) The Moira Mounds, small cold-water coral mounds in the Porcupine Seabight, NE Atlantic: part B—evaluating the impact of sediment dynamics through high-resolution ROVborne bathymetric mapping. *Marine Geology*, 282, 65–78.
- Frank, N., Freiwald, A., Correa, M.L., Wienberg, C., Eisele, M., Hebbeln, D., van Rooij, D., Henriet, J.P., Colin, C., van Weering, T., de Haas, H., Buhl-Mortensen, P., Roberts, J.M., de Mol, B., Douville, E., Blamart, D. & Hatte, C. (2011) Northeastern Atlantic cold-water coral reefs and climate. *Geology*, 39, 743–746.
- Frank, N., Ricard, E., Lutringer-Paquet, A., van der Land, C., Colin, C., Blamart, D., Foubert, A., van Rooij, D., Henriet, J.-P., de Haas, H. & van Weering, T. (2009) The Holocene occurrence of cold water corals in the NE Atlantic: implications for coral carbonate mound evolution. *Marine Geology*, 266, 129–142.
- Frederiksen, R., Jensen, A. & Westerberg, H. (1992) The distribution of the scleractinian coral *Lophelia pertusa* around the Faroe islands and the relation to internal tidal mixing. *Sarsia*, 77, 157–171.
- Freiwald, A. (2002) Reef-forming cold-water corals. In: Wefer, G., Billet, D., Hebbeln, D., Jørgensen, B.B., Schlüter, M. & Van Weering, T.C.E. (Eds.) Ocean margin systems. Berlin, Heidelberg: Springer, 495 pp.
- Freiwald, A. (2017) Census on the cold-water coral community: the C3\_Database.
- Freiwald, A., Beuck, L., Rüggeberg, A., Taviani, M. & Hebbeln, D. (2009) The white coral community in the central Mediterranean Sea revealed by ROV surveys. *Oceanography*, 22, 58–74.
- Freiwald, A., Fosså, J.H., Grehan, A., Koslow, T. & Roberts, J.M. (2004). In: Hain, S. & Corcoran, E. (Eds.) *Cold-water coral Reefs: out of sight - no longer out of mind*. Cambridge, UK: UNEP\_WCMC N°22, 1–86.

- Freiwald, A., Henrich, R. & Pätzold, J. (1997) Anatomy of a deepwater coral reef mound from Stjernsund, West Finnmark, Northern Norway. Society for Sedimentary Geology, Special Publication, 56, 141–161.
- Freiwald, A., Hühnerbach, V., Lindberg, B., Wilson, J.B. & Campbell, J. (2002) The Sula Reef Complex, Norwegian shelf. *Facies*, 47, 179–200.
- Freiwald, A., Wilson, J.B. & Heinrich, R. (1999) Grounding Pleistocene icebergs shape recent deep-water coral reefs. *Sedimentary Geology*, 125, 1–8.
- Frontalini, F. & Coccioni, R. (2011) Benthic foraminifera as bioindicators of pollution: a review of Italian research over the last three decades. *Revue de Micropaleontologie*, 54, 115–127.
- Gooday, A.J. (1993) The biology of deep-sea foraminifera: a review of some advances and their applications in paleoceanography. *Palaios*, 9, 14–31.
- Gooday, A.J. (2003) Benthic Foraminifera (Protista) as tools in deepwater palaeoceanography: environmental influences on faunal characteristics. In: Southward, A.J., Tyler, P.A., Young, C.M. & Fuiman, I.A. (Eds.) Advances in marine biology, 46, London: Elsevier, pp. 1-90.
- Gooday, A.J. (2014) Deep-sea benthic foraminifera. In: Steele, J.H., Thorpe, S.A. & Turekian, K.K. (Eds.) *Encyclopedia of ocean sciences* (pp. 336–347). London: Elsevier.
- Gooday, A.J. & Goineau, A. (2019) The Contribution of fine sieve fractions (63–150 μm) to foraminiferal abundance and diversity in an area of the Eastern Pacific ocean licensed for polymetallic nodule exploration. *Frontiers in Marine Science*, 6, 63–150.
- Gooday, A.J. & Hughes, A.J. (2002) Foraminifera associated with phytodetritus deposits at a bathyal site in the northern Rockall Trough (NE Atlantic): seasonal contrasts and a comparison of stained and dead assemblages. *Marine Micropaleontology*, 46, 83–110.
- Gooday, A. & Jorissen, F. (2012) Benthic foraminiferal biogeography: controls on global distribution patterns in deep-water settings. *Annual Review of Marine Science*, 4, 237–262.
- Gooday, A.J., Malzone, M.G., Bett, B.J. & Lamont, P.A. (2010) Decadalscale changes in shallow-infaunal foraminiferal assemblages at the Porcupine Abyssal Plain, NE Atlantic. *Deep Sea Research Part II: Topical Studies in Oceanography*, 57, 1362–1382.
- Gooday, A.J., Nomaki, H. & Kitazato, H. (2008) Modern deep-sea benthic foraminifera: a brief review of their morphology-based biodiversity and trophic diversity. *Geological Society, London, Special Publications, 303,* 97–119.
- Hallock, P., Lidz, B., Cockey-Burkhard, E. & Donnelly, K. (2003) Foraminifera as bioindicators in coral reef assessment and monitoring: the FORAM Index. *Environmental Monitoring and Assessment*, *81*, 221–238.
- Hanz, U., Wienberg, C., Hebbeln, D., Duineveld, G., Lavaleye, M., Juva, K., Dullo, W.-C., Freiwald, A., Tamborrino, L., Reichart, G.-J., Flögel, S. & Mienis, F. (2019) Environmental factors influencing cold-water coral ecosystems in the oxygen minimum zones on the Angolan and Namibian margins. *Biogeosciences Discussions*, 16(22), 1–37.
- Harvey, J. (1982) θ-S relationships and water masses in the eastern North Atlantic. Deep Sea Research Part I: Oceanographic Research Papers, 29, 1021–1033.
- Hebbeln, D. (2019). 8 highly variable submarine landscapes in the Alborán sea created by cold-water corals. In: Orejas, C. & Jiménez, C. (Eds.) *Mediterranean cold-water corals: past, present and future: understanding the deep-sea realms of coral.* Springer International Publishing, Switzerland. 569 pp.

- Hebbeln, D., van Rooij, D. & Wienberg, C. (2016) Good neighbours shaped by vigorous currents: cold-water coral mounds and contourites in the North Atlantic. *Marine Geology*, 378, 171–185.
- Hebbeln, D., Wienberg, C., Dullo, W.-C., Freiwald, A., Mienis, F., Orejas, C. & Titschack, J. (2020) Cold-water coral reefs thriving under hypoxia. *Coral Reefs*, 39, 853–859.
- Hebbeln, D., Wienberg, C., Wintersteller, P., Freiwald, A., Becker, M., Beuck, L., Dullo, C., Eberli, G.P., Glogowski, S., Matos, L., Forster, N., Reyes-Bonilla, H. & Taviani, M. (2014) Environmental forcing of the Campeche cold-water coral province, southern Gulf of Mexico. *Biogeosciences*, 11, 1799–1815.
- Heindel, K., Titschack, J., Dorschel, B., Huvenne, V.A.I. & Freiwald, A. (2010) The sediment composition and predictive mapping of facies on the Propeller Mound—a cold-water coral mound (Porcupine Seabight, NE Atlantic). *Continental Shelf Research*, 30, 1814–1829.
- Heinz, P. & Geslin, E. (2012) Ecological and biological response of benthic foraminifera under oxygen-depleted conditions: evidence from laboratory approaches. In: Altenbach, A.V., Bernhard, J.M. & Seckbach, J. (Eds.) Anoxia: evidence for eukaryote survival and paleontological strategies. Dordrecht: Springer Netherlands.
- Heinz, P., Kitazato, H., Schmiedl, G. & Hemleben, C. (2001) Response of deep-sea benthic foraminifera from the Mediterranean Sea to simulated phytoplankton pulses under laboratory conditions. *Journal of Foraminiferal Research*, 31, 210–227.
- Hennige, S.J., Wicks, L.C., Kamenos, N.A., Perna, G., Findlay, H.S.
  & Roberts, J.M. (2015) Hidden impacts of ocean acidification to live and dead coral framework. *Proceedings of the Royal Society B: Biological Sciences*, 282, 20150990.
- Hennige, S.J., Wolfram, U., Wickes, L., Murray, F., Roberts, J.M., Kamenos, N.A., Schofield, S., Groetsch, A., Spiesz, E.M., Aubin-Tam, M.-E. & Etnoyer, P.J. (2020) Crumbling reefs and cold-water coral habitat loss in future Ocean: Evidence of "Coralporosis" as an indicator of habitat integrity. *Frontiers in Marine Science*, 7(668), 1–16.
- Henry, L.-A. & Roberts, J.M. (2007) Biodiversity and ecological composition of macrobenthos on cold-water coral mounds and adjacent off-mound habitat in the bathyal Porcupine Seabight, NE Atlantic. *Deep Sea Research Part I: Oceanographic Research Papers*, 54, 654–672.
- Hickman, C.S. & Lipps, J.H. (1983) Foraminiferivory: selective ingestion of foraminifera and test alterations produced by the neogastropod *Olivella*. *Journal of Foraminiferal Research*, 13, 108–114.
- Holliday, P.N., Pollard, R.T., Read, J.F. & Leach, H. (2000) Water mass properties and fluxes in the Rockall Trough, 1975–1998. *Deep Sea Research Part I: Oceanographic Research Papers*, 47, 1303–1332.
- Horton, B.P. (1999) The distribution of contemporary intertidal foraminifera at Cowpen Marsh, Tees Estuary, UK: implications for studies of Holocene sea-level changes. *Palaeogeography, Palaeoclimatology, Palaeoecology, 149*, 127–149.
- Hovland, M.F., Croker, P. & Martin, M. (1994) Fault-associated seabed mounds (carbonate knolls?) off western Ireland and north-west Australia. *Marine and Petroleum Geology*, 11(2), 232–246.
- Hovland, M. & Judd, A. (1998) Seabed pockmarks and seepages: Impact on geology, biology and the marine environment. London: Graham & Trotman Ltd, pp.1–293.
- Howe, J.A., Stoker, M.S. & Stow, D.A.V. (1994) Late Cenozoic sediment drift complex, northeast Rockall Trough, North Atlantic. *Paleoceanography*, 9, 989–999.
- Huvenne, V.A.I., Bailey, W.R., Shannon, P.M., Naeth, J., di Primio, R., Henriet, J.P., Horsfield, B., De Haas, H., Wheeler, A. & Olu-Le Roy,

K. (2007) The Magellan mound province in the Porcupine Basin. *International Journal of Earth Sciences*, *96*, 85–101.

- Huvenne, V.A.I., Blondel, P. & Henriet, J.P. (2002) Textural analyses of sidescan sonar imagery from two mound provinces in the Porcupine Seabight. *Marine Geology*, 189, 323–341.
- Huvenne, V.A.I., Masson, D.G. & Wheeler, A.J. (2009a) Sediment dynamics of a sandy contourite: the sedimentary context of the Darwin cold-water coral mounds, Northern Rockall Trough. *International Journal of Earth Sciences*, 98, 865–884.
- Huvenne, V.A.I., van Rooij, D., de Mol, B., Thierens, M., O'Donnell, R. & Foubert, A. (2009b) Sediment dynamics and palaeoenvironmental context at key stages in the Challenger cold-water coral mound formation: clues from sediment deposits at the mound base. *Deep Sea Research Part I: Oceanographic Research Papers*, 56, 2263–2280.
- Jensen, A. & Frederiksen, R. (1992) The fauna associated with the bankforming deepwater coral *Lophelia pertusa* (Scleractinaria) on the Faroe Shelf. *Sarsia*, 77, 53–69.
- Jian, Z., Wang, L., Kienast, M., Sarnthein, M., Kuhnt, W., Lin, H. & Wang, P. (1999) Benthic foraminiferal paleoceanography of the South China Sea over the last 40,000 years. *Marine Geology*, 156, 159–186.
- Jorissen, F.J. (1987) The distribution of benthic foraminifera in the Adriatic Sea. *Marine Micropaleontology*, *12*, 21–48.
- Jorissen, F.J., de Stigter, H.C. & Widmark, J.G. (1995) A conceptual model explaining benthic foraminiferal microhabitats. *Marine Micropaleontology*, 26, 3–15.
- Jorissen, F.J., Fontanier, C. & Thomas, E. (2007) Paleoceanographical proxies based on deep-sea benthic foraminiferal assemblage characteristics. In: Hillaire-Marcel, C. & De Vernal, A. (Eds.) *Proxies in Late Cenozoic paleoceanography*. Amsterdam: Elsevier Science, 864 pp.
- Jorissen, F.J. & Whittling, I. (1999) Ecological evidence from livedead comparisons of benthic foraminiferal faunas off Cape Blanc (Northwest Africa). *Palaeogeography, Palaeoclimatology, Palaeoecology, 149*, 151–170.
- Juva, K., Flögel, S., Karstensen, J., Linke, P. & Dullo, W.-C. (2020) Tidal dynamics control on cold-water coral growth: a high-resolution multivariable study on Eastern Atlantic cold-water coral sites. *Frontiers in Marine Science*, 7, 1–23.
- Kazanidis, G., Henry, L.-A., Roberts, J.M. & Witte, U.F.M. (2016) Biodiversity of *Spongosorites coralliophaga* (Stephens, 1915) on coral rubble at two contrasting cold-water coral reef settings. *Coral Reefs*, 35, 193–208.
- Kenyon, N.H., Akhmetzhanov, A.M., Wheeler, A.J., van Weering, T.C.E., de Haas, H. & Ivanov, M.K. (2003) Giant carbonate mud mounds in the southern Rockall Trough. *Marine Geology*, 195, 5–30.
- Kleiven, H.F., Hall, I.R., McCave, I.N., Knorr, G. & Jansen, E. (2011) Coupled deep-water flow and climate variability in the middle Pleistocene North Atlantic. *Geology*, 39, 343–346.
- Koho, K.A., García, R., de Stigter, H.C., Epping, E., Koning, E., Kouwenhoven, T.J. & van der Zwaan, G.J. (2008) Sedimentary labile organic carbon and pore water redox control on species distribution of benthic foraminifera: a case study from Lisbon-Setúbal Canyon (southern Portugal). *Progress in Oceanography*, 79, 55–82.
- Le Guilloux, E., Olu, K., Bourillet, J.F., Savoye, B., Iglésias, S.P. & Sibuet, M. (2009) First observations of deep-sea coral reefs along the Angola margin. *Deep Sea Research Part II: Topical Studies in Oceanography*, 56, 2394–2403.

251

- Lim, A., Huvenne, V.A.I., Vertino, A., Spezzaferri, S. & Wheeler, A.J. (2018) New insights on coral mound development from groundtruthed high-resolution ROV-mounted multibeam imaging. *Marine Geology*, 403, 225–237.
- Lim, A., Wheeler, A.J. & Arnaubec, A. (2017) High-resolution facies zonation within a cold-water coral mound: the case of the Piddington Mound, Porcupine Seabight, NE Atlantic. *Marine Geology*, 390, 120–130.
- Lindberg, B. & Mienert, J. (2005) Postglacial carbonate production by cold-water corals on the Norwegian Shelf and their role in the global carbonate budget. *Geology*, 33(7), 537–540.
- Linke, P. & Lutze, G.F. (1993) Microhabitat preferences of benthic foraminifera—a static concept or a dynamic adaptation to optimize food acquisition? *Marine Micropaleontology*, 20, 215–234.
- Linley, T.D., Lavaleye, M., Maiorano, P., Bergman, M., Capezzuto, F., Cousins, N.J., D'Onghia, G., Duineveld, G., Shields, M.A., Sion, L., Tursi, A. & Priede, I.G. (2015) Effects of cold-water corals on fish diversity and density (European continental margin: Arctic, NE Atlantic and Mediterranean Sea): data from three baited lander systems. *Deep Sea Research Part II: Topical Studies in Oceanography*, 145, 8–21.
- Lipps, J.H. & Valentine, J.W. (1970) The role of Foraminifera in the trophic structure of marine communities. *Lethaia*, *3*, 279–286.
- Lo Iacono, C., Gràcia, E., Bartolomé, R., Coiras, E., Danobeitia, J. & Acosta Yepes, J. (2012) Habitats of the Chella Bank, Eastern Alboran Sea (Western Mediterranean) (681-690). In: Harris, P.T. & Baker, E.K. (Eds.) Seafloor geomorphology as benthic habitat. London: Elsevier, 936 pp.
- Lo Iacono, C., Gràcia, E., Ranero, C.R., Emelianov, M., Huvenne, V.A.I., Bartolomé, R., Booth-Rea, G., Prades, J., Ambroso, S., Dominguez, C., Grinyó, J., Rubio, E. & Torrent, J. (2014) The West Melilla cold water coral mounds, Eastern Alboran Sea: morphological characterization and environmental context. *Deep Sea Research Part II: Topical Studies in Oceanography*, 99, 316–326.
- López Correa, M., Montagna, P., Joseph, N., Rüggeberg, A., Fietzke, J., Flögel, S.,Dorschel, B., Goldstein, S.L., Wheeler, A. & Freiwald, A. (2012) Preboreal onset of cold-water coral growth beyond the Arctic Circle revealed by coupled radiocarbon and U-series dating and neodymium isotopes. *Quaternary Science Reviews*, 34, 24–43.
- Lunden, J.J., McNicholl, C.G., Sears, C.R., Morrison, C.L. & Cordes, E.E. (2014) Acute survivorship of the deep-sea coral *Lophelia pertusa* from the Gulf of Mexico under acidification, warming, and deoxygenation. *Frontiers in Marine Science*, 1, 1–12.
- Lutze, G.F. & Coulbourn, W.T. (1984) Recent benthic foraminifera from the continental margin of Northwest Africa: community structure and distribution. *Marine Micropaleontology*, 8, 361–401.
- Lutze, G.F. & Thiel, H. (1989) Epibenthic foraminifera from elevated microhabitats; *Cibicidoides wuellerstorfi* and *Planulina ariminen*sis. Journal of Foraminiferal Research, 19, 153–158.
- Mackensen, A., Schmiedl, G., Harloff, J. & Giese, M. (1995) Deep-sea foraminifera in the South Atlantic Ocean: ecology and assemblage generation. *Micropaleontology*, 41, 342–358.
- Maier, S.R., Kutti, T., Bannister, R.J., van Breugel, P., van Rijswijk, P. & van Oevelen, D. (2019) Survival under conditions of variable food availability: resource utilization and storage in the cold-water coral *Lophelia pertusa. Limnology and Oceanography*, 64, 1651–1671.
- Mangini, A., Godoy, J.M., Godoy, M.L., Kowsmann, R., Santos, G.M., Ruckelshausen, M., Schroeder-Ritzrau, A. & Wacker, L. (2010) Deep sea corals off Brazil verify a poorly ventilated Southern Pacific Ocean during H2, H1 and the Younger Dryas. *Earth and Planetary Science Letters*, 293, 269–276.

- Margreth, S., Gennari, G., Rüggeberg, A., Comas, M.C., Pinheiro, L.M. & Spezzaferri, S. (2011) Growth and demise of cold-water coral ecosystems on mud volcanoes in the West Alboran Sea: the messages from the planktonic and benthic foraminifera. *Marine Geology*, 282, 26–39.
- Margreth, S., Rüggeberg, A. & Spezzaferri, S. (2009) Benthic foraminifera as bioindicator for cold-water coral reef ecosystems along the Irish margin. *Deep Sea Research Part I: Oceanographic Research Papers*, 56, 2216–2234.
- Martins, V., Pereira, E., Figueira, R., Oliveira, T., Simon, A., Terroso, D., Ramalho, J., Silva, L., Ferreira, C., Geraldes, M., Duleba, W., Rocha, F. & Rodrigues, M. (2019) Impact of eutrophication on benthic foraminifera in Sepetiba Bay (Rio de Janeiro State, SE Brazil). *Journal of Sedimentary Environments*, 4, 480–500.
- Matos, L., Mienis, F., Wienberg, C., Frank, N., Kwiatkowski, C., Groeneveld, J., Thil, F., Abrantes, F., Cunha, M.R. & Hebbeln, D. (2015) Interglacial occurrence of cold-water corals off Cape Lookout (NW Atlantic): first evidence of the Gulf Stream influence. *Deep Sea Research Part I: Oceanographic Research Papers*, 105, 158–170.
- Matos, L., Wienberg, C., Titschack, J., Schmiedl, G., Frank, N., Abrantes, F., Cunha, M.R. & Hebbeln, D. (2017) Coral mound development at the Campeche cold-water coral province, southern Gulf of Mexico: implications of Antarctic Intermediate Water increased influence during interglacials. *Marine Geology*, 392, 53–65.
- Mccave, I.N. (2008) Size sorting during transport and deposition of fine sediments: sortable silt and flow speed (121-142). In: Rebesco, M. & Camerlenghi, A. (Eds.) *Developments in Sedimentology*, 60, 663 pp.
- McCave, I.N. & Hall, I.R. (2006) Size sorting in marine muds: processes, pitfalls, and prospects for paleoflow-speed proxies. *Geochemistry*, *Geophysics, Geosystems*, 7, Q10N05.
- McCave, I.N., Manighetti, B. & Robinson, S.G. (1995) Sortable silt and fine sediment size/composition slicing: parameters for palaeocurrent speed and palaeoceanography. *Paleoceanography*, 10, 593–610.
- McCave, I.N., Thornalley, D.J.R. & Hall, I.R. (2017) Relation of sortable silt grain-size to deep-sea current speeds: calibration of the 'Mud Current Meter'. *Deep Sea Research Part I: Oceanographic Research Papers*, 127, 1–12.
- Messing, C., Reed, J., Brooke, S. & Ross, S. (2008) Deep-water coral reefs of the United States. In: Riegl, B.M. & Dodge, R.E. (Eds.) *Coral reefs of the USA*. Dordrecht: Springer, pp. 767–791.
- Mienis, F., de Stigter, H.C., de Haas, H. & van Weering, T.C.E. (2009) Near-bed particle deposition and resuspension in a cold-water coral mound area at the Southwest Rockall Trough margin, NE Atlantic. *Deep Sea Research Part I: Oceanographic Research Papers*, 56, 1026–1038.
- Mienis, F., de Stigter, H.C., White, M., Duineveld, G., de Haas, H. & van Weering, T.C.E. (2007) Hydrodynamic controls on cold-water coral growth and carbonate-mound development at the SW and SE Rockall Trough Margin, NE Atlantic Ocean. *Deep Sea Research Part I: Oceanographic Research Papers*, 54, 1655–1674.
- Mienis, F., Duineveld, G.C.A., Davies, A.J., Lavaleye, M.M.S., Ross, S.W., Seim, H., Bane, J., van Haren, H., Bergman, M.J.N., de Haas, H., Brooke, S. & van Weering, T.C.E. (2014) Cold-water coral growth under extreme environmental conditions, the Cape Lookout area, NW Atlantic. *Biogeosciences*, 11, 2543–2560.
- Mienis, F., Duineveld, G.C.A., Davies, A.J., Ross, S.W., Seim, H., Bane, J. & van Weering, T.C.E. (2012) The influence of near-bed

hydrodynamic conditions on cold-water corals in the Viosca Knoll area, Gulf of Mexico. *Deep Sea Research Part I: Oceanographic Research Papers*, 60, 32–45.

- Mohn, C., Rengstorf, A., White, M., Duineveld, G., Mienis, F., Soetaert, K. & Grehan, A. (2014) Linking benthic hydrodynamics and coldwater coral occurrences: a high-resolution model study at three coldwater coral provinces in the NE Atlantic. *Progress in Oceanography*, *122*, 92–104.
- Mojtahid, M., Jorissen, F., Lansard, B., Fontanier, C., Bombled, B. & Rabouille, C. (2009) Spatial distribution of live benthic foraminifera in the Rhône prodelta: faunal response to a continental– marine organic matter gradient. *Marine Micropaleontology*, 70, 177–200.
- Mojtahid, M., Jorissen, F. & Pearson, T. (2008) Comparison of benthic foraminiferal and macrofaunal responses to organic pollution in the Firth of Clyde (Scotland). *Marine Pollution Bulletin*, 56, 42–76.
- Morigi, C., Sabbatini, A., Vitale, G., Pancotti, I., Gooday, A.J., Duineveld, G.C.A., de Stigter, H.C., Danovaro, R. & Negri, A. (2012) Foraminiferal biodiversity associated with cold-water coral carbonate mounds and open slope of SE Rockall Bank (Irish continental margin—NE Atlantic). *Deep Sea Research Part I: Oceanographic Research Papers*, 59, 54–71.
- Mortensen, P.B., Hovland, M., Brattegard, T. & Farestveit, R. (1995) Deep water bioherms of the scleractinian coral *Lophelia pertusa* (L.) at 64° n on the Norwegian shelf: structure and associated megafauna. *Sarsia*, 80, 145–158.
- Mortensen, P.B., Hovland, T., Fosså, J.H. & Furevik, D.M. (2001) Distribution, abundance and size of *Lophelia pertusa* coral reefs in mid-Norway in relation to seabed characteristics. *Journal of the Marine Biological Association of the United Kingdom*, 81, 581–597.
- Murray, F., de Clippele, L.H., Hiley, A., Wicks, L., Roberts, J.M. & Hennige, S. (2019) Multiple feeding strategies observed in the coldwater coral Lophelia pertusa. Journal of the Marine Biological Association of the United Kingdom, 99, 1281–1283.
- Murray, J.W. (2006) *Ecology and applications of benthic foraminifera*. Cambridge: Cambridge University Press, 440 pp.
- Naumann, M.S., Orejas, C. & Ferrier-Pagès, C. (2014) Speciesspecific physiological response by the cold-water corals *Lophelia pertusa* and *Madrepora oculata* to variations within their natural temperature range. *Deep Sea Research Part II: Topical Studies in Oceanography*, 99, 36–41.
- Nomaki, H., Heinz, P., Nakatsuka, T., Shimanaga, M. & Kitazato, H. (2005) Species-specific ingestion of organic carbon by deep-sea benthic foraminifera and meiobenthos: in situ tracer experiments. *Limnology and Oceanography*, 50, 134–146.
- Ohga, T. & Kitazato, H. (1997) Seasonal changes in bathyal foraminiferal populations in response to the flux of organic matter (Sagami Bay, Japan). *Terra Nova*, *9*, 33–37.
- Orejas, C., Gori, A., Lo Iacono, C., Puig, P., Gili, J.-M. & Dale, M. (2009) Cold-water corals in the Cap de Creus canyon, northwestern Mediterranean: spatial distribution, density and anthropogenic impact. *Marine Ecology Progress Series*, 397, 37–51.
- Palomino, D., Vázquez, J.-T., Ercilla, G., Alonso, B., López-González, N. & Díaz-Del-río, V. (2011) Interaction between seabed morphology and water masses around the seamounts on the Motril Marginal Plateau (Alboran Sea, Western Mediterranean). *Geo-Marine Letters*, 31, 465–479.
- Prazeres, M., Martinez-Colon, M. & Hallock, P. (2019) Foraminifera as bioindicators of water quality: the FoRAM Index revisited. *Environmental Pollution*, 257, 113612.

- Puig, P. & Gili, J.-M. (2019) 27 Submarine canyons in the Mediterranean: a shelter for cold-water corals. In: Orejas, C. & Jiménez, C. (Eds.) Mediterranean cold-water corals: past, present and future: understanding the deep-sea realms of coral. Cham: Springer International Publishing, Switzerland. 569 pp.
- Purser, A., Ontrup, J., Schoening, T., Thomsen, L., Tong, R., Unnithan, V. & Nattkemper, T.W. (2013) Microhabitat and shrimp abundance within a Norwegian cold-water coral ecosystem. *Biogeosciences*, 10, 5779–5791.
- Raddatz, J., Rüggeberg, A., Liebetrau, V., Foubert, A., Hathorne, E., Fietzke, J., Eisenhauer, A. & Dullo, W.-C. (2014) Environmental boundary conditions of cold-water coral mound growth over the last 3 million years in the Porcupine Seabight, Northeast Atlantic. *Deep Sea Research Part II: Topical Studies in Oceanography*, 99, 227–236.
- Raddatz, J., Titschack, J., Frank, N., Freiwald, A., Conforti, A., Osborne, A., Skornitzke, S., Stiller, W., Rüggeberg, A., Voigt, S., Albuquerque, A.L.S., Vertino, A., Schröder-Ritzrau, A. & Bahr, A. (2020) *Solenosmilia variabilis*-bearing cold-water coral mounds off Brazil. *Coral Reefs*, 39, 69–83.
- Ramos, A., Sanz, J.L., Ramil, F., Agudo, L.M. & Presas-Navarro, C. (2017) The giant cold-water coral mounds barrier off Mauritania. In: Ramos, A., Ramil, F. & Sanz, J.L. (Eds.) *Deep-sea ecosystems* off Mauritania: research of marine biodiversity and habitats in the Northwest African margin. Dordrecht: Springer Netherlands, 659 pp.
- Reed, J. (2002) Deep-water *Oculina* coral reefs of Florida: biology, impacts, and management. *Hydrobiologia*, 471, 43–55.
- Raddatz, J., Rüggeberg, A., Margreth, S., Dullo, W.-C. & IODP Exp. 307 International Scientific Party. (2011) Paleoenvironmental reconstruction of Challenger Mound initiation in the Porcupine Seabight. *NE Atlantic. Marine Geology*, 282, 79–90.
- Remia, A. & Taviani, M. (2005) Shallow-buried Pleistocene Madreporadominated coral mounds on a muddy continental slope, Tuscan Archipelago, NE Tyrrhenian Sea. Facies, 50, 419–425.
- Reolid, M., Reolid, J., Bunzel, D., Kaminski, M.A. & Betzler, C. (2018) Recent Arborescent Dendrophryid Foraminifera Found On Upper Pleistocene Cold-water Corals from the Inner Sea of the Maldives. *Journal of Foraminiferal Research*, 48, 53–61.
- Reolid, J., Reolid, M., Betzler, C., Lindhorst, S., Wiesner, M. & Lahajnar, N. (2017) Upper Pleistocene cold-water corals from the Inner Sea of the Maldives: taphonomy and environment. *Facies*, 63.
- Rice, A.L., Billett, D.S.M., Thurston, M.H. & Lampitt, R.S. (1991) The Institute of Oceanographic Sciences Biology Programme in the porcupine seabight: background and general introduction. *Journal* of the Marine Biological Association of the United Kingdom, 71, 281–310.
- Roberts, J.M., Wheeler, A.J. & Freiwald, A. (2006) Reefs of the deep: the biology and geology of cold-water coral ecosystems. *Science*, *312*, 543–547.
- Roberts, J.M., Wheeler, A.J., Freiwald, A. & Cairns, S. (2009). Coldwater corals. Cambridge: Cambridge University Press, 334 pp.
- Robinson, L.F., Adkins, J.F., Frank, N., Gagnon, A.C., Prouty, N.G., Brendan Roark, E. & De Flierdt, T.V. (2014) The geochemistry of deep-sea coral skeletons: a review of vital effects and applications for palaeoceanography. *Deep Sea Research Part II: Topical Studies* in Oceanography, 99, 184–198.
- Ross, S. & Nizinski, M. (2007) State of deep coral ecosystems in the US southeast region: Cape Hatteras to southeastern Florida. In: Lumsden, S.E., Hourigan, T.F., Bruckner, A.W. & Dorr, G. (Eds.)

*The state of deep coral ecosystems of the United States.* NOAA Technical Memorandum CRCP-3. Silver Spring, MD, 365 pp.

- Rosso, A., Vertino, A., Di Geronimo, I., Sanfilippo, R., Sciuto, F., Di Geronimo, R., Violanti, R., Corselli, C., Taviani, M., Mastrototaro, F. & Tursi, A. (2010) Hard- and soft-bottom thanatofacies from the Santa Maria di Leuca deepwater coral province, Mediterranean. *Deep-Sea Research II*, *57*, 360–379.
- Rüggeberg, A., Dorschel, B., Dullo, W.-C. & Hebbeln, D. (2005).
  Sedimentary patterns in the vicinity of a carbonate mound in the Hovland Mound Province, northern Porcupine Seabight (536-569).
  In: Freiwald, A. & Roberts, J.M. (Eds.) *Cold-water corals and eco*systems. Berlin Heidelberg: SpringerVerlag, 1243 pp.
- Rüggeberg, A., Dullo, C., Dorschel, B. & Hebbeln, D. (2007) Environmental changes and growth history of a cold-water carbonate mound (Propeller Mound, Porcupine Seabight). *International Journal of Earth Sciences*, 96, 57–72.
- Rüggeberg, A., Flögel, S., Dullo, W.-C., Hissmann, K. & Freiwald, A. (2011) Water mass characteristics and sill dynamics in a subpolar cold-water coral reef setting at Stjernsund, northern Norway. *Marine Geology*, 282, 5–12.
- Rüggeberg, A., Spezzaferri, S., Stalder, C. & Margreth, S. (2015). Coldwater coral reefs along the European continental margin: the role of foraminifera. In: Spezzaferri, S., Rüggeberg, A. & Stalder, C. (Eds.) *Atlas of benthic Foraminifera from cold-water coral reefs*. Special Publication/Cushman Foundation For Foraminiferal Research, 44, 176 pp.
- Savini, A., Vertino, A., Marchese, F., Beuck, L. & Freiwald, A. (2014) Mapping cold-water coral habitats at different scales within the Northern Ionian Sea (Central Mediterranean): an assessment of coral coverage and associated vulnerability. *PLoS One*, 9, e87108.
- Schmiedl, G., de Bovée, F., Buscail, R., Charriere, B., Hemleben, C., Medernach, L. & Picon, P. (2000) Trophic control of benthic foraminiferal abundance and microhabitat in the bathyal Gulf of Lions, western Mediterranean Sea. *Marine Micropaleontology*, 40, 167–188.
- Schönfeld, J. (1997) The impact of the Mediterranean Outflow Water (MOW) on benthic foraminiferal assemblages and surface sediments at the southern Portuguese continental margin. *Marine Micropaleontology*, 29, 211–236.
- Schönfeld, J. (2002a). Recent benthic foraminiferal assemblages in deep high-energy environments from the Gulf of Cadiz (Spain). *Marine Micropaleontology*, 44, 141–162.
- Schönfeld, J. (2002b) A new benthic foraminiferal proxy for nearbottom current velocities in the Gulf of Cadiz, northeastern Atlantic Ocean. *Deep Sea Research Part I: Oceanographic Research Papers*, 49, 1853–1875.
- Schönfeld, J., Dullo, W.-C., Pfannkuche, O., Freiwald, A., Rüggeberg, A., Schmidt, S. & Weston, J. (2011) Recent benthic foraminiferal assemblages from cold-water coral mounds in the Porcupine Seabight. *Facies*, 57, 187–2013.
- Sen Gupta, B.K. & Machain-Castillo, M.L. (1993) Benthic foraminifera in oxygen-poor habitats. *Marine Micropaleontology*, 20, 183–201.
- Smeulders, G.G.B., Koho, K.A., de Stigter, H.C., Mienis, F., de Haas, H. & van Weering, T.C.E. (2014) Cold-water coral habitats of Rockall and Porcupine Bank, NE Atlantic Ocean: sedimentary facies and benthic foraminiferal assemblages. *Deep Sea Research Part II: Topical Studies in Oceanography*, 99, 270–285.
- Smith, P.B. (1964) Recent foraminifera off Central America. Ecology of benthic species. USGS Professional Paper, 492B, 1–55.

- Sneli, J.-A. (2014) Nasjonal Marin Verneplan, Skarnsundet i Nord-Trøndelag - Rapport om Marin Fauna. Trondheim: NTNU, Institute of Biology.
- Spezzaferri, S., Rüggeberg, A., Stalder, C. & Margreth, S. (2013) Benthic foraminifer assemblages from Norwegian cold-water coral reefs. *Journal of Foraminiferal Research*, 43, 21–39.
- Spezzaferri, S., Rüggeberg, A., Stalder, C. & Margreth, S. (2015). Benthic foraminiferal assemblages from cold-water coral ecosystems. In: Spezzaferri, S., Rüggeberg, A. & Stalder, C. (Eds.) Atlas of benthic Foraminifera from cold-water coral reefs. Special Publication/ Cushman Foundation For Foraminiferal Research, 44, 176 pp.
- Stalder, C. (2015) Benthic foraminifera, a key to unravel cold-water coral reef and mound evolution through time and space. PhD Thesis, University of Fribourg, 258 pp.
- Stalder, C., el Kateb, A., Vertino, A., Rüggeberg, A., Camozzi, O., Pirkenseer, C.M., Spangenberg, J.E., Hajdas, I., van Rooij, D. & Spezzaferri, S. (2018) Large-scale paleoceanographic variations in the western Mediterranean Sea during the last 34,000 years: from enhanced cold-water coral growth to declining mounds. *Marine Micropaleontology*, 143, 46–62.
- Stalder, C., Spezzaferri, S., Rüggeberg, A., Pirkenseer, C. & Gennari, G. (2014) Late Weichselian deglaciation and early Holocene development of a cold-water coral reef along the Lopphavet shelf (Northern Norway) recorded by benthic foraminifera and ostracoda. *Deep Sea Research Part II: Topical Studies in Oceanography*, 99, 249–269.
- Stalder, C., Vertino, A., Rosso, A., Ruggeberg, A., Pirkenseer, C., Spangenberg, J.E., Spezzaferri, S., Camozzi, O., Rappo, S. & Hajdas, I. (2015) Microfossils, a key to unravel cold-water carbonate mound evolution through time: evidence from the Eastern Alboran Sea. *PLoS One*, 10, e0140223.
- Steinmann, L., Baques, M., Wenau, S., Schwenk, T., Spiess, V., Piola, A.R., Bozzano, G., Violante, R. & Kasten, S. (2020) Discovery of a giant cold-water coral mound province along the northern Argentine margin and its link to the regional Contourite Depositional System and oceanographic setting. *Marine Geology*, 427, 106223.
- Suhr, S.B., Pond, D.W., Gooday, A.J. & Smith, C.R. (2003) Selective feeding by benthic foraminifera on phytodetritus on the western Antarctic Peninsula shelf: evidence from fatty acid biomarker analysis. *Marine Ecology Progress Series*, 262, 153–162.
- Sun, X., Corliss, B.H., Brown, C.W. & Showers, W.J. (2006) The effect of primary productivity and seasonality on the distribution of deepsea benthic foraminifera in the North Atlantic. *Deep Sea Research Part I: Oceanographic Research Papers*, 53, 28–47.
- Tamborrino, L., Wienberg, C., Tizschack, J., Witersteller, P., Mienis, F., Schroder-Ritzrau, A., Freiwald, A., Orejas, C., Dullo, W.-C., Haberkem, J. & Hebbeln, D. (2019) Mid-Holocene extinction of cold-water corals on the Namibian Shelf steered by the Benguela oxygen minimum zone. *Geology*, 47(12), 1185–1188.
- Taviani, M., Angeletti, L., Canese, S., Cannas, R., Cardone, F., Cau, A., Cau, A.B., Follesa, M.C., Marchese, F., Montagna, P. & Tessarolo, C. (2015) The "Sardinian cold-water coral province" in the context of the Mediterranean coral ecosystems. *Deep Sea Research Part II: Topical Studies in Oceanography*, 145, 61–78.
- Taviani, M., Freiwald, A. & Zibrowius, H. (2005) Deep coral growth in the Mediterranean Sea: an overview. In: Freiwald, A.R. & Roberts, J.M. (Eds.) *Cold-water corals and ecosystems*. Berlin Heidelberg: SpringerVerlag, 1243 pp.
- Taviani, M., Vertino, A., López Correa, M., Savini, A., Mol, B., Remia, A., Montagna, P., Angeletti, L., Zibrowius, H., Alves, T., Salomidi,

M., Ritt, B. & Henry, P. (2011) Pleistocene to recent scleractinian deep-water corals and coral facies in the Eastern Mediterranean. *Facies*, *57*, 579–603.

- Thiem, Ø., Ravagnan, E., Fosså, J.H. & Berntsen, J. (2006) Food supply mechanisms for cold-water corals along a continental shelf edge. *Journal of Marine Systems*, 60, 207–219.
- Thierens, M., Browning, E., Pirlet, H., Loutre, M.F., Dorschel, B., Huvenne, V.A.I., Titschack, J., Colin, C., Foubert, A. & Wheeler, A.J. (2013) Cold-water coral carbonate mounds as unique palaeoarchives: the Plio-Pleistocene Challenger Mound record (NE Atlantic). *Quaternary Science Reviews*, 73, 14–30.
- Titschack, J., Fink, H.G., Baum, D., Wienberg, C., Hebbeln, D. & Freiwald, A. (2016) Mediterranean cold-water corals – an important regional carbonate factory? *The Depositional Record*, 2, 74–96.
- Titschack, J., Thierens, M., Dorschel, B., Schulbert, C., Freiwald, A., Kano, A., Takashima, C., Kawagoe, N. & Li, X. (2009) Carbonate budget of a cold-water coral mound (Challenger Mound, IODP Exp. 307). *Marine Geology*, 259, 36–46.
- Toucanne, S., Jouet, G., Ducassou, E., Bassetti, M.-A., Dennielou, B., Angue Minto'o, C.M., Lahmi, M., Touyet, N., Charlier, K., Lericolais, G. & Mulder, T. (2012) A 130,000-year record of Levantine Intermediate Water flow variability in the Corsica Trough, western Mediterranean Sea. *Quaternary Science Reviews*, 33, 55–73.
- Tracey, D.M., Rowden, A.A., Mackay, K.A. & Compton, T. (2011) Habitat-forming cold-water corals show affinity for seamounts in the New Zealand region. *Marine Ecology Progress Series*, 430, 1–22.
- Uthicke, S., Thompson, A. & Schaffelke, B. (2010) Effectiveness of benthic foraminiferal and coral assemblages as water quality indicators on inshore reefs of the Great Barrier Reef, Australia. *Coral Reefs*, 29, 209–225.
- van Aken, H.M. & Becker, G. (1996) Hydrography and through-flow in the north-eastern North Atlantic Ocean: the NANSEN project. *Progress in Oceanography*, 38, 297–346.
- van der Land, C., Eisele, M., Mienis, F., Haas, H., Hebbeln, D., Reijmer, J. & van Weering, T. (2013) Carbonate mound development in contrasting settings on the Irish margin. *Deep Sea Research Part II: Topical Studies in Oceanography*, 99, 297–306.
- van Engeland, T., Godø, O.R., Johnsen, E., Duineveld, G.C.A. & van Oevelen, D. (2019) Cabled ocean observatory data reveal food supply mechanisms to a cold-water coral reef. *Progress in Oceanography*, 172, 51–64.
- van Oevelen, D., Duineveld, G., Lavaleye, M., Furu, M., Soetaert, K. & Heip, C.H.R. (2009) The cold-water coral community as a hot spot for carbon cycling on continental margins: a food-web analysis from Rockall Bank (northeast Atlantic). *Limnology and Oceanography*, 54, 1829–1844.
- van Weering, T.C.E., de Haas, H., de Stigter, H.C., Lykke-Andersen, H. & Kouvaev, I. (2003) Structure and development of giant carbonate mounds at the SW and SE Rockall Trough margins, NE Atlantic Ocean. *Marine Geology*, 198, 67–81.
- Vertino, A., Savini, A., Rosso, A., di Geronimo, I., Mastrototaro, F., Sanfilippo, R., Gay, G. & Etiope, G. (2010) Benthic habitat characterization and distribution from two representative sites of the deepwater SML Coral Province (Mediterranean). *Deep Sea Research Part II: Topical Studies in Oceanography*, 57, 380–396.
- Vertino, A., Spezzaferri, S., Rüggeberg, A., Stalder, C., Wheeler, A.J. & Scientific Party (2015) An overview on cold-water coral ecosystems and facies. In: Spezzaferri, S., Rüggeberg, A. & Stalder, C. (Eds.)

Atlas of benthic foraminifera from cold-water coral reefs. Special Publication/Cushman Foundation for Foraminiferal Research, 44, 176 pp.

- Wang, H., Lo Iacono, C., Wienberg, C., Titschack, J. & Hebbeln, D. (2019) Cold-water coral mounds in the southern Alboran Sea (western Mediterranean Sea): internal waves as an important driver for mound formation since the last deglaciation. *Marine Geology*, 412, 1–18.
- Waskowska, A. & Kaminski, M.A. (2019) Pleistocene epilithic foraminifera from the Arctic Ocean. *PeerJ*, 7, e7207.
- Wehrmann, L.M., Knab, N.J., Pirlet, H., Unnithan, V., Wild, C. & Ferdelman, T.G. (2009) Carbon mineralization and carbonate preservation in modern cold-water coral reef sediments on the Norwegian shelf. *Biogeosciences*, 6, 663–680.
- Weinelt, M., Kuhnt, W., Sarnthein, M., Altenbach, A., Costello, O., Erlenkeuser, H., Pflaumann, U., Simstich, J., Struck, U., Thies, A., Trauth, M.H. & Vogelsang, E. (2001). Paleoceanographic proxies in the Northern North Atlantic (319-352). In: Schafer, P., Ritzrau, W., Schluter, M. & Thiede, J. (Eds.) *The Northern North Atlantic: a changing environment*. Berlin: Springer, 491 pp.
- Weston, J.F. (1985) Comparison between recent benchic foraminiferal faunas of the Porcupine Seabight and western approaches continental slope. *Journal of Micropalaeontoly*, 4, 165–183.
- Wheeler, A.J., Beyer, A., Freiwald, A., de Haas, H., Huvenne, V.A.I., Kozachenko, M., Olu-Le Roy, K. & Opderbecke, J. (2007) Morphology and environment of Cold-water coral carbonate mounds on the NW European margin. *International Journal of Earth Sciences*, 96(1), 37–56.
- Wheeler, A.J., Kozachenko, M., Henry, L.-A., Foubert, A., de Haas, H., Huvenne, V.A.I., Masson, D.G. & Olu, K. (2011) The Moira Mounds, small Cold-water coral banks in the Porcupine Seabight, NE Atlantic: Part A—an early stage growth phase for future coral carbonate mounds? *Marine Geology*, 282(1–2), 53–64.
- White, M. (2007) Benthic dynamics at the carbonate mound regions of the Porcupine Sea Bight continental margin. *International Journal of Earth Sciences*, *96*(1), 1–9.
- White, M. & Dorschel, B. (2010) The importance of the permanent thermocline to the cold water coral carbonate mound distribution in the NE Atlantic. *Earth and Planetary Science Letters*, 296, 395–402.
- White, M., Mohn, C., de Stigter, H. & Mottram, G. (2005). Deep-water coral development as a function of hydrodynamics and surface productivity around the submarine banks of the Rockall Trough, NE Atlantic (503-514). In: Freiwald, A. & Roberts, J.M. (EDs). *Cold-water corals and ecosystems*. Berlin Heidelberg: Springer-Verlag, 1243 pp.
- White, M., Roberts, J.M. & van Weering, T.C.E. (2007) Do bottomintensified diurnal tidal currents shape the alignment of carbonate mounds in the NE Atlantic? *Geo-Marine Letters*, 27(6), 391–397.
- Wienberg, C., Beuck, L., Heidkamp, S., Hebbeln, D., Freiwald, A., Pfannkuche, O. & Monteys, X. (2008) Franken Mound: facies and biocoenoses on a newly-discovered "carbonate mound" on the western Rockall Bank, NE Atlantic. *Facies*, 54(1), 1–24.
- Wienberg, C., Titschack, J., Freiwald, A., Frank, N., Lundälv, T., Taviani, M., Beuck, L., Schröder-Ritzrau, A., Krengel, T. & Hebbeln, D. (2018) The giant Mauritanian cold-water coral mound province: oxygen control on coral mound formation. *Quaternary Science Reviews*, 185, 135–152.
- Wienberg, C. & Titschak, J. (2015). Framework-forming scleractinian cold-water corals through space and time: a Late Quaternary North

Atlantic perspective. In: Rossi, S., Bramanti, I., Gori, A., & Orejay, C. (Eds.) *Marine animal forests*. Switzerland: Springer, 1000 pp.

- Wild, C., Mayr, C., Wehrmann, L., Schöttner, S., Naumann, M., Hoffmann, F. & Rapp, H.T. (2008) Organic matter release by cold water corals and its implication for fauna–microbe interaction. *Marine Ecology Progress Series*, 372, 67–75.
- Wild, C., Wehrmann, L.M., Mayr, C., Schöttner, S.I., Allers, E. & Lundälv, T. (2009) Microbial degradation of cold-water coralderived organic matter: potential implication for organic C cycling in the water column above Tisler Reef. *Aquatic Biology*, 7, 71–80.
- Wisshak, M. & Rüggeberg, A. (2006) Colonisation and bioerosion of experimental substrates by benthic foraminifera from euphotic to aphotic depths (Kosterfjord, SW-Sweden). *Facies*, 52, 1–17.

### SUPPORTING INFORMATION

Additional supporting information may be found online in the Supporting Information section.

**How to cite this article:** Fentimen R, Schmiedl G, Rüggeberg A, Foubert A. Benthic foraminiferal faunas associated with cold-water coral environments in the North Atlantic realm. *Depositional Rec*. 2021;7:223–255. <u>https://doi.org/10.1002/dep2.149</u>