

Radical Cation Salts of Tetramethyltetrathiafulvalene (TM-TTF) and Tetramethyltetraselenafulvalene (TM-TSF) with Chlorocyananilate-Based Anions

Suchithra Ashoka Sahadevan, Alexandre Abhervé, Noemi Monni, Pascale Auban-Senzier, Hengbo Cui, Reizo Kato, Maria Laura Mercuri, Narcis Avarvari

▶ To cite this version:

Suchithra Ashoka Sahadevan, Alexandre Abhervé, Noemi Monni, Pascale Auban-Senzier, Hengbo Cui, et al.. Radical Cation Salts of Tetramethyltetrathiafulvalene (TM-TTF) and Tetramethyltetraselena-fulvalene (TM-TSF) with Chlorocyananilate-Based Anions. Crystal Growth & Design, 2020, 20 (10), pp.6777-6786. 10.1021/acs.cgd.0c00873. hal-03030836

HAL Id: hal-03030836 https://univ-angers.hal.science/hal-03030836

Submitted on 30 Nov 2020

HAL is a multi-disciplinary open access archive for the deposit and dissemination of scientific research documents, whether they are published or not. The documents may come from teaching and research institutions in France or abroad, or from public or private research centers.

L'archive ouverte pluridisciplinaire **HAL**, est destinée au dépôt et à la diffusion de documents scientifiques de niveau recherche, publiés ou non, émanant des établissements d'enseignement et de recherche français ou étrangers, des laboratoires publics ou privés.

Radical Cation Salts of Tetramethyl-tetrathiafulvalene (TM-TTF) and Tetramethyl-tetraselenafulvalene (TM-TSF) with Chlorocyananilate-based Anions

Suchithra Ashoka Sahadevan, ^{a,b} Alexandre Abhervé, ^a Noemi Monni, ^b Pascale Auban-Senzier, ^c Hengbo Cui, ^d Reizo Kato, ^d Maria Laura Mercuri* ^b and Narcis Avarvari* ^a

- a. MOLTECH-Anjou, UMR 6200, CNRS, UNIV Angers, 2 bd Lavoisier, 49045 Angers, Cedex, France. E-mail: <u>nar-cis.avarvari@univ-angers.fr</u>
- b. Dipartimento di Scienze Chimiche e Geologiche, Università degli Studi di Cagliari, S.S. 554–Bivio per Sestu, I09042 Monserrato, Cagliari, Italy. E-mail: mercuri@unica.it
- c. Laboratoire de Physique des Solides, Université Paris-Saclay CNRS UMR 8502, 91405 Orsay, France
- d. Condensed Molecular Materials Laboratory, RIKEN, 2-1 Hirosawa, Wako, Saitama 351-0198, Japan

KEYWORDS. TM-TTF, TM-TSF, anilate, chlorocyananilate, electrocrystallization, molecular conductors

ABSTRACT: Electrocrystallization of tetramethyl-tetrathiafulvalene (TM-TTF) and tetramethyl-tetraselenafulvalene (TM-TSF) with chlorocyananilate monoanion or/and tris(chlorocyananilato)ferrate(III) in THF/DCM solvent mixtures yielded a salt formulated as [TM-TTF]₄[K(HClCNAn)₄] (1) with the former, and π-d hybrid systems, formulated as [TM-TTF]₅[Fe(ClCNAn)₃]•(CH₂Cl₂)₂ (2) and [TM-TSF]₃[Fe(ClCNAn)₃]•(CH₂Cl₂)_{0.5}(H₂O)_{2.5} (3), respectively, with the later. Compound 1 shows segregation of TM-TTF donor molecules and K(HClCNAn)₄ anionic clusters in the *bc* plane. The donor molecules are present as mixed-valence dimers and show β' packing arrangement. Compounds 2 and 3 consist of hybrid organic/inorganic structures with no segregation of [Fe(ClCNAn)₃]³⁻ anionic complexes and organic TM-TTF/TM-TSF donors. In the structure of compound 3, TM-TSF dimers are trapped between anilate units of metal complexes of opposite chirality. Furthermore, tetrameric donor motifs and crystallization solvent molecules complete the structure. Single-crystal conductivity measurements on compounds 1-2 show semiconducting behavior with room-temperature conductivity values of 5×10^{-5} S cm⁻¹ and 2×10^{-4} 10 S cm⁻¹ and activation energies of 1960 K and 1900 K, respectively. Under high pressure, compound 2 remains semiconductor, yet its room-temperature conductivity value strongly increases up to 0.2 S cm⁻¹ at 9.8 GPa.

1. INTRODUCTION

Molecular conductors have attracted special interest in material chemistry since the discovery of the first purely organic metallic conductor with TTF-TCNQ (tetrathiafulvalene-tetracyanoquinodimethane) charge transfer salt and superconductivity behavior in the [TM-TSF]₂[X] (TM-TSF = tetramethyl-tetraselenafulvalene, X = PF₆, AsF₆, SbF₆, ClO₄, etc.) series. ¹⁻⁴ Subsequently, the closely related donor TM-TTF (tetramethyl-tetrathiafulvalene) was investigated in the [TM-TTF]₂X (X = ClO₄, PF₆, AsF₆,...) series, to investigate the role of the chalcogen atom in the crystal structures and transport properties of the corresponding compounds. ⁵⁻⁹ Thereafter, many other molecular conductors based on TTF and TSF derivatives have been studied, focusing on their transport properties (from metals to superconductors). ¹⁰⁻¹⁵ The functionalization of TTF moiety gives the possibility to tune the electronic properties of the donor molecules, promotes additional intermolecular interactions in the solid state and ultimately determines the physical properties of the molecular materials. ¹⁶⁻¹⁸

Furthermore, by combining delocalized π -electrons with localized d-electrons, hybrid organic-inorganic π -d systems have been widely explored as a straightforward strategy to design multifunctional materials, where different physical properties coexist in the same crystal lattice. A plethora of anions, ranging from simple mononuclear complexes like $[MX_4]^n$ ($M = Fe^{III}$, Cr^{III} , Cu^{II} ; $X = CI^{III}$).

, Br) to bimetallic layered coordination polymers, have been used in combination with TTF derivatives to provide magnetic conductors, such as (BEDT-TTF)₄[(H₃O)Fe(C₂O₄)₃]·PhCN (BEDT-TTF = bis(ethylenedithio)-tetrathiafulvalene, $C_2O_4^{2^-}$ = oxalate), the first molecular paramagnetic superconductor, ²¹ κ -(BETS)₂[FeBr₄] (BETS = bis(ethylenedithio)tetraselenafulvalene), the first molecular antiferromagnetic superconductor, ^{22,23} and (BEDT-TTF)₃[MnCr(C₂O₄)₃], the first molecular ferromagnetic metal. ²⁴

More often, it is generally observed that donor-anion stoichiometric ratio of 2:1 along with partially oxidised/mixed-valence oxidation state on donor molecules, yields high electrical conductivity. However, radical cation salts with different donor: anion stoichiometric ratios, showing interesting conducting properties, are reported, such as $(TMTSF)_5[Cu(dcdmp)_2]_4$, with a 5:4 donor: anion ratio, having an electrical conductivity σ_{RT} of 134 S cm⁻¹. 10

Among the anions used so far, ²⁵⁻²⁸ 3,6-disubstituted-2,5-dihydroxy-1,4-benzoquinone, also known as anilates, ²⁹ have attracted interest in the molecular conductors field thanks to their redox behavior and their versatility in changing the substituents (halogens, cyano, thiophene, etc.) ^{30,31} at the 3,6 positions of the anilato moiety, which can give rise to different intermolecular interactions. ³²⁻³⁶ Additionally, anilate derivatives are interesting building blocks for the design of various multifunctional materials showing luminescence, ³⁷⁻⁴⁰ magnetism or/and conductivity. ⁴¹⁻⁴⁵ Pioneer work with anilates, used as anions in charge transfer salts based on TTF derivatives, yielded organic conductors and Mott insulators by diffusing cyananilic acid with TM-TTF and BEDT-TTF, respectively. ⁴⁶⁻⁴⁸

Recently, some of us have reported on purely organic and hybrid organic/inorganic compounds based on anilate derivatives with BEDT-TTF. 33,34,36 Accordingly, radical cation salts based on BEDT-TTF with chlorocyananilate (HClCNAn) and chloranilate (HCl₂An), formulated as (BEDT-TTF)₂(HClCNAn) and (BEDT-TTF)(HCl₂An), respectively, contain mixed-valence oxidation state donors and show semiconducting behavior. In addition, magnetic conductors were obtained by combining BEDT-TTF with [Fe(X₂An)]³⁻ (X = Cl or Cl/CN), giving rise to π -d hybrid systems with different donor-anion stoichiometric ratios such as 3:1, 6:1, 4:1. 5:2, etc. 33,34

In this work, the asymmetric chlorocyananilate ligand and its tris(chlorocyananilato)ferrate(III) complex have been used as counter ions in electrocrystallization experiments with TM-TTF or/and TM-TSF (Chart 1), affording radical cation salts formulated as [TM-TTF]₄[K(HClCNAn)₄] (1), [TM-TTF]₅[Fe(ClCNAn)₃]·(CH₂Cl₂)₂ (2) and [TM-TSF]₃[Fe(ClCNAn)₃]·(CH₂Cl₂)_{0.5}(H₂O)_{2.5} (3). The latter represents the first example of radical cation salts based on TM-TSF and anilate derivatives. The thorough structural characterization of compounds 1-3, with a special emphasis on the intermolecular interactions, along with their transport properties are discussed herein.

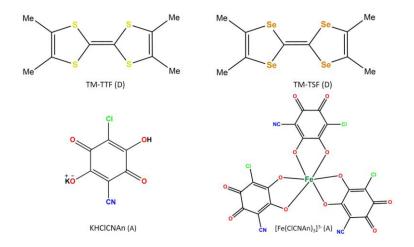


Chart 1. Structure of donors (D) and anions (A) used in this work.

2. EXPERIMENTAL SECTION

2.1 Materials and Methods

KHClCNAn and (PPh₄)[Fe(ClCNAn)₃] was prepared according to the procedure described in literature. ³¹ TM-TTF and TM-TSF were commercially purchased. Crystals were obtained by using the electrocrystallization technique.

2.2 Synthetic Procedures

[TM-TTF]₄[K(HClCNAn)₄] (1). TM-TTF (0.0115 mmol) and KHClCNAn (0.0345 mmol) were dissolved in 2:1 THF/DCM solvent mixtures (7 mL each) and placed in the anodic and cathodic chambers of an H-cell respectively. Single crystals were obtained on the anodic electrode over a period of one week by applying 1 μA current at 20 °C.

[TM-TTF]₅[Fe(ClCNAn)₃]•(CH₂Cl₂)₂ (2). Crystals of compound 2 were grown using similar conditions as 1, except that a (PPh₄)[Fe(ClCNAn)₃] solution (0.0115 mmol) was placed in the cathodic chamber instead of KHClCNAn.

[TM-TSF]₃[Fe(ClCNAn)₃]•(CH₂Cl₂)_{0.5}(H₂O)_{2.5} (3). Crystals of compound 3 were grown using similar conditions as 2, except that a TM-TSF solution (0.0115 mmol) was placed in the anodic chamber instead of TM-TTF.

2.3 Crystallography

Single-crystal X-Ray diffraction measurements were collected on Agilent Supernova diffractometer with Cu K α (λ = 1.54184 Å) at 150 K. Single crystals of **1-3** were mounted on a glass fiber loop using a viscous hydrocarbon oil to coat the crystal and then transferred directly to the cold nitrogen stream for data collection. The structures were solved by direct methods with the SIR97 program and refined against all F^2 values with the SHELXL-97 program using the WinGX graphical user interface. All non-hydrogen atoms were refined anisotropically and hydrogen atoms were placed in calculated positions and refined isotropically with a riding model. The structure of compound **3** was refined as a two-component twin. The program SQUEEZE from PLATON was used for **2** to calculate the potential solvent-accessible void volume. It has indicated a total void space of 867 Å³ and 339 electrons/cell. This corresponds to two molecules of dichloromethane (DCM) that have been inserted in the empirical formula. A summary of crystal-lographic data and structure refinement are listed in Table 1.

Table 1. Crystallographic data of compounds 1-3.

| | 1 | 2 | 3 |
|---------------------------------|---|-------------------------------------|--|
| Empirical formula | C ₆₈ H ₅₂ Cl ₄ KN ₄ O ₁₆ S ₁₆ | $C_{73}H_{64}Cl_7FeN_3O_{12}S_{20}$ | $C_{51.50}H_{42}Cl_4FeN_3O_{14.50}Se_{12}$ |
| Fw | 1874.99 | 2120.47 | 2080.05 |
| Crystal color | black | black | black |
| Crystal size (mm ³) | 0.08*0.06*0.03 | 0.22*0.03*0.02 | 0.18*0.11*0.04 |
| Temperature (K) | 150 | 150 | 290 |
| Wavelength (Å) | 1.54184 | 1.54184 | 1.54184 |
| Crystal system, Z | Triclinic, 1 | Monoclinic, 4 | Monoclinic, 4 |
| Space group | P-1 | C2/c | $P2_1/n$ |
| a (Å) | 12.5420(5) | 23.9176(11) | 11.544(5) |
| b (Å) | 13.0121(6) | 19.6509(10) | 22.884(5) |
| c (Å) | 13.6523(7) | 18.3141(9) | 25.978(5) |
| α | 112.978(4) | 90 | 90 |

| 105.478(4) | 97.168(4) | 95.474(5) |
|--------------|---|--|
| 97.397(4) | 90 | 90 |
| 1907.51(17) | 8540.4(7) | 6831(4) |
| 1.632 | 1.649 | 2.022 |
| 6.584 | 8.517 | 11.040 |
| 3.750-73.449 | 2.920-73.646 | 2.578-74.352 |
| 14322 | 17357 | 15243 |
| 7364 | 8305 | 15243 |
| 5816 | 5420 | 12116 |
| 547/17 | 507/19 | 802/26 |
| | | |
| 0.0451 | 0.0661 | 0.0705 |
| 0.0834 | 0.0909 | 0.0880 |
| 0.2137 | 0.2738 | 0.2660 |
| 1.088 | 0.999 | 1.038 |
| | 97.397(4) 1907.51(17) 1.632 6.584 3.750-73.449 14322 7364 5816 547/17 0.0451 0.0834 0.2137 | 97.397(4) 90 1907.51(17) 8540.4(7) 1.632 1.649 6.584 8.517 3.750-73.449 2.920-73.646 14322 17357 7364 8305 5816 5420 547/17 507/19 0.0451 0.0661 0.0834 0.0909 0.2137 0.2738 |

 ${}^{a}R1(F) = \Sigma ||F_0| - |F_C||/\Sigma ||F_0||$; ${}^{b}wR2(F^2) = [\Sigma w(F_0^2 - F_C^2)^2/\Sigma wF_0^4]^{1/2}$; ${}^{c}S(F^2) = [\Sigma w(F_0^2 - F_C^2)^2/(n + r - p)]^{1/2}$.

2.4 Single-Crystal Conductivity Measurements

Resistivity measurements were carried out on different single crystals of compounds 1 and 2 with the two contacts methods in the temperature range of 300-150 K. Measurements were performed on prismatic-shaped single crystals of compound 1, and on needle-shaped single crystals of compound 2. For compound 1, two-probe DC measurements were performed under vacuum, applying a constant voltage of 1.5 V and measuring the current using a Keithley 6487 Picoammeter / Voltage Source. Low temperature was provided by a home-made cryostat equipped with a 4 K pulse-tube using a cernox in good thermal contact with the samples as thermometer. For compound 2, a modified Diamond Anvil Cell (DAC) four-probe DC resistivity measurement technique was used for the high pressure measurements. Electrical contacts were obtained attaching four 10 μ m gold wires and gold paint on a single crystal size of $0.13 \times 0.03 \times 0.02$ mm³. The sample was encapsulated with a mixture of epoxy and alumina. A diamond anvil with culet size of 0.7 mm and tension annealed stainless steel SUS301 was used. Daphne Oil 7373 was used as the pressure transmitting medium. The pressure was determined by the shift of ruby fluorescence R1 lines at room temperature.

3. RESULTS AND DISCUSSION

3.1 Synthetic Procedures

Electrocrystallization of TM-TTF and TM-TSF donors with potassium salt of monoprotonated chlorocyananilate (KHClCNAn) or/and tris(chlorocyananilato)ferrate(III) complex $(PPh_4)_3[Fe(ClCNAn)_3]$, in a THF/DCM mixture, yielded the radical cation salts $[TM-TTF]_4[K(HClCNAn)_4]$ (1), $[TM-TTF]_5[Fe(ClCNAn)_3]\cdot(CH_2Cl_2)_2$ (2) and $[TM-TSF]_3[Fe(ClCNAn)_3]\cdot(CH_2Cl_2)_{0.5}(H_2O)_{2.5}$ (3). The same experimental conditions were used except for the donor-anion stoichiometric ratios (1:3 for 1 and 1:1 for 2 and 3, see Table 1). Attempts to electrocrystallize TM-TSF with KHClCNAn were unsuccessful so far.

Table 2. Precursors and synthetic conditions used for compounds 1-3.

| | Experimental conditions: Solvent: THF/DCM; Current: 1μA | | |
|---|---|---|--------------------|
| Donors (D)/ Anions (A) | TM-TTF | TM-TSF | D:A ratios used |
| KHClCNAn | [TM-TTF] ₄ [K(HClCNAn) ₄] (1) | - | 1:3 |
| [Fe(ClCNAn) ₃] ³ | [TM-TTF] ₅ [Fe(ClCNAn) ₃]·(CH ₂ Cl ₂) ₂ (2) | $[TM-TSF]_{3}[Fe(ClCNAn)_{3}] \cdot (CH_{2}Cl_{2})_{0.5}(H_{2}O)_{2.5}$ (3) | 1:1 |
| | | | |

3.2 Solid-State Structures

Single-crystal X-ray studies show that compound **1** crystallizes in the triclinic P-1 space group, with two independent TM-TTF donor molecules (A and B), two HClCNAn anions and half potassium cation K^+ in the asymmetric unit, leading to the formula $[TM-TTF]_4[K(HClCNAn)_4]$ (Figure 1).

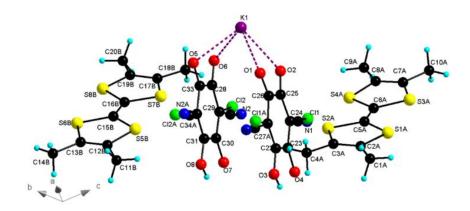


Figure 1. Asymmetric unit in the crystal structure of compound **1**.

In the crystal packing, there is segregation between TM-TTF donor molecules and K(HClCNAn)₄ anionic clusters in the *bc* plane, where columns of donors alternate with columns of anions (Figure 2a). The central C=C and internal C=S bond lengths of the TM-TTF molecules indicate mixed valence oxidation state for donors. The charge is estimated by using two methods: i) bond length differences by tentatively applying the same empirical formula as for BEDT-TTF salts, $Q = 6.347-7.4638 \cdot \delta^{49,50}$ and ii) bond distances ratio Q = -15.55 + 20.42 (a/b)^{51,52} (Table 3).

Table 3. Estimated charge calculation on TM-TTF donors in compound 1 by using average bond distances.

| Me Me | | A | В |
|-------|---|----------|----------|
| | a | 1.380(7) | 1.387(8) |
| | b | 1.732(6) | 1.713(6) |
| /\ | | 1.733(6) | 1.708(6) |
| | | 1.734(6) | 1.711(6) |
| | | 1.734(6) | 1.718(6) |
| Y | С | 1.757(7) | 1.743(7) |
| a | | 1.745(6) | 1.742(7) |

| | | 1.759(7) | 1.702(9) |
|--|---|-----------|-----------|
| | | 1.752(6) | 1.746(9) |
| | d | 1.337(11) | 1.334(12) |
| | | 1.325(11) | 1.340(15) |
| $\delta = (b+c)-(a+d)$ $Q = 6.347-7.4638 \cdot \delta^{49,50}$ | δ | 0.775 | 0.721 |
| $Q = 6.347 - 7.4638 \cdot \delta^{49,50}$ | Q | 0.56 | 0.96 |
| r=a/b | r | 0.796 | 0.810 |
| $Q=-15.55+20.42r^{51,52}$ | Q | 0.7 | 0.99 |

The organic donor layers are formed by alternated slipped dimers AA and BB in the bc plane, with short intermolecular S···S contacts (less than the sum of van der Waal radii 3.65 Å), favoring β ' packing (Figure 2b, Figure S1-S2, ESI). Along the stack, the donor molecules are arranged in ···AABB··· repeating units.

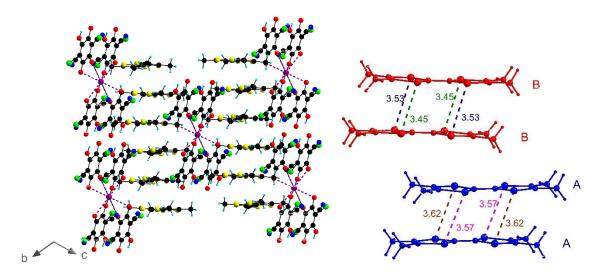


Figure 2. View of the crystal structure of compound **1** along *a* (left). Short S···S contacts (Å) between AA and BB dimer molecules shorter than sum of van der Waal radii (3.65): S1A-S4A 3.57; S2A-S3A 3.62; S5B-S8B 3.45; S6B-S7B 3.53 (right).

In the HClCNAn⁻ anions, Cl and CN groups occupy the same atomic positions with occupancy factors of 0.5 as commonly found in ClCNAn-based structures. 34,38,39 There are three types of C-O bond distances observed in the anilate ligand: C-O bond distances between 1.220(6)- 1.248(9) Å indicating the presence of C=O bonds, slightly longer C-O distances (1.302(1) Å and 1.312(8) Å) indicating C-OH bonds and two other C-O bond distances between 1.260(8)-1.288(11) Å with an intermediate value between C-OH and C-O⁻ (Table S1). The K⁺ ion is surrounded by four HClCNAn⁻ anions and is coordinated through eight O atoms, forming a cubic geometry, unlike the nine-coordinated tri-capped trigonal prismatic coordination geometry formed through O, Cl and N atoms observed in the precursor KHClCNAn molecule (Figure 3). Furthermore, in comparison with the crystal structure of the precursor, K⁺····Cl and K⁺····N-C contacts are absent, while K⁺···O distances range between 2.746(4) Å – 2.878(6) Å, giving rise to slightly distorted cubic geometry. Two HClCNAn⁻ molecules on each side of the central K⁺ cation are arranged in face-to-face manner forming π - π interactions between the benzoquinoid rings and further engaged in strong intra/intermolecular hydrogen bonding interactions (O-H···O-C) (Figure 3).



Figure 3. Structure of K(HClCNAn)₄ anionic cluster, highlighting the slightly distorted cubic geometry of central K⁺ cation and intra/inter hydrogen bonding interactions (Å) in blue (C_{23} - O_4 ··· H_4 - O_3 2.19; C_{30} - O_7 ··· H_8 - O_8 2.18) and pink (C_{30} - O_7 ··· H_3 - O_3 2.02; C_{23} - O_4 ··· H_8 - O_8 2.03) respectively.

In addition, anion-donor interactions are present through hydrogen bonding between the methyl groups of TM-TTF donors and chloro or nitrogen atoms of the anilate substituents (C-H····Cl/CN) and C=O/O groups of anilates (C-H····O) (Figure 4, Table S2, ESI). Furthermore, S····Cl/CN are also observed between S atoms of TM-TTF and Cl and CN substituents from the anilate ligand (Table S3, ESI).

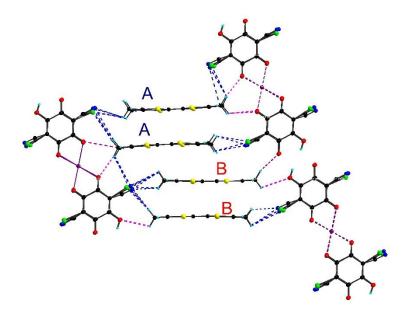


Figure 4. Interactions between donor molecules and $K(HClCNAn)_4$ anions. O···H and Cl/N···H (d < 4 Å) are represented in pink and blue, respectively.

Compound 2 crystallizes in the monoclinic C2/c space group with half molecule of anionic ferrate complex and two and half independent molecules of TM-TTF organic donors A, B and C, respectively (Figure S3, ESI). The SQUEEZE program has been used and two molecules of DCM have been integrated, leading to the formula $[TM-TTF]_5[Fe(CICNAn)_3]\cdot (CH_2Cl_2)_2$.

The inorganic layers consist of tris(chlorocyananilate) Fe^{III} complex, formed by three bidentate ClCNAn²⁻ ligands chelated to Fe^{III} resulting in a octahedral geometry. Chloro and cyano substituents in the anilate ligands are distributed over two positions as in **1**. In the crystal structure, the anionic complexes are present as both Λ and Δ enantiomers, with shortest intermolecular Fe···Fe distances of *ca.* 12.819(1) Å (Figure S4-S6). Fe-O bond distances are 2.025(5), 2.045(4) and 2.047(5) Å. In the anilate ligand, terminal C-O bond distances are found in the 1.207(10)-1.231(12) Å range, while two of the C-O bonds involving O atoms coordinated to Fe^{III}

are slightly longer (1.264(7)-1.269(10) Å). However the third one is shorter (1.234(8) Å) because of the partial double bond character (Table S4). 31,35

The formula indicates a total charge of +3 for five TM-TTF donor molecules. The C=C and C-S bond distances of TM-TTF (Table S5) suggest different oxidation states for donors A, B and C, with donor C bearing a more positive charge than A and B. However, a more precise charge assignment on each TM-TTF based on the $Q = 6.347-7.4638 \cdot \delta$ formula^{49,50} is difficult to attain because of the somehow large esd values on the C=C bonds.

The crystal packing is uncommon, with no segregation of organic donors and inorganic anionic complexes (Figure 5a). Columns of metal complexes run along *a* and *c* axes, surrounded by dimers of AA, BB and C donor molecules in the *ac* plane (Figure 5b, Figure S5).

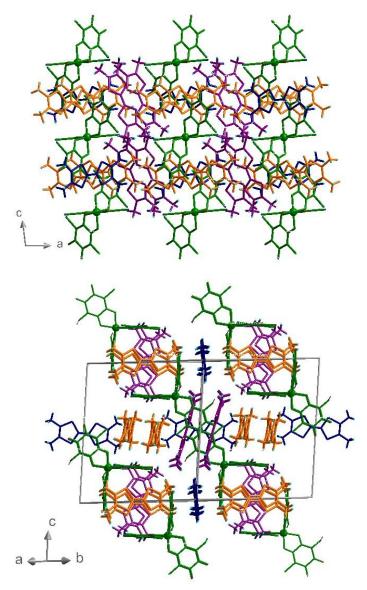


Figure 5. Crystal packing of compound **2**. Metal complexes and A-C donor molecules are coloured in green, purple, orange and blue respectively.

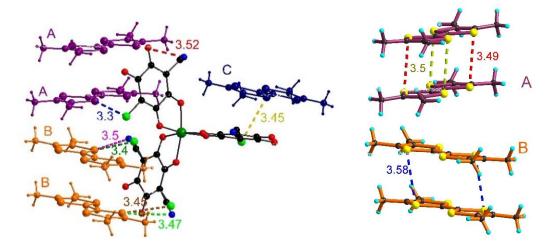


Figure 6. Intermolecular S····Cl/N interactions. S_{2A} - N_1 3.52, S_{1A} - Cl_1 3.30, S_{7B} - Cl_3 3.4, S_{7B} - N_3 3.5, S_{8B} - Cl_3 3.47 S_{8B} - N_3 3.45 Å (left). Short S···S contacts in AA and BB dimers. S_{1A} - S_{4A} 3.50, S_{2A} - S_{3A} 3.49, S_{5B} - S_{8B} 3.58 Å. Metal complexes and A-C donor molecules are coloured in green, purple, orange and blue respectively (right).

AA and BB dimers are arranged in edge to face manner with two ClCNAn²⁻ ligands and C molecules are arranged in face to face manner with one ClCNAn²⁻ ligand (Figure 6, Figure S5). This peculiar arrangement favors various intermolecular donor-anion interactions between S atoms from A, B and C donor molecules and the chloro/cyano substituents from the anilate ligands $(S \cdots Cl/N)$. Moreover, intermolecular hydrogen bonds are also observed between terminal methyl group of TM-TTF and chloro/cyano substituents $(C-H \cdots Cl/N)$ and $C=O/O^-$ groups of anilate. Dimers of AA and BB donors are arranged almost orthogonal to each other.

Compound 3 crystallizes in the monoclinic $P2_1/n$ space group. The asymmetric unit consists of one $[Fe(ClCNAn)_3]^{3-}$ anionic complex and three TM-TSF donor molecules, indicated as A-C, along with crystallization solvent molecules (half molecules of dichloromethane and five water molecules with 0.5 occupancy), giving the formula $[TM-TSF]_3[Fe(ClCNAn)_3] \cdot (CH_2Cl_2)_{0.5}(H_2O)_{2.5}$ (Figure S7).

The crystal structure consists of TM-TSF donor molecules and $[Fe(ClCNAn)_3]^{3-}$ anionic complexes with no donor-anion segregation (Figure 7). Like in compound **2**, the inorganic layer is formed by octahedral $[Fe(ClCNAn)_3]^{3-}$ complexes with alternated Λ and Δ enantiomers. The shortest intermolecular $Fe\cdots Fe$ distances is 11.530(4) Å and corresponds to the distance between metals of opposite chirality (Figure S8). Fe-O bond distances range between 1.991(10)-2.043(11) Å (Table S6). In the anilate ligand, C-O bond distances ranging between 1.192(20)-1.233(27) Å correspond to the terminal C=O bond, while C-O bonds in the vicinity of Fe^{III} are slightly longer, 1.272(19)-1.292(16) Å (Table S6), as seen in previously reported metal complexes.³⁴

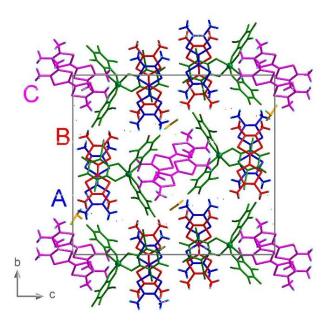


Figure 7. View of the crystal structure of compound 3 along *a*. Metal complexes and A-C donors are indicated in green, blue, red and pink respectively.

Taking into account the stoichiometry 3:1 of the salt, it can be deduced that each TM-TSF donor possesses a +1 charge, a more precise assignment by considering the C=C and C-Se bond distances (Table S7) being too inaccurate because of the lower quality of the structure.

In the crystal packing, slightly slipped metal complexes of Λ and Δ enantiomers run along the b and c axes, with two opposite enantiomers separated by dimers of C molecules in the bc plane, while the other donors form B-A-A-B tetramers. Water and dichloromethane solvent molecules are arranged between donors and anion molecules (Figure 8).

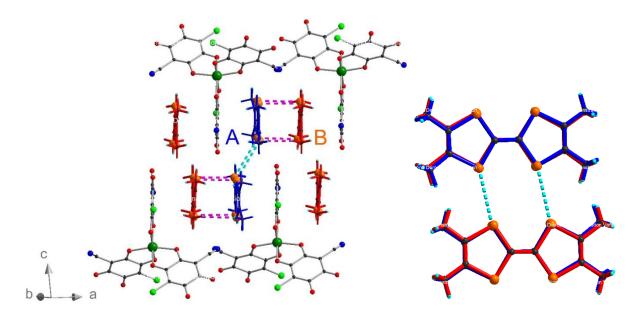


Figure 8. Intramolecular Se···Se contacts (Å) less that van der Waal radii (4 Å) in BAAB tetramers (left). Se_{2A}-Se_{4A} 3.88, Se_{2A}-Se_{2B} 3.36, Se_{4A}-Se_{4B} 3.39, Se_{1A}-Se_{1B} 3.57, Se_{3A}-Se_{3B} 3.58 Å. Front view of BAAB tetramer showing good overlap beteen donors (right). A-B donors are indicated in blue and red respectively.

CC dimers are arranged in face-to-face manner showing strong Se···Se contacts (3.677(2) and 3.702(2) Å), shorter than the sum of van der Waals radii of two Se atoms (4 Å). These dimers interact laterally with anions through several interactions such as Se···Cl (3.444(5) Å), Se···N (3.382(19) Å) and Se···O (3.290(15) Å) (Figure 9). A similar arrangement is seen in [BEDT-TTF]₃[Fe(Cl₂An)₃]·3CH₂Cl₂·H₂O.³⁴

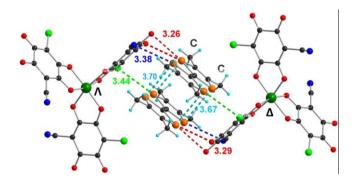


Figure 9. Intermolecular interactions between CC dimers surrounded by metal complexes of opposite chirality in compound **3** are highlighted. Se···Se, O···Se, Cl···Se, N···Se contacts are represented in cyan, red, green and blue, respectively. Se_{2C}-Se_{3C} 3.67, Se_{1C}-Se_{4C} 3.70, Se_{3C}-O₃ 3.29, Se_{3C}-O₄ 3.26, Se_{1C}-N₁ 3.38, Se_{2C}-Cl₁ 3.44.

In addition, several intermolecular hydrogen bond interactions are observed in the crystal packing between i) solvent and terminal methyl group of donor molecules (Cl···H-C; O···H-C); ii) solvent and C=O/O $^{-}$ and chloro/cyano substituents from anion (Cl···H-C; N···H-C; O···H-C); iii) donor-anion interactions (N···H-C; O···H-C) (<3 Å) (Figure S9-S10, Table S8, ESI).

3.3 Single-Crystal Conductivity

The conducting properties of compounds 1 and 2 could be investigated thanks to single crystal resistivity measurements. Unfortunately, crystals of compound 3 were too small for such measurements. However, when considering the full oxidation state of TM-TSF donors and their dimerization, it can be safely inferred that compound 3 should be at most a very poor semiconductor. Ambient pressure temperature dependent resistivity measurements show that both compounds 1 and 2 are semiconductors with room temperatures conductivities of ca. 5×10^{-5} S cm⁻¹ for 1 and 2×10^{-4} S cm⁻¹ for 2 (Figure 10 and S11). Activation energies (E_a) of ca. 1960 K (0.169 eV) and 1900 K (0.163 eV) have been calculated for 1 and 2, respectively.

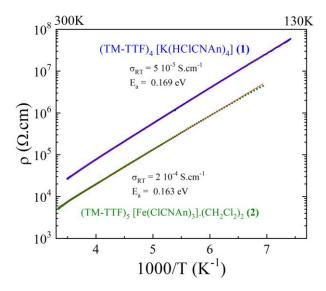


Figure 10. Temperature dependent single crystal electrical resistivity of compounds 1 and 2. The red lines are the linear fit giving the activation energy E_a from the law $\rho = \rho_0 exp(E_a/T)$.

A constant increase of the conductivity value under pressure is observed for compound 2, yet it keeps its semiconducting character (Figure 11 and S12). At a pressure as high as 9.8 GPa, its room temperature conductivity value reaches 0.2 S cm $^{-1}$, and E_a is 795K.

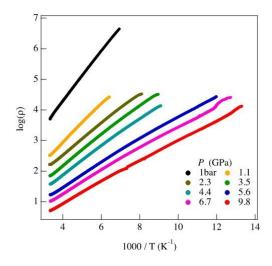


Figure 11. Pressure and temperature dependent single crystal electrical resistivity of compound 2.

When considering the lack of donors/anions segregation in the structure of 2, the question whether the anion layer contributes to the conducting properties might arise.

4. CONCLUSIONS

TM-TTF TM-TSF with chlorocyananilate Three novel radical-cation salts based on and

tris(chlorocyananilato)ferrate(III) in THF/DCM solvent mixtures yielded purely organic and hybrid organic/inorganic molecular

conductors, with unusual donor-anion stoichiometric ratios of 4:1, 5:1 and 3:1 for compounds 1-3, respectively. Compound 1 shows

segregation of TM-TTF donors and K(HClCNAn)₄ anionic layers in the bc plane. The organic layers consist of mixed-valence TM-

TTF donors arranged in ... AABB... repeating units and anionic layers formed by K(HClCNAn)₄, where four HClCNAn molecules

are coordinated to a central K⁺ cation yielding a cubic coordination geometry, favouring several intermolecular donor-anion and

hydrogen interactions, Compounds 2 and 3 consist of hybrid organic/inorganic layers with uncommon crystal packing, where no

segregation of [Fe(ClCNAn)₃]³⁻ anionic complexes and TM-TTF/TM-TSF donors is observed. By changing S with Se atoms in the donors while keeping the same experimental conditions (anions and solvents), two different compounds have been obtained with

different D:A stoichiometric ratios of 5:1 and 3:1 for TM-TTF and TM-TSF donors, respectively. Interestingly TM-TTF donors

show mixed valence in compound 2. Crystallization solvent molecules (dichloromethane, DCM and water) lead to various intermo-

lecular interactions with donors and anions in compound 3. Electron transport measurements on compounds 1 and 2 indicate semi-

conducting behaviour, as it could have been expected from the crystal packing. These results pave the way to design a rich variety

of new molecular conductors by combining TTF/TSF-based donors with anilate derivatives. We are currently working on the com-

bination of TM-TSF and TM-TTF donors with other H_2X_2An (X = Cl, Br, I, thiophene, etc.) anilate derivatives for a deep insight of

the role of electron withdrawing/electron donating substituents on the structure/transport properties relationships. Furthermore,

these donors could be combined with other anilate-based complexes $[M(X_2An)_3]^3$; M= Fe, Cr., X= Cl, Br, I, etc.) in order to design

novel multifunctional materials where different physical properties can coexist or interplay.

ASSOCIATED CONTENT

Supporting Information

The Supporting Information is available free of charge on the ACS Publications website.

Additional figures and tables as mentioned in the text (PDF).

Accession Codes

CCDC 2012015 (1), 2012016 (2) and 2012017 (3) contain the supplementary crystallographic data for this paper. These data can be

obtained free of charge via www.ccdc.cam.ac.uk/data_request/cif, or by emailing data_request@ccdc.cam.ac.uk, or by contacting

The Cambridge Crystallographic Data Centre, 12 Union Road, Cambridge CB2 1EZ, UK; fax: +44 1223 336033.

AUTHOR INFORMATION

Corresponding Authors

*E-mail: narcis.avarvari@univ-angers.fr. Phone: (+33)02 41 73 50 84.

*E-mail: mercuri@unica.it. Phone: (+39)0706754486.

ORCID

Suchithra Ashoka Sahadevan: 0000-0001-7335-9549

Alexandre Abhervé: 0000-0002-3883-310X

Maria Laura Mercuri: 0000-0002-4816-427X

13

Notes

There are no conflicts to declare.

ACKNOWLEDGMENTS

This work was supported in France by the CNRS, the Univ. of Angers and the National Agency for Research (ANR, Project 15-CE29-0006-01 ChiraMolCo) (Grant to A.A.). The work in Italy was supported by Fondazione di Sardegna – FDS - Convenzione triennale tra la Fondazione di Sardegna e gli Atenei Sardi, Annualità 2018, "Innovative Nanosized Systems Bearing Supramolecular Functions: Recognition and Sensing" and INSTM. The work in Japan was supported by JSPS KAKENHI (Grants No. 16H06346).

REFERENCES

- ¹ Ferraris, J.; Cowan, D. O.; Walatka, V.; Perlstein, J. H. Electron Transfer in a New Highly Conducting Donor-Acceptor Complex. *J. Am. Chem. Soc.* **1973**, *95*, 948–949.
- ² Bechgaard, K.; Jacobsen, C. S.; Mortensen, K.; Pedersen, H. J.; Thorup, N. The properties of five highly conducting salts: $(TMTSF)_2X$, $X = PF_6$, AsF_6 , SbF_6 , BF_4 and NO_3 , derived from tetramethyltetraselenafulvalene (TMTSF). *Solid State Commun.* **1980**, *33*, 1119–1125.
- ³ Bechgaard, K.; Carneiro, K.; Rasmussen, F. B.; Olsen, M.; Rindorf, G.; Jacobsen, C. S.; Pedersen, H. J.; Scott, J. C. Superconductivity in an organic solid. Synthesis, structure, and conductivity of bis(tetramethyltetraselenafulvalenium) perchlorate, (TMTSF)₂ClO₄. *J. Am. Chem. Soc.* **1981**, *103*, 2440–2442.
- ⁴ Bourbonnais, C.; Jérome, D. Electronic confinement in organic metals. *Science* **1998**, 281, 1155–1156.
- ⁵ Delhaes, P.; Coulon, C.; Amiell, J.; Flandrois, S.; Toreilles, E.; Fabre, J. M.; Giral, L. Physical properties of one dimensional conductors. *Mol. Cryst. Liq. Cryst.* **1979**, *50*, 43–58.
- ⁶ Coulon, C.; Delhaes, P.; Flandrois, S.; Lagnier, R.; Bonjour, E.; Fabre, J. M. A new survey of the physical properties of the (TMTTF)₂X series. Role of the counterion ordering *J. Phys. France*, **1982**, *43*, 1059–1067.
- ⁷ Adachi, T.; Ojima, E.; Kato, K.; Kobayashi, H.; Miyazaki, T.; Tokumoto, M.; Kobayashi, A. Superconducting Transition of (TMTTF)₂PF₆ above 50 kbar [TMTTF = Tetramethyltetrathiafulvalene]. *J. Am. Chem. Soc.* **2000**, *122*, 3238–3239.
- ⁸ Itoi, M.; Kano, M.; Kurita, N.; Hedo, M.; Uwatoko, Y.; Nakamura, T. Pressure-Induced Superconductivity in the Quasi-One-Dimensional Organic Conductor (TMTTF)₂AsF₆. *J. Phys. Soc. Jpn.* **2007**, *76*, 053703-053708.
- ⁹ Dressel, M.; Dumm, M.; Knoblauch, T.; Masino, M. Comprehensive Optical Investigations of Charge Order in Organic Chain Compounds (TMTTF)₂X. *Crystals* **2012**, *2*, 528–578.
- ¹⁰ Santalo, N.; Tarres, J.; Espinosa, E.; Llorca, J.; Molins, E.; Veciana, J.; Rovira, C.; Mays, M.; Yang, S.; Cowan, D. O.; Garrigou-Lagrange, C.; Amiell, J.; Delhaes, P.; Canadell, E. (BTDM-TTF)-TCNQ complex, a new organic metal. *Synth. Met.* **1993**, *56*, 2050–2056.
- ¹¹ Kobayashi, H.; Kobayashi, A.; Sasaki, Y.; Saito, G.; Inokuchi, H. The Crystal Structure of Tetramethyltetraselenafulvalenium Perrhenate, (TMTSF)(ReO₄)(C₂H₃Cl₃)_{0.25}, Bull. Chem. Soc. Jpn. **1983**, 56, 2894–2898.
- 12 Silva, R. A. L.; Santos, I. C.; Gama, V.; Lopes, E. B.; Auban-Senzier, P.; Almeida, M.; Belo, D. Tetrathiafulvalene and Tetramethyltetraselenafulvalene Salts with $[M(dcdmp)_2]$ Anions (M = Au, Cu, and Ni): High Conductivity and Unusual Stoichiometries. *Cryst. Growth Des.* **2019**, *19*, 6493–6502.
- ¹³ Thorn, R. J. A model for electrical conductivity in (TMTSF)₂ClO₄, (TMTSF)₂ReO₄ and related materials. J. Phys. Chem. Solids 1987,

48, 355-361.

- ¹⁴ Williams, J. M.; Ferraro, J. R.; Thorn, R. J.; Carlson, K. D.; Geiger, U.; Wang, H. H.; Kini, A. M.; Whangbo, M. H. In Organic Superconductors: Synthesis, Structure, Properties and Theory; Grimes, R. N., Ed.; Prentice Hall: Englewood Cliffs, NJ, 1992.
- ¹⁵ Ishiguro, T.; Yamaji, K.; Saito, G. Organic Superconductors, Heidelberg, Springer, 1998.
- ¹⁶ Jérome, D.; Schulz, H. J. Organic conductors and superconductors, Adv. Phys. **2002**, 51, 293–479.
- ¹⁷ Inokuchi, H. Organic semiconductors, conductors and superconductors. *Int. Rev. Phys. Chem.* **1989**, 8, 95–124.
- ¹⁸ Fourmigué, M.; Batail, P. Activation of Hydrogen- and Halogen-Bonding Interactions in Tetrathiafulvalene-Based Crystalline Molecular Conductors. *Chem. Rev.* **2004**, *104*, 5379–5418.
- ¹⁹ Coronado, E.; Day, P. Magnetic Molecular Conductors. Chem. Rev. 2004, 104, 5419–5448.
- ²⁰ Gómez-García, C.J.; Coronado, E.; Curreli, S.; Giménez-Saiz, C.; Deplano, P.; Mercuri, M. L.; Pilia, L.; Serpe, A.; Faulmann, C.; Canadell, E. A chirality-induced alpha phase and a novel molecular magnetic metal in the BEDT-TTF/tris(croconate)ferrate(iii) hybrid molecular system. *Chem. Commun.* **2006**, 4931–4933.
- ²¹ Kurmoo, M.; Graham, A. W.; Day, P.; Coles, S. J.; Hursthouse, M. B.; Caulfield, J. L.; Singleton, J.; Pratt, F. L.; Hayes, W.; Ducasse, L.; Guionneau, P. Superconducting and Semiconducting Magnetic Charge Transfer Salts: $(BEDT-TTF)_4AFe(C_2O_4)_3\cdot C_6H_5CN$ (A = H₂O, K, NH₄). *J. Am. Chem. Soc.* **1995**, *117*, 12209–12217.
- Kobayashi, H.; Cui, H.; Kobayashi, A. Organic Metals and Superconductors Based on BETS (BETS = Bis(ethylenedithio)tetraselenafulvalene). *Chem. Rev.* **2004**, *104*, 5265–5288.
- ²³ Fujiwara, H.; Fujiwara, E.; Nakazawa, Y.; Narymbetov, B. Z; Kato, K.; Kobayashi, H.; Kobayashi, A.; Tokumoto, M.; Cassoux, P. A Novel Antiferromagnetic Organic Superconductor κ -(BETS)₂FeBr₄ [Where BETS = Bis(ethylenedithio)tetraselenafulvalene]. *J. Am. Chem. Soc.* **2001**, *123*, 306–314.
- ²⁴ Coronado, E.; Galán-Mascarós, J. R.; Gómez-García, C. J.; Laukhin, V. Coexistence of ferromagnetism and metallic conductivity in a molecule-based layered compound. *Nature* **2000**, *408*, 447–449.
- ²⁵ Yamochi, H.; Tada, C.; Sekizaki, S.; Saito, G.; Kusunoki, M.; Sakaguchi, K.-I. Conductive Radical Cation Salts with Organic Anions of {RO-C[C(CN)₂]₂}. *Mol. Cryst. Liq. Cryst. Sci. Technol., Sect. A* **1996**, 284, 379–390.
- ²⁶ Belo, D.; Morgado, J.; Lopes, E. B.; Santos, I. C.; Rabaca, S.; Duarte, M. T.; Gama, V.; Henriques, R. T.; Almeida, M. Synthesis and Characterisation of Charge Transfer Salts Based on Au(dcdmp)₂, and TTF Type Donors. *Synth. Met.* **1999**, *102*, 1751–1752.
- ²⁷ Seitz, G.; Imming, P. Oxocarbons and pseudooxocarbons *Chem. Rev.* **1992**, 92, 1227–1260.
- ²⁸ Coronado, E.; Curreli, S.; Giménez-Saiz, C.; Gómez-García, C. J.; Deplano, P.; Mercuri, M. L.; Serpe, A.; Pilia, L.; Faulmann, C.; Canadell, E. New BEDT-TTF/[Fe(C_5O_5)₃]³⁻ Hybrid System: Synthesis, Crystal Structure, and Physical Properties of a Chirality-Induced α Phase and a Novel Magnetic Molecular Metal. *Inorg. Chem.* **2007**, *46*, 4446–4457.
- ²⁹ Kitagawa, S.; Kawata, S. Coordination compounds of 1,4-dihydroxybenzoquinone and its homologues. Structures and properties. *Coord. Chem. Rev.* **2002**, 224, 11–34.
- ³⁰ Atzori, M.; Pop, F.; Cauchy, T.; Mercuri, M.; Avarvari, N. Thiophene-benzoquinones: synthesis, crystal structures and preliminary coordination chemistry of derived anilate ligands. *Org. Biomol. Chem.* **2014**, *12*, 8752–8763.
- ³¹ Atzori, M.; Artizzu, F.; Marchiò, L.; Loche, D.; Caneschi, A.; Serpe, A.; Deplano, P.; Avarvari, N.; Mercuri, M. L. Switching-on luminescence in anilate-based molecular materials. *Dalton Trans.* **2015**, *44*, 15786–15802.

- ³² Atzori, M.; Artizzu, F.; Sessini, E.; Marchiò, L.; Loche, D.; Serpe, A.; Deplano, P.; Concas, G.; Pop, F.; Avarvari N.; Mercuri, M. L. Halogen-bonding in a new family of tris(haloanilato)metallate(III) magnetic molecular building blocks. *Dalton Trans.* **2014**, *43*, 7006–7019.
- ³³ Atzori, M.; Pop, F.; Auban-Senzier, P.; Clérac, R.; Canadell, E.; Mercuri, M. L.; Avarvari, N. Complete Series of Chiral Paramagnetic Molecular Conductors Based on Tetramethyl-Bis(ethylenedithio)-Tetrathiafulvalene (TM-BEDT-TTF) and Chloranilate-Bridged Heterobimetallic Honeycomb Layers. *Inorg. Chem.* **2015**, *54*, 3643–3653.
- ³⁴ Sahadevan, S. A.; Abhervé, A.; Monni, N.; Auban-Senzier, P.; Cano, J.; Lloret, F.; Julve, M.; Cui, H.; Kato, R.; Canadell, E.; Mercuri, M. L.; Avarvari, N. Magnetic Molecular Conductors Based on Bis(ethylenedithio)tetrathiafulvalene (BEDT-TTF) and the Tris(chlorocyananilato)ferrate(III) Complex. *Inorg. Chem.* **2019**, *58*, 15359–15370.
- ³⁵ Mercuri, M. L.; Congiu, F.; Concas, G.; Sahadevan, S. A. Recent Advances on Anilato-Based Molecular Materials with Magnetic And/or Conducting Properties. *Magnetochemistry* **2017**, *3*, 17.
- ³⁶ Ashoka Sahadevan, S.; Monni, N.; Abhervé, A.; Auban-Senzier, P.; Canadell, E. Mercuri, M. L.; Avarvari, N. Synthesis and Physical Properties of Purely Organic BEDT-TTF-Based Conductors Containing Hetero-/Homosubstituted Cl/CN-Anilate Derivatives. *Inorg Chem.* **2017**, *56*, 12564-12571.
- ³⁷ Gómez-Claramunt, P.; Benmansour, S.; Hernández-Paredes, A.; Cerezo-Navarrete, C.; Rodríguez-Fernández, C.; Canet-Ferrer, J.; Cantarero, A. and Gómez-García, C. J. Tuning the Structure and Properties of Lanthanoid Coordination Polymers with an Asymmetric Anilato Ligand. *Magnetochemistry* **2018**, *4*, 6.
- ³⁸ Ashoka Sahadevan, S.; Monni, N.; Oggianu, M.; Abhervé, A.; Marongiu, D.; Saba, M.; Mura, A.; Bongiovanni, G.; Mameli, V.; Cannas, C.; Avarvari, N.; Quochi F.; Mercuri, M. L. Heteroleptic NIR-Emitting Yb^{III}/Anilate-Based Neutral Coordination Polymer Nanosheets for Solvent Sensing. *ACS Appl. Nano Mater.* **2020**, *3*, 94–104.
- ³⁹ Ashoka Sahadevan, S.; Monni, N.; Abhervé, A.; Marongiu, D.; Sarritzu, V.; Sestu, N.; Saba, M.; Mura, A.; Bongiovanni, G.; Cannas, C.; Quochi, F.; Avarvari N.; Mercuri, M. L. Nanosheets of Two-Dimensional Neutral Coordination Polymers Based on Near-Infrared-Emitting Lanthanides and a Chlorocyananilate Ligand. *Chem. Mater.* **2018**, *30*, 6575–6586.
- ⁴⁰ Benmansour, S.; Pérez-Herráez, I.; Cerezo-Navarrete, C.; López-Martínez, G.; Martínez Hernándeza, C.; Gómez-García, C. J. Solvent-modulation of the structure and dimensionality in lanthanoid–anilato coordination polymers. *Dalton Trans.* **2018**, *47*, 6729–6741.
- ⁴¹ Ashoka Sahadevan, S.; Abhervé, A.; Monni, N.; Sáenz de Pipaón, C.; Galán-Mascarós, J. R.; Waerenborgh, J. C.; Vieira, B. J. C.; Auban-Senzier, P.; Pillet, S.; Bendeif, E.-E.; Alemany, P.; Canadell, E.; Mercuri, M. L.; Avarvari, N. Conducting Anilate-Based Mixed-Valence Fe(II)Fe(III) Coordination Polymer: Small-Polaron Hopping Model for Oxalate-Type Fe(II)Fe(III) 2D Networks *J. Am. Chem. Soc.* 2018, *140*, 12611–12621.
- ⁴² Abhervé, A.; Clemente-León, M.; Coronado, E.; Gómez-García, C. J.; Verneret, M. One-Dimensional and Two-Dimensional Anilate-Based Magnets with Inserted Spin-Crossover Complexes *Inorg. Chem.* **2014**, *53*, 12014–12026.
- ⁴³ Liu, L.; Degayner, J. A.; Sun, L.; Zee, D. Z.; Harris, T. D. Reversible redox switching of magnetic order and electrical conductivity in a 2D manganese benzoquinoid framework. *Chem. Sci.* **2019**, *10*, 4652–4661.
- ⁴⁴ Atzori, M.; Benmansour, S.; Mínguez-Espallargas, G.; Clemente-León, M.; Abhervé, A.; Gómez-Claramunt, P.; Coronado, E.; Artizzu, F.; Sessini, E.; Deplano, P.; Serpe, A.; Mercuri, M. L.; Gómez-García, C. J. A Family of Layered Chiral Porous Magnets Exhibiting Tunable Ordering Temperatures. *Inorg. Chem.* **2013**, *52*, 10031–10040.
- ⁴⁵ Benmansour, S.; Hernández-Paredes, A.; Gómez-García, C. J. Two Dimensional Magnetic Coordination Polymers Formed by Lanthanoids and Chlorocyananilato. *Magnetochemistry* **2018**, *4*, 58.
- ⁴⁶ Zaman, Md. B.; Morita, Y.; Toyoda, J.; Yamochi, H.; Saito, G.; Yoneyama, N.; Enoki, T.; Nakasuji, K. Charge-Transfer Complex of a New Acceptor Cyananilate with Tetramethyltetrathiafulvalene, (TMTTF)₂HCNAL. *Chem. Lett.* **1997**, *26*, 729–730.

⁴⁷ Zaman, M. B.; Toyoda, J.; Morita, Y.; Nakamura, S.; Yamochi, H.; Saito, G. and Nakasuji, K. Hydrogen-bonded CT-complex of cyananilic acid with OMTTF:(OMTTF)₃(HCNAL)₂ Synth. Met. **1999**, 102, 1691–1692.

⁴⁸ Zaman, M. B.; Toyoda, J.; Morita, Y.; Nakamura, S.; Yamochi, H.; Saito, G.; Nishimura, K.; Yoneyama, N.; Enoki, T.; Nakasuji, K. Preparation of a Mott Insulator Based on a BEDT-TTF Charge Transfer Complex of Hydrogen Cyananilate: α′-(BEDT-TTF)2HCNAL. *J. Mater. Chem.* **2001**, *11*, 2211–2215.

⁴⁹ Guionneau, P.; Kepert, C. J.; Bravic, G.; Chasseau, D.; Truter, M. R.; Kurmoo, M.; Day, P. Determining the charge distribution in BEDT-TTF salts. *Synth. Met.* **1997**, *86*, 1973–1974.

⁵⁰ Turner, S. S.; Pevelen, D. Le.; Day, P.; Prout, K. TTF based charge transfer salts of [Cr(NCS)₄(phen)]—: bulk magnetic order and crystal structures of the TTF, TMTTF (tetramethyltetrathiafulvalene) and TMTSF (tetramethyltetraselenafulvalene) derivatives. *J. Chem. Soc. Dalton Trans.* **2000**, *4*, 2739–2744.

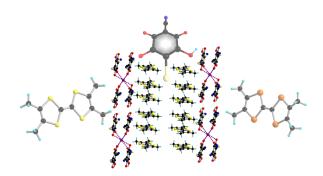
⁵¹ Umland, T. C.; Allie, S.; Kuhlmann, T.; Coppens, P. Relation between geometry and charge transfer in low-dimensional organic salts. *J. Phys. Chem.* **1988**, *92*, 6456–6460.

 $^{^{52}}$ Coronado, E.; Galán-Mascarós, J. R.; Gómez-García, C. J. Charge transfer salts of tetrathiafulvalene derivatives with magnetic iron(III) oxalate complexes: [TTF]₇[Fe(ox)₃]₂·4H₂O, [TTF]₅[Fe₂(ox)₅]·2PhMe·2H₂O and [TMTTF]₄[Fe₂(ox)₅]· PhCN·4H₂O (TMTTF = tetra methyltetrathiafulvalene). *J. Chem. Soc. Dalton Trans.* **2000**, 205–210.

For Table of Contents Use Only

Radical Cation Salts of Tetramethyl-tetrathiafulvalene (TM-TTF) and Tetramethyl-tetraselenafulvalene (TM-TSF) with Chlorocyananilate-based Anions

Suchithra Ashoka Sahadevan, Alexandre Abhervé, Noemi Monni, Pascale Auban-Senzier, Hengbo Cui, Reizo Kato, Maria Laura Mercuri,* and Narcis Avarvari*



Crystalline molecular semiconductors with diverse donor:anion stoichiometry have been prepared by electrocrystallization of TM-TTF and TM-TSF with chlorocyananilate anion and its Fe^{III} anion complex.