

# Non-SVEA models for supercontinuum generation

Hervé Leblond, Philippe Grelu, Dumitru Mihalache

### ▶ To cite this version:

Hervé Leblond, Philippe Grelu, Dumitru Mihalache. Non-SVEA models for supercontinuum generation. 2020. hal-02572727

# HAL Id: hal-02572727 https://univ-angers.hal.science/hal-02572727

Preprint submitted on 13 May 2020

**HAL** is a multi-disciplinary open access archive for the deposit and dissemination of scientific research documents, whether they are published or not. The documents may come from teaching and research institutions in France or abroad, or from public or private research centers. L'archive ouverte pluridisciplinaire **HAL**, est destinée au dépôt et à la diffusion de documents scientifiques de niveau recherche, publiés ou non, émanant des établissements d'enseignement et de recherche français ou étrangers, des laboratoires publics ou privés.

#### Non-SVEA models for supercontinuum generation

#### Hervé Leblond<sup>1</sup>, Philippe Grelu<sup>2</sup>, Dumitru Mihalache<sup>3</sup>

<sup>1</sup>Laboratoire de Photonique d'Angers L $\varphi$ A EA 4464, Université d'Angers, France

<sup>2</sup>Laboratoire Interdisciplinaire Carnot de Bourgogne, UMR 6303 CNRS, Dijon, France

<sup>3</sup>Horia Hulubei National Institute for Physics and Nuclear Engineering, and Academy of Romanian Scientists, Bucharest, Romania



#### 1 The mKdV-sG equation

- 2 Supercontinuum generation
  - Stokes side
  - Self-phase modulation
  - High harmonics generation

#### 3 FCP solitons

- The sG model
- The mKdV model

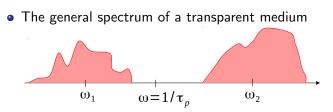


# Introduction

- The shortest laser pulses: a duration of a few optical cycles.
- The slowly varying envelope approximation (SVEA) is not valid any more.
- We look for simplified models accounting for Few-Cycle Pulse propagation



### A transparent medium

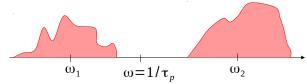


- A simple model: A two-component medium, each component is described by a two-level model
- We assume that the FCP duration  $\tau_p$  is such that  $\omega_1 \ll (1/\tau_p) \ll \omega_2$

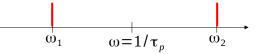


#### A transparent medium

• The general spectrum of a transparent medium



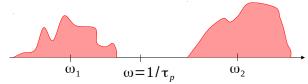
 A simple model: A two-component medium, each component is described by a two-level model



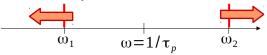
• We assume that the FCP duration  $\tau_p$  is such that  $\omega_1 \ll (1/\tau_p) \ll \omega_2$ 

### A transparent medium

• The general spectrum of a transparent medium

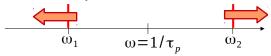


• A simple model: A two-component medium, each component is described by a two-level model



• We assume that the FCP duration  $\tau_p$  is such that  $\omega_1 \ll (1/\tau_p) \ll \omega_2$ 

• A simple model: A two-component medium, each component is described by a two-level model




- We assume that the FCP duration  $\tau_p$  is such that  $\omega_1 \ll (1/\tau_p) \ll \omega_2$
- In a first stage, the two components are treated separately
- UV transition only, with  $(1/ au_p) \ll \omega_2$

 $\implies$  Long-wave approximation

< ロ > < 同 > < 三 > < 三

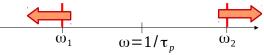
• A simple model: A two-component medium, each component is described by a two-level model



- We assume that the FCP duration  $\tau_p$  is such that  $\omega_1 \ll (1/\tau_p) \ll \omega_2$
- In a first stage, the two components are treated separately
- UV transition only, with  $(1/ au_p)\ll\omega_2$ 
  - $\implies$  Long-wave approximation

(日)

• A simple model: A two-component medium, each component is described by a two-level model



- We assume that the FCP duration  $\tau_p$  is such that  $\omega_1 \ll (1/\tau_p) \ll \omega_2$
- In a first stage, the two components are treated separately
- UV transition only, with  $(1/ au_p) \ll \omega_2$

- In a first stage, the two components are treated separately
- UV transition only, with  $(1/ au_{
  m p})\ll\omega_2$

$$\omega = 1/\tau_p$$
  $\omega_2$   
Long-wave approximation

 $\begin{array}{l} \Longrightarrow \text{ Long-wave approximation} \\ \text{modified Korteweg-de Vries (mKdV) equation} \\ \frac{\partial E}{\partial \zeta} = \left. \frac{1}{6} \frac{d^3 k}{d\omega^3} \right|_{\omega=0} \frac{\partial^3 E}{\partial \tau^3} - \left. \frac{6\pi}{nc} \chi^{(3)} \left( \omega; \omega, \omega, -\omega \right) \right|_{\omega=0} \frac{\partial E^3}{\partial \tau} \end{array}$ 



angers Des science

くロ とくぼ とくほ とくほ とうほう

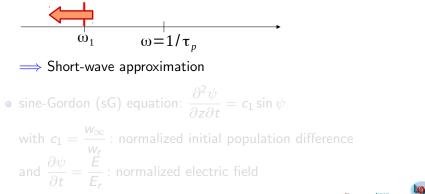
- In a first stage, the two components are treated separately
- IR transition only, with  $\omega_1 \ll (1/\tau_p)$  $\implies$  Short-wave approximation

• sine-Gordon (sG) equation: 
$$\frac{\partial^2 \psi}{\partial z \partial t} = c_1 \sin \psi$$

with  $c_1 = \frac{W_{\infty}}{w_r}$ : normalized initial population difference and  $\frac{\partial \psi}{\partial t} = \frac{E}{E_r}$ : normalized electric field



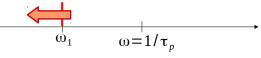
- In a first stage, the two components are treated separately
- IR transition only, with  $\omega_1 \ll (1/ au_{
  m p})$



< ロ > < 同 > < 回 > < 回 >

=

- In a first stage, the two components are treated separately
- IR transition only, with  $\omega_1 \ll (1/ au_{
  m p})$



$$\implies$$
 Short-wave approximation

• sine-Gordon (sG) equation:  $\frac{\partial^2 \psi}{\partial z \partial t} = c_1 \sin \psi$ 

with 
$$c_1 = \frac{w_{\infty}}{w_r}$$
: normalized initial population difference  
and  $\frac{\partial \psi}{\partial t} = \frac{E}{E_r}$ : normalized electric field

< ロ > < 同 > < 三 > < 三 >

• Then the two approximations are brought together to yield a general model:

The mKdV-sG equation

$$\frac{\partial^2 \psi}{\partial z \partial t} + c_1 \sin \psi + c_2 \frac{\partial}{\partial t} \left( \frac{\partial \psi}{\partial t} \right)^3 + c_3 \frac{\partial^4 \psi}{\partial t^4} = 0$$
  
•  $\frac{\partial u}{\partial z} + c_1 \sin \int^t u + c_2 \frac{\partial u^3}{\partial t} + c_3 \frac{\partial^3 u}{\partial t^3} = 0$ 

with  $u = \frac{\partial \psi}{\partial t} = \frac{E}{E_r}$ : normalized electric field

• Integrable by inverse scattering transform in some cases:

• Then the two approximations are brought together to yield a general model:

The mKdV-sG equation

$$\frac{\partial^2 \psi}{\partial z \partial t} + c_1 \sin \psi + c_2 \frac{\partial}{\partial t} \left( \frac{\partial \psi}{\partial t} \right)^3 + c_3 \frac{\partial^4 \psi}{\partial t^4} = 0$$

Or

$$\frac{\partial u}{\partial z} + c_1 \sin \int^t u + c_2 \frac{\partial u^3}{\partial t} + c_3 \frac{\partial^3 u}{\partial t^3} = 0$$

with  $u = \frac{\partial \psi}{\partial t} = \frac{E}{E_r}$ : normalized electric field

• Integrable by inverse scattering transform in some cases:

angers Des scie

・ 同 ト ・ ヨ ト ・ ヨ ト

,

• Then the two approximations are brought together to yield a general model:

The mKdV-sG equation

• 
$$\frac{\partial u}{\partial z} + c_1 \sin \int^t u + c_2 \frac{\partial u^3}{\partial t} + c_3 \frac{\partial^3 u}{\partial t^3} = 0$$
  
with  $u = \frac{\partial \psi}{\partial t} = \frac{E}{E_r}$ : normalized electric field

• Integrable by inverse scattering transform in some cases:

• Then the two approximations are brought together to yield a general model:

The mKdV-sG equation

• 
$$\frac{\partial u}{\partial z}$$
 +  $c_2 \frac{\partial u^3}{\partial t}$  +  $c_3 \frac{\partial^3 u}{\partial t^3} = 0$   
with  $u = \frac{\partial \psi}{\partial t} = \frac{E}{E_r}$ : normalized electric field  
• Integrable by inverse scattering transform in some cases:  
mKdV,

• Then the two approximations are brought together to yield a general model:

The mKdV-sG equation

• 
$$\frac{\partial u}{\partial z} + c_1 \sin \int^t u = 0$$
  
with  $u = \frac{\partial \psi}{\partial t} = \frac{E}{E_r}$ : normalized electric field  
• Integrable by inverse scattering transform in some cases:  
mKdV, sG,

angers Des science

< ロ > < 同 > < 三 > < 三 >

• Then the two approximations are brought together to yield a general model:

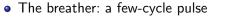
The mKdV-sG equation

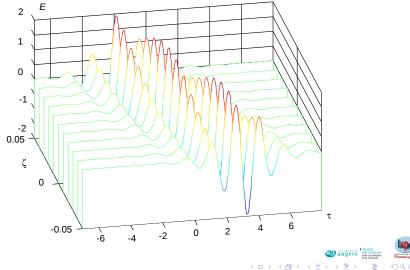
• 
$$\frac{\partial u}{\partial z} + c_1 \sin \int^t u + c_2 \frac{\partial u^3}{\partial t} + 2c_2 \frac{\partial^3 u}{\partial t^3} = 0$$
  
with  $u = \frac{\partial \psi}{\partial t} = \frac{E}{E_r}$ : normalized electric field  
• Integrable by inverse scattering transform in some mKdV, sG, and  $c_3 = 2c_2$ .

cases:

< ロ > < 同 > < 三 > < 三 >

angers Des science





Stokes side Self-phase modulation High harmonics generation

#### The mKdV-sG equation

#### 2 Supercontinuum generation

- Stokes side
- Self-phase modulation
- High harmonics generation

#### 3 FCP solitons

- The sG model
- The mKdV model

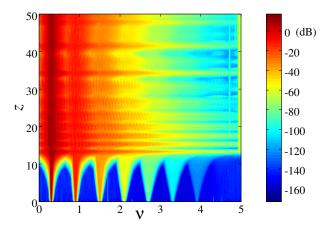


Stokes side Self-phase modulation High harmonics generation

### Evidence for supercontinuum generation

- The mKdV equation: <sup>∂</sup>u/<sub>∂z</sub> + c<sub>2</sub> <sup>∂</sup>u<sup>3</sup>/<sub>∂t</sub> + c<sub>3</sub> <sup>∂<sup>3</sup>u</sup>/<sub>∂t<sup>3</sup></sub> = 0
  Input is a Gaussian pulse: u(0,t) = A sin(ωt)e<sup>-t<sup>2</sup>/τ<sup>2</sup></sup>.
  Normalized (dimensionless), c<sub>2</sub> = c<sub>3</sub> = 1
  Optical period <sup>2π</sup>/<sub>ω</sub> and pulse duration τ: same as a 100 fs long pulse, λ = 1μm.
- Numerical resolution......





mKdV, input with FWHM = 100,  $\nu = 0.3$ , A = 0.7.

• A very broad spectrum is reached quickly.

angers Des science

< ∃ →

▲ 御 ▶ ▲ 重

Stokes side Self-phase modulation High harmonics generation

#### The mKdV-sG equation

#### 2 Supercontinuum generation

- Stokes side
- Self-phase modulation
- High harmonics generation

#### 3 FCP solitons

- The sG model
- The mKdV model

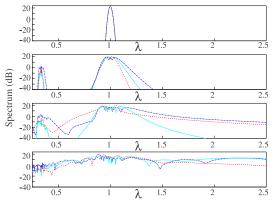


- Question: generation of frequencies lower than  $\omega$ ?
- We solve numerically the mKdV, sG and mKdV-sG models starting with a 100 fs pulse,  $\lambda = 1 \mu m$ 
  - $\longrightarrow$  Compare the evolution of the spectrum



The mKdV-sG equation Stokes side Supercontinuum generation FCP solitons High harmonics generation

#### • Comparison between mKdV, sG, and mKdV-sG models



For z = 0, 6, 12, and 16.

- sG extends first towards Stokes side, mKdV extends first towards anti-Stokes.
- mKdV-sG model lies in between.

H. Leblond, Ph. Grelu, D. Mihalache

40 angers

Stokes side Self-phase modulation High harmonics generation

#### Recall that

 $\mathsf{mKdV}$  accounts for UV transitions, and sG for IR transitions.

- Usual Raman broadening yields extension of the spectrum towards low frequencies at the beginning of the process and is due to IR transitions.
- Although Raman effect itself is not taken into account by sG model, the corresponding spectral broadening is.



Stokes side Self-phase modulation High harmonics generation

#### Recall that

mKdV accounts for UV transitions, and sG for IR transitions.

- Usual Raman broadening yields extension of the spectrum towards low frequencies at the beginning of the process and is due to IR transitions.
- Although Raman effect itself is not taken into account by sG model, the corresponding spectral broadening is.



Stokes side Self-phase modulation High harmonics generation

#### Recall that

mKdV accounts for UV transitions, and sG for IR transitions.

- Usual Raman broadening yields extension of the spectrum towards low frequencies at the beginning of the process and is due to IR transitions.
- Although Raman effect itself is not taken into account by sG model, the corresponding spectral broadening is.



Stokes side Self-phase modulation High harmonics generation

#### The mKdV-sG equation

- 2 Supercontinuum generation
  - Stokes side
  - Self-phase modulation
  - High harmonics generation
- 3 FCP solitons
  - The sG model
  - The mKdV model



The mKdV-sG equation Supercontinuum generation FCP solitons High harmonics generation

#### A quasi monochromatic wave

$$u = U(z,t)e^{i(kz-\omega t)} + cc + u_1(z,t),$$
 (1)

#### U: fundamental wave amplitude; $u_1$ : small correction.

• Neglect dispersion, and disregard third harmonic generation:

$$U = \frac{A}{2} \exp\left[i\left(\frac{c_1}{2\omega^3} + 3\omega c_2\right)\frac{A^2}{4}z\right].$$
 (2)

• Self phase modulation.

 $\longrightarrow$  broadening of the spectrum with typical oscillations of the spectral density.

1 angers

< ロ > < 同 > < 回 > < 回 >

The mKdV-sG equation Supercontinuum generation FCP solitons High harmonics generation

#### • A quasi monochromatic wave

$$u = U(z,t)e^{i(kz-\omega t)} + cc + u_1(z,t),$$
 (1)

U: fundamental wave amplitude;  $u_1$ : small correction.

• Neglect dispersion, and disregard third harmonic generation:

$$U = \frac{A}{2} \exp\left[i\left(\frac{c_1}{2\omega^3} + 3\omega c_2\right)\frac{A^2}{4}z\right].$$
 (2)

< ロ > < 同 > < 三 > < 三 >

• Self phase modulation.

 $\longrightarrow$  broadening of the spectrum with typical oscillations of the spectral density.

The mKdV-sG equation Supercontinuum generation FCP solitons High harmonics generation

#### • A quasi monochromatic wave

$$u = U(z,t)e^{i(kz-\omega t)} + cc + u_1(z,t),$$
 (1)

U: fundamental wave amplitude;  $u_1$ : small correction.

• Neglect dispersion, and disregard third harmonic generation:

$$U = \frac{A}{2} \exp\left[i\left(\frac{c_1}{2\omega^3} + 3\omega c_2\right)\frac{A^2}{4}z\right].$$
 (2)

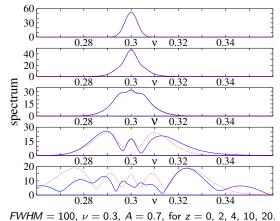
A (1) > A (2) > A

• Self phase modulation.

 $\longrightarrow\,$  broadening of the spectrum with typical oscillations of the spectral density.

The mKdV-sG equation Supercontinuum generation FCP solitons High harmonics generation

• Numerical mKdV vs analytical self-phase modulation, Eq. (2)

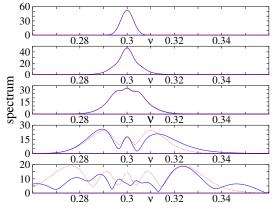


 Then actual broadening becomes asymmetric, while analytic formula remains symmetric.
 The very beginning of the broadening process

H. Leblond, Ph. Grelu, D. Mihalache Non-SVEA models for supercontinuum generation

The mKdV-sG equation Supercontinuum generation FCP solitons High harmonics generation

• Numerical mKdV vs analytical self-phase modulation, Eq. (2)



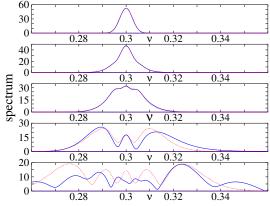
*FWHM* = 100,  $\nu$  = 0.3, *A* = 0.7, for *z* = 0, 2, 4, 10, 20.

- Analytic envelope approximation OK until  $z \simeq 4$ ,
- Then actual broadening becomes asymmetric, while analytic formula remains symmetric.



H. Leblond, Ph. Grelu, D. Mihalache Non-SVEA models for supercontinuum generation

• Numerical mKdV vs analytical self-phase modulation, Eq. (2)

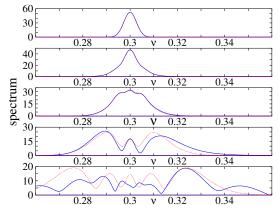


*FWHM* = 100,  $\nu$  = 0.3, *A* = 0.7, for *z* = 0, 2, 4, 10, 20.

- Analytic envelope approximation OK until  $z\simeq$  4,
- Then actual broadening becomes asymmetric, while analytic formula remains symmetric.



• Numerical mKdV vs analytical self-phase modulation, Eq. (2)



- Then actual broadening becomes asymmetric, while analytic formula remains symmetric.
- The very beginning of the broadening process
   is due to self phase modulation.



H. Leblond, Ph. Grelu, D. Mihalache

Non-SVEA models for supercontinuum generation

Stokes side Self-phase modulation High harmonics generation

#### 1 The mKdV-sG equation

#### 2 Supercontinuum generation

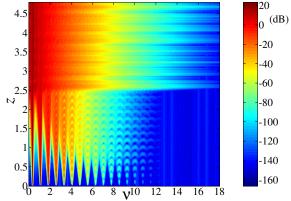
- Stokes side
- Self-phase modulation
- High harmonics generation

#### 3 FCP solitons

- The sG model
- The mKdV model



- The mKdV-sG equation Stokes side Supercontinuum generation FCP solitons High harmonics generation
- A lot of high harmonics are created and involved in the process
- The SVEA does not account for high harmonic generation



• Up to 15 harmonics can be seen FWHM = 80,  $\nu = 0.375$ , and A = 5, sG model.



Stokes side Self-phase modulation High harmonics generation

# Spectral width of harmonics

- Assume a Gaussian profile  $u = Ae^{\frac{-t^2}{\tau^2}}e^{-i\omega_0 t}$ .
- Its Fourier transform is  $\hat{u} = \frac{2\sqrt{\pi}}{A\tau}e^{\frac{-(\omega-\omega_0)^2\tau^2}{4}}.$
- The *n*th harmonic is then  $u^n = Ae^{\frac{-nt^2}{\tau^2}}e^{-in\omega_0 t}$ ,

and its width is 
$$\frac{\tau}{\sqrt{n}}$$
.

- Consequently its Fourier transform is  $\widehat{(u^n)} = \frac{2\sqrt{n\pi}}{A\tau} e^{\frac{-(\omega - n\omega_0)^2\tau^2}{4n}}.$
- Hence the spectral width of the *n*th harmonic is  $\frac{2\sqrt{n}}{-}$ ;

it increases as 
$$\sqrt{n}$$
.

42 angers

< ロ > < 同 > < 三 > < 三 >

Stokes side Self-phase modulation High harmonics generation

# Spectral width of harmonics

- Assume a Gaussian profile  $u = Ae^{\frac{-t^2}{\tau^2}}e^{-i\omega_0 t}$ .
- Its Fourier transform is  $\hat{u} = \frac{2\sqrt{\pi}}{A\tau}e^{\frac{-(\omega-\omega_0)^2\tau^2}{4}}.$

• The *n*th harmonic is then  $u^n = Ae^{\frac{-nt^2}{\tau^2}}e^{-in\omega_0 t}$ ,

and its width is 
$$\frac{\tau}{\sqrt{n}}$$

• Consequently its Fourier transform is  $\widehat{(u^n)} = \frac{2\sqrt{n\pi}}{A\tau} e^{\frac{-(\omega - n\omega_0)^2\tau^2}{4n}}.$ 

• Hence the spectral width of the *n*th harmonic is  $\frac{2\sqrt{n}}{-}$ ;

it increases as 
$$\sqrt{n}$$
.

42 angers

< ロ > < 同 > < 三 > < 三 >

Stokes side Self-phase modulation High harmonics generation

# Spectral width of harmonics

- Assume a Gaussian profile  $u = Ae^{\frac{-t^2}{\tau^2}}e^{-i\omega_0 t}$ .
- Its Fourier transform is  $\hat{u} = \frac{2\sqrt{\pi}}{A\tau}e^{\frac{-(\omega-\omega_0)^2\tau^2}{4}}.$
- The *n*th harmonic is then  $u^n = A e^{\frac{-nt^2}{\tau^2}} e^{-in\omega_0 t}$ ,

and its width is  $\frac{\tau}{\sqrt{n}}$ .

• Consequently its Fourier transform is  $\widehat{(u^n)} = \frac{2\sqrt{n\pi}}{A\tau} e^{\frac{-(\omega - n\omega_0)^2\tau^2}{4n}}.$ 

• Hence the spectral width of the *n*th harmonic is  $\frac{2\sqrt{n}}{-}$ ;

it increases as  $\sqrt{n}$ .

(日)

Stokes side Self-phase modulation High harmonics generation

# Spectral width of harmonics

- Assume a Gaussian profile  $u = Ae^{\frac{-t^2}{\tau^2}}e^{-i\omega_0 t}$ .
- Its Fourier transform is  $\hat{u} = \frac{2\sqrt{\pi}}{A\tau}e^{\frac{-(\omega-\omega_0)^2\tau^2}{4}}.$
- The *n*th harmonic is then  $u^n = Ae^{\frac{-nt^2}{\tau^2}}e^{-in\omega_0 t}$ ,

and its width is 
$$\frac{\tau}{\sqrt{n}}$$
.

• Consequently its Fourier transform is  $\widehat{(u^n)} = \frac{2\sqrt{n\pi}}{A\tau} e^{\frac{-(\omega - n\omega_0)^2 \tau^2}{4n}}.$ 

• Hence the spectral width of the *n*th harmonic is  $\frac{2\sqrt{n}}{2}$ ;

it increases as  $\sqrt{n}$ 

(日)

Stokes side Self-phase modulation High harmonics generation

# Spectral width of harmonics

- Assume a Gaussian profile  $u = Ae^{\frac{-t^2}{\tau^2}}e^{-i\omega_0 t}$ .
- Its Fourier transform is  $\hat{u} = \frac{2\sqrt{\pi}}{A\tau}e^{\frac{-(\omega-\omega_0)^2\tau^2}{4}}.$
- The *n*th harmonic is then  $u^n = Ae^{\frac{-nt^2}{\tau^2}}e^{-in\omega_0 t}$ ,

and its width is 
$$\frac{\tau}{\sqrt{n}}$$
.

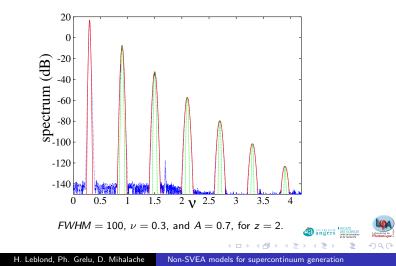
- Consequently its Fourier transform is  $\widehat{(u^n)} = \frac{2\sqrt{n\pi}}{A\tau} e^{\frac{-(\omega - n\omega_0)^2\tau^2}{4n}}.$
- Hence the spectral width of the *n*th harmonic is  $\frac{2\sqrt{n}}{\tau}$ ;

it increases as 
$$\sqrt{n}$$
.

angers Des scienc

< ロ > < 同 > < 三 > < 三 >

# Spectral widths of the harmonics. mKdV compared to Gaussian with width increasing as √n



- Spectral broadening due to parametric interaction between the sidebands of the harmonics and the ones of the fundamental.
- $\omega_0$ : fundamental frequency. Assume a sideband  $\omega_0 + \delta \omega$ ,
- the third harmonics contains the sideband  $3(\omega_0 + \delta \omega)$ .
- It may interact with the fundamental  $\pm \omega_0$ :

$$\longrightarrow 3(\omega_0 + \delta\omega) - \omega_0 - \omega_0 = \omega_0 + 3\delta\omega$$

 Hence ω<sub>0</sub> + δω creates ω<sub>0</sub> + 3δω: spectrum broadens



- Spectral broadening due to parametric interaction between the sidebands of the harmonics and the ones of the fundamental.
- $\omega_0$ : fundamental frequency. Assume a sideband  $\omega_0 + \delta \omega$ ,
- the third harmonics contains the sideband  $3(\omega_0 + \delta\omega)$ .
- It may interact with the fundamental  $\pm \omega_0$ :

$$\longrightarrow 3(\omega_0 + \delta\omega) - \omega_0 - \omega_0 = \omega_0 + 3\delta\omega$$

 Hence ω<sub>0</sub> + δω creates ω<sub>0</sub> + 3δω: spectrum broadens



The mKdV-sG equation Supercontinuum generation FCP solitons Stokes side Self-phase modulation High harmonics generation

- Spectral broadening due to parametric interaction between the sidebands of the harmonics and the ones of the fundamental.
- $\omega_0$ : fundamental frequency. Assume a sideband  $\omega_0 + \delta \omega$ ,
- the third harmonics contains the sideband  $3(\omega_0 + \delta \omega)$ .
- It may interact with the fundamental  $\pm \omega_0$ :
  - $\longrightarrow 3(\omega_0 + \delta\omega) \omega_0 \omega_0 = \omega_0 + 3\delta\omega$
- Hence ω<sub>0</sub> + δω creates ω<sub>0</sub> + 3δω: spectrum broadens



The mKdV-sG equation Supercontinuum generation FCP solitons Self-phase modulation High harmonics generation

- Spectral broadening due to parametric interaction between the sidebands of the harmonics and the ones of the fundamental.
- $\omega_0$ : fundamental frequency. Assume a sideband  $\omega_0 + \delta \omega$ ,
- the third harmonics contains the sideband  $3(\omega_0 + \delta\omega)$ .
- It may interact with the fundamental  $\pm \omega_0$ :

$$\longrightarrow 3(\omega_0 + \delta\omega) - \omega_0 - \omega_0 = \omega_0 + 3\delta\omega$$

• Hence  $\omega_0 + \delta \omega$  creates  $\omega_0 + 3\delta \omega$ : spectrum broadens



The mKdV-sG equation Supercontinuum generation FCP solitons Self-phase modulation High harmonics generation

- Spectral broadening due to parametric interaction between the sidebands of the harmonics and the ones of the fundamental.
- $\omega_0$ : fundamental frequency. Assume a sideband  $\omega_0 + \delta \omega$ ,
- the third harmonics contains the sideband  $3(\omega_0 + \delta \omega)$ .
- It may interact with the fundamental  $\pm \omega_0$ :

$$\rightarrow$$
 3 ( $\omega_0 + \delta \omega$ ) -  $\omega_0 - \omega_0 = \omega_0 + 3\delta \omega$ 

 Hence ω<sub>0</sub> + δω creates ω<sub>0</sub> + 3δω: spectrum broadens



### The mKdV-sG equation

- 2 Supercontinuum generation
  - Stokes side
  - Self-phase modulation
  - High harmonics generation

#### 3 FCP solitons

- The sG model
- The mKdV model



#### The mKdV-sG equation

- 2 Supercontinuum generation
  - Stokes side
  - Self-phase modulation
  - High harmonics generation





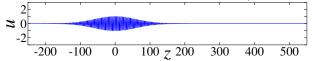
The sG model The mKdV model

• The sG equation,

$$\frac{\partial u}{\partial z} + c_1 \sin \int^{\tau} u d\tau' = 0$$

 $c_1 = 50$ , A = 1 ( a change in  $c_1$  results only in a change of the unit along the z-axis).

- Input is a Gaussian pulse:  $u(0,t) = A\sin(\omega t)e^{-t^2/\tau^2}.$
- A few FCP solitons form and tend to separate



1 angers

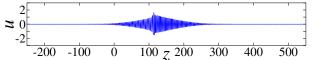
The sG model The mKdV model

• The sG equation,

$$\frac{\partial u}{\partial z} + c_1 \sin \int^{\tau} u d\tau' = 0$$

 $c_1 = 50$ , A = 1 ( a change in  $c_1$  results only in a change of the unit along the z-axis).

- Input is a Gaussian pulse:  $u(0,t) = A\sin(\omega t)e^{-t^2/\tau^2}.$
- A few FCP solitons form and tend to separate



19 angers

-

< A >

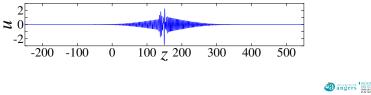
The sG model The mKdV model

• The sG equation,

$$\frac{\partial u}{\partial z} + c_1 \sin \int^{\tau} u d\tau' = 0$$

 $c_1 = 50$ , A = 1 ( a change in  $c_1$  results only in a change of the unit along the z-axis).

- Input is a Gaussian pulse:  $u(0,t) = A\sin(\omega t)e^{-t^2/\tau^2}.$
- A few FCP solitons form and tend to separate



▲ 御 ▶ ▲ 王

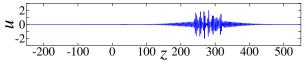
The sG model The mKdV model

• The sG equation,

$$\frac{\partial u}{\partial z} + c_1 \sin \int^\tau u d\tau' = 0$$

 $c_1 = 50$ , A = 1 ( a change in  $c_1$  results only in a change of the unit along the z-axis).

- Input is a Gaussian pulse:  $u(0,t) = A\sin(\omega t)e^{-t^2/\tau^2}.$
- A few FCP solitons form and tend to separate

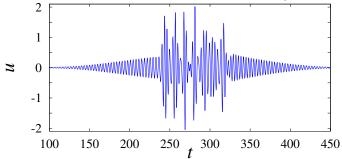


19 angers

< A >

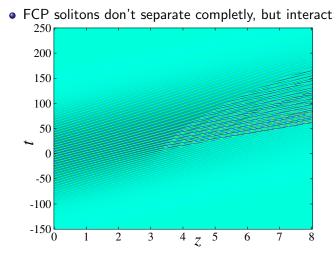


- FCP solitons don't separate completly, but interact
- A = 1 a few FCP solitons form and tend to separate





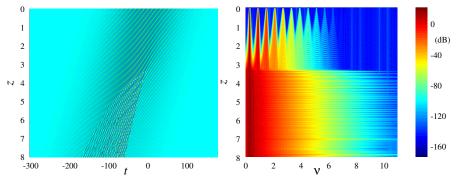
The sG model The mKdV model



Initial pulse with FWHM = 100,  $\nu = 0.3$ , and A = 2.5



FCP solitons form, don't separate, but interact → ultrabroad supercontinuum



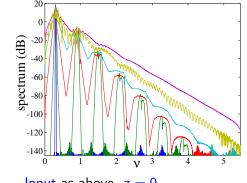
Initial pulse with *FWHM* = 100,  $\nu$  = 0.3, and *A* = 2.5, according to the sG model.

angers besscience

▲ □ ▶ ▲ □ ▶ ▲ □ ▶

The sG model The mKdV mode

# Evolution of the spectrum according to sG



- Input as above, z = 0
- Harmonic generation, z = 4
- Broadening of harmonics, z = 8
- Arising of the first soliton, z = 9.2
- The second soliton is just formed, z = 11.16
- Final ultrabroad spectrum, z = 20

H. Leblond, Ph. Grelu, D. Mihalache

Non-SVEA models for supercontinuum generation



## 1 The mKdV-sG equation

- 2 Supercontinuum generation
  - Stokes side
  - Self-phase modulation
  - High harmonics generation

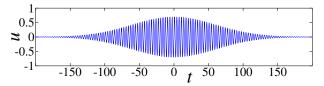
## 3 FCP solitons

- The sG model
- The mKdV model





• At high amplitude level (  $A \sim 2$ ) an initial 100 fs pulse splits into a set of FCP solitons, which are mKdV breathers

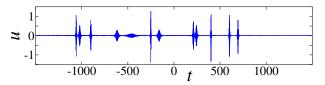


- The FCPs form in a first stage until z ~ 12 then slowly go away one from the other.
- A huge spectral broadening occurs when they form.





• At high amplitude level (  $A \sim 2$ ) an initial 100 fs pulse splits into a set of FCP solitons, which are mKdV breathers



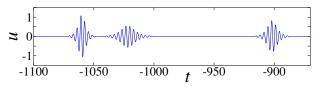
- The FCPs form in a first stage until  $z \simeq 12$  then slowly go away one from the other.
- A huge spectral broadening occurs when they form.

**Dangers** 

▲ □ ▶ ▲ □ ▶ ▲



 At high amplitude level ( A ~ 2) an initial 100 fs pulse splits into a set of FCP solitons, which are mKdV breathers




- The FCPs form in a first stage until  $z \simeq 12$  then slowly go away one from the other.
- A huge spectral broadening occurs when they form.

4 3 b

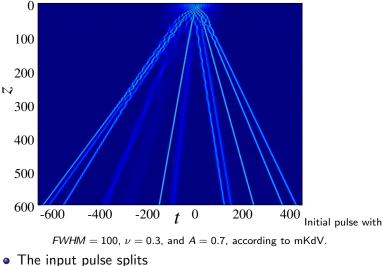


 At high amplitude level ( A ~ 2) an initial 100 fs pulse splits into a set of FCP solitons, which are mKdV breathers



- The FCPs form in a first stage until  $z \simeq 12$  then slowly go away one from the other.
- A huge spectral broadening occurs when they form.

The sG model The mKdV model



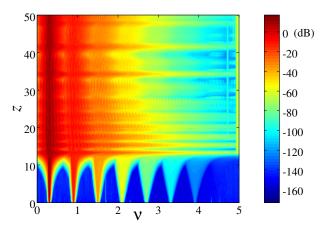
into a set of FCP solitons

H. Leblond, Ph. Grelu, D. Mihalache Non-SVEA models fo

 $< \Box \succ < \textcircled{alpha} \leftarrow \textcircled{b} \leftarrow \textcircled$ 

angers Des science

The sG model The mKdV model

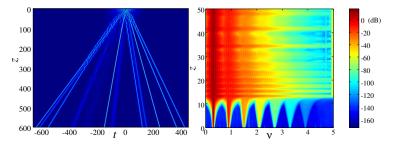


mKdV, input with FWHM = 100,  $\nu = 0.3$ , A = 0.7.

• A very broad spectrum is reached quickly.

angers Descence

The sG model The mKdV model

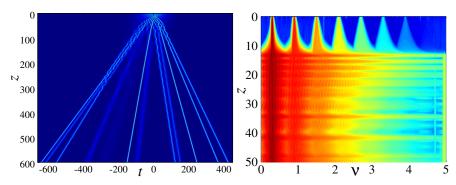


mKdV, input with FWHM = 100,  $\nu = 0.3$ , A = 0.7.

• Compare temporal profile and spectrum



The sG model The mKdV model



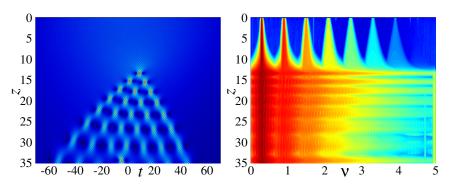
mKdV, input with FWHM = 100,  $\nu = 0.3$ , A = 0.7.

• Compare temporal profile and spectrum

H. Leblond, Ph. Grelu, D. Mihalache Non-SVEA models for supercontinuum generation

angers bank

The sG model The mKdV model



mKdV, input with FWHM = 100,  $\nu = 0.3$ , A = 0.7.

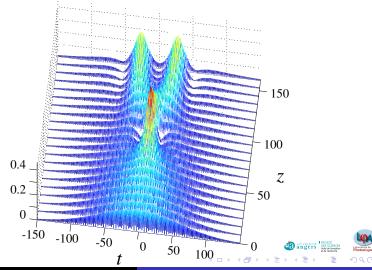
• The spectrum extends when the solitons separate

H. Leblond, Ph. Grelu, D. Mihalache Non-SVEA models for supercontinuum generation

angers bank

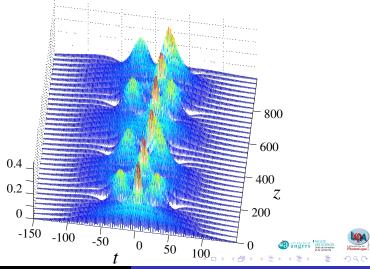
The sG model The mKdV model

 At a lower amplitude ( A ~ 0.1, 0.2), it may happen, that two solitons only form



H. Leblond, Ph. Grelu, D. Mihalache Non-SVEA models for supercontinuum generation

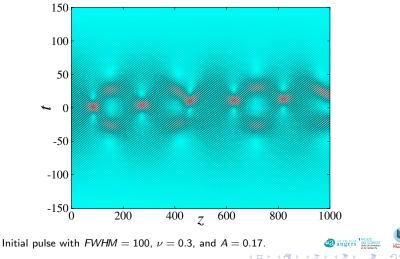
• At a lower amplitude (  $A \sim 0.1, 0.2$ ), they interact with each other



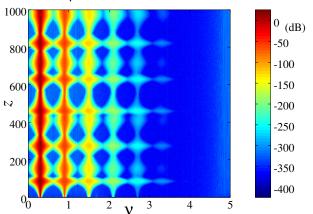
H. Leblond, Ph. Grelu, D. Mihalache

Non-SVEA models for supercontinuum generation

 At a lower amplitude ( A ~ 0.1, 0.2), and form a kind of superbreather



The sG model The mKdV model



#### • Then the spectral width oscillates

Initial pulse with FWHM = 100,  $\nu = 0.3$ , and A = 0.17.



# Conclusion

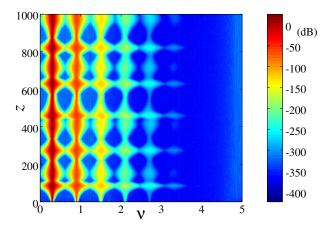
- Generic non-slowly varying envelope approximation models: modified Korteweg-de Vries, sine-Gordon, mKdV-sG
- Adequately describe the supercontinuum generation over several octaves
- sG accounts for the Raman broadening
- Modulation instability
- High harmonics generation
- FCP soliton generation and interaction leads to ultrabroad spectrum.



FCP solitons

The mKdV model

#### Thank you for your attention.



angers Des sciences э

→ < ∃→

▲ 御 ▶ ▲ 王

### 1 The mKdV-sG equation

#### 2 Supercontinuum generation

- Stokes side
- Self-phase modulation
- High harmonics generation

#### 3 FCP solitons

- The sG model
- The mKdV model

